

Workshop on predictability, dynamics and applications research using the TIGGE and S2S ensembles, 2-5 April 2019

The S2S4E project: Sub-seasonal to seasonal climate predictions for energy

Andrea Manrique-Suñén⁽¹⁾, Llorenç Lledó⁽¹⁾, Verónica Torralba⁽¹⁾, Hannah Bloomfield⁽²⁾, Paula González ⁽²⁾, Andrew Charlton-Pérez⁽²⁾, David Brayshaw ⁽²⁾, Nicola Cortesi⁽¹⁾, Jaume Ramón Gamón⁽¹⁾, Nube González-Reviriego⁽¹⁾, Martí Badal ⁽¹⁾, Pierre-Antoine Bretonnière⁽¹⁾, Lluis Palma⁽¹⁾, Ilaria Vigo⁽¹⁾, Isadora Christel⁽¹⁾, Albert Soret⁽¹⁾, Francisco J. Doblas-Reyes^(1,3)

(1) Barcelona Supercomputing Center (BSC), Barcelona, Spain(2) University of Reading, UK

(3) Institució Catalana de Recerca i Estudis Avançats (ICREA), Barcelona, Spain



























Outline

- > S2S4E: motivation and objectives
- Climate service
- User interviews
- Case studies
- Decision Support Tool (DST)
- Final remarks



S2S4E: motivation and objectives



Renewable energy and climate

- EU Renewable Energy Directive: EU is required to fulfil at least 20% of its total energy needs with renewables by 2020.
- Both energy supply and demand are strongly influenced by atmospheric conditions and their evolution over time in terms of climate variability and climate change.



Britain's turbines are producing 40% less energy as wind 'disappears' for six weeks across the UK causing record low electricity production

- Britain got 15 per cent of its power from wind last year twice as much as coal
- · Since the start of June, wind farms have been producing almost no electricity
- The 'wind drought' has seen July 2018 be 40% less productive than July 2017
- In the still weather, solar energy has increased by 10% to help cover the drop-off





S2S4E Objectives

S2S4E will offer an innovative service to improve RE variability management by developing new research methods exploring the frontiers of atmospheric conditions for future weeks and months.









The main output of S2S4E will be a user co-designed Decision Support Tool (DST) that for the first time integrates sub-seasonal to seasonal (S2S) climate predictions with RE production and electricity demand.

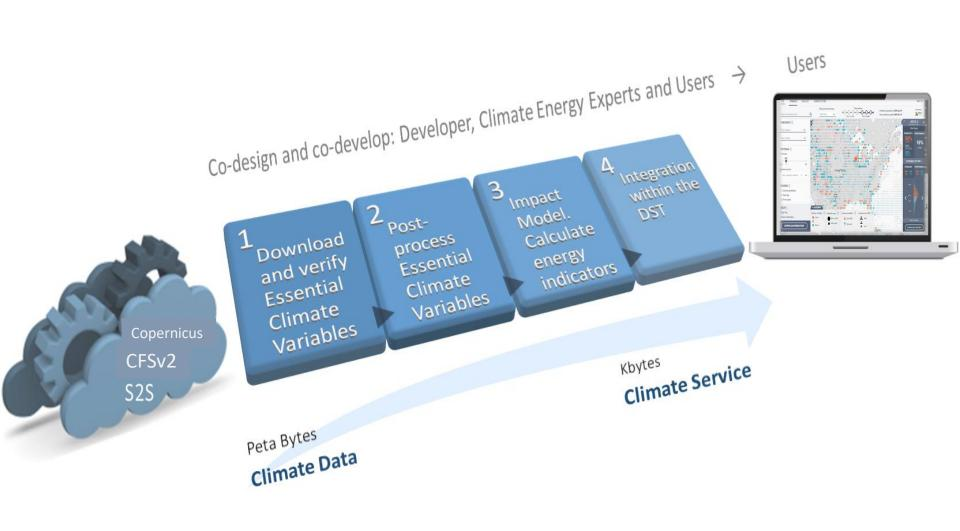




Climate service



From climate data to climate services





Co-development of the climate service

Involvement of users as project partners

- They should represent the sectorial expertise.
- User engagement in early stages of the service is crucial to understand the user chain, sectorial needs and co-develop the service.
- Their continuous feedback will contribute to the improvement of the service.











User interviews

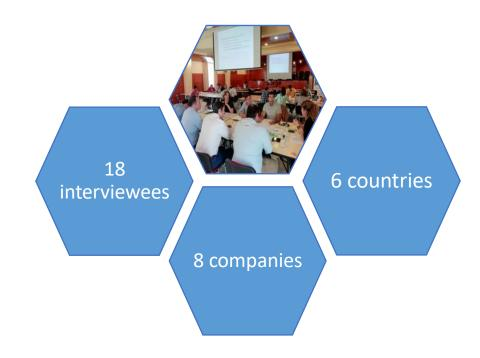


Interaction with users

Participatory approaches to understand user needs, expectations, decision making processes and other relevant factors in the user's decision making process.

User interviews

- Energy producers
- Energy providers
- Meteorologists
- Transmission system operators (TSO)
- Distribution system operators (DSO)
- Energy traders



Energy users are already advanced users of weather forecasts



User interviews: Current practice

Short range: Users in the energy sector already integrate weather forecasts (T, precip, wind), in their daily operational planning and decision making (e.g. energy production for the day ahead market, price models, etc.).

What about sub-seasonal to seasonal timescales?

We don't use it

We look at it, but would not base our decisions on it

S2S time scale: 50% of the interviewees stated that they already use S2S data in a 'qualitative' way (i.e. it is not fed into energy production/ price models but used as supportive information)



User interviews: Decision-making processes that can benefit from S2S forecasts

In what decision-making processes can S2S times scales be useful?

Maintenance planning (including predictive maintenance)

Buy / sell electricity

Predict the electricity demand

Water resource management

Management of the electricity transmission bill

Scheduling of maintenance of nuclear and hydro power plants.

- Maintenance scheduling for the various sectors
- Coherent estimation of demand and supply for distribution and transmission grids

Case studies: assessing the DST and the added value of S2S

January 2017
Cold spell over central Europe while low wind speeds



Analysis of the 2m temperature anomalies ...

p10-p90

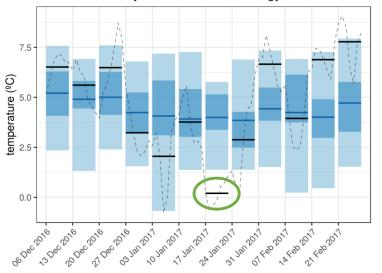
p33-p66

climatological mean observed daily mean

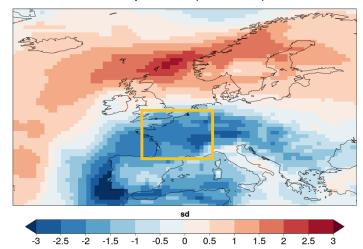
observed weekly mean

Observed weekly means and climatological values averaged over 5W–12E, 47–54N during Dec 2016 to Feb 2017 (ERA-Interim 1979-2018)

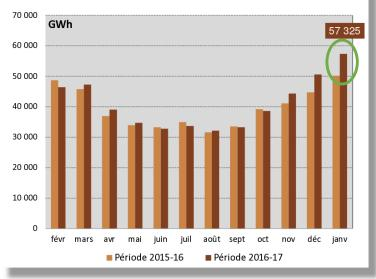




2m Temperature (17-23 Jan)



.. and its consequences in monthly electricity demand in France:



Source: https://www.rte-france.com

On 20/01/2017 demand reached a peak high of 94.2 GW (highest since Feb 2012)



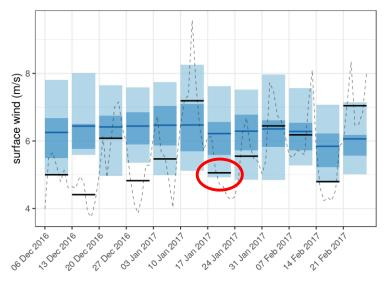
Analysis of the wind speed anomalies ...

p10-p90 p33-p66

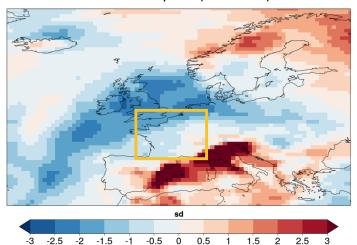
climatological mean

observed daily mean observed weekly mean

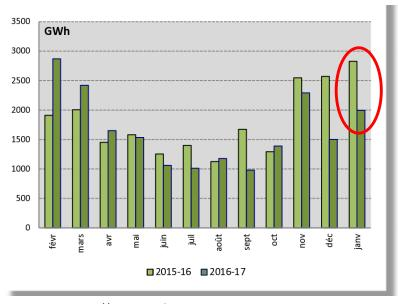
Observed weekly means and climatological values averaged over 5W–12E, 47–54N during Dec 2016 to Feb 2017 (ERA-Interim 1979-2018)



10m wind speed (17-23 Jan)



Monthly wind power generation in France:



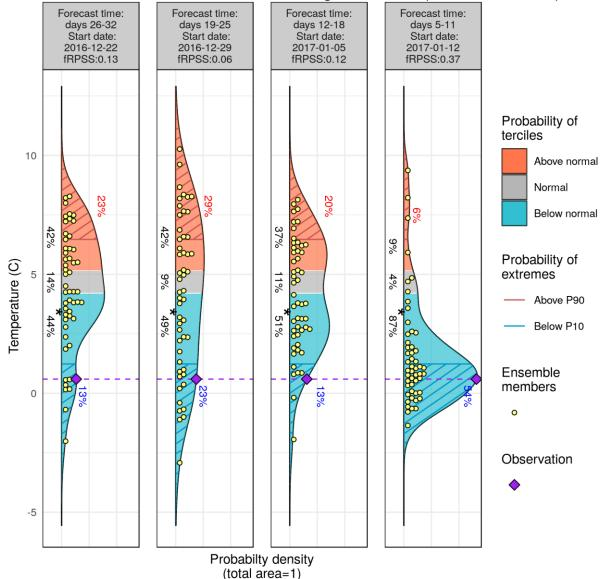
Source: https://www.rte-france.com

The high demand and low winds led to an increase in energy prices in France (highest since Feb 2012)



Forecasts: 2m temperature

Sub-seasonal forecasts for week starting 2017-01-17 (5W-12E,47N-54N)





System: ECMWF MPS Reanalysis: ERA-Interim

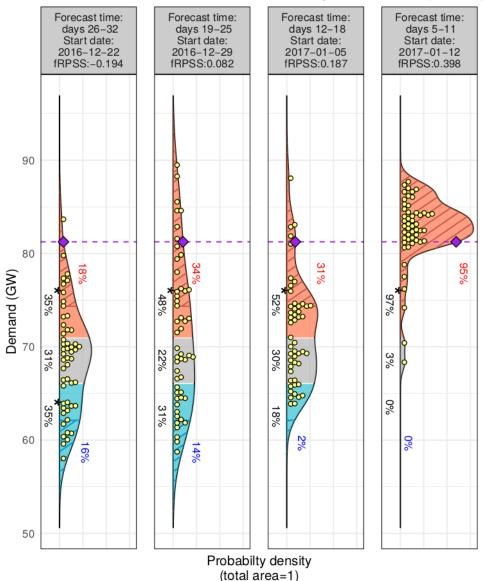
Bias adjustment: Variance inflation

Hindcast: 1997-2016 Area: 5W-12E, 47-54N

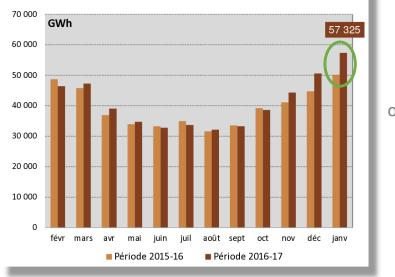


Forecasts: Energy demand in France

Sub-seasonal forecasts for week starting 2017–01–17 (France)



Monthly electricity demand in France:



Source: https://www.rte-france.com

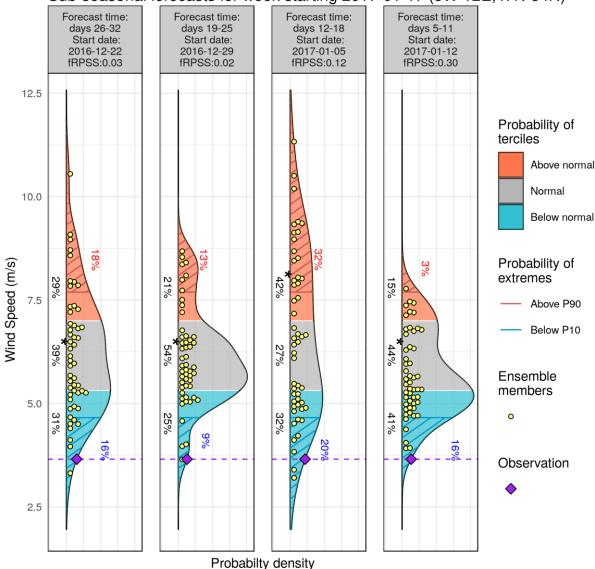
On 20/01/2017 demand reached a peak high of 94.2 GW (highest since Feb 2012)



on

Forecasts: 10m wind speed

Sub-seasonal forecasts for week starting 2017-01-17 (5W-12E,47N-54N)



(total area=1)



System: ECMWF MPS Reanalysis: ERA-Interim

Bias adjustment: Variance inflation

Hindcast: 1997-2016 Area: 5W-12E, 47-54N

Next steps: Economic analysis of the case studies



Decision Support Tool



DECISION SUPPORT TOOL



Check out the prototype! https://ahv718.axshare.com/prototype.html

To be launched on the 20th June in Brussels during the EU Sustainable Energy Week





Final remarks

- The energy sector already integrates short-range forecasts in daily operational decisions.
- There is interest in S2S climate predictions, since many operational decisions fall in this timescale.
- A climate service aims to convert 'climate data' into a tailored product that can provide added value to a user.
- Interdisciplinary groups are needed to co-develop a climate service.

Ongoing work

- Economic analysis of the case studies
- Operational implementation for DST
- Assessing predictability in atmospheric weather patterns



Thank you

Get in touch for more information!





Public reports of the project will be available for download on the S2S4E website: www.s2s4e.eu



Project coordinator: Albert Soret, Barcelona Supercomputing Center (BSC) **Contact us:** s2s4e@bsc.es



Follow us on Facebook and Twitter! @s2s4e



This project has received funding from the Horizon 2020 programme under grant agreement n°776787. The content of this presentation reflects only the author's view. The European Commission is not responsible for any use that may be made of the information it contains.