


Physics-dynamics coupling and task parallelism

Terry Davies Dynamics Research

3rd Workshop on Physics Dynamics Coupling PDC18, ECMWF July 2018

www.metoffice.gov.uk







Plan

- History
- Physics-dynamics time stepping
- All physics parallel?
- Physics forcing
- Physics-dynamics coupling



Met Office

- cost and giving the same accumulated rainfall.
- global NWP and climate modelling.
- Caya et al 1998. Consequences of using splitting method for implementing physical forcings in a semi-implicit semi-Lagrangian model.
- ECMWF Seminars: Recent developments in numerical methods for
- integrations. Aidan McDonald
- **Stepping Multiple Physical Parameterizations** Mark Dubal, Nigel Wood, Andrew Staniforth

History

1990 Split-explicit Hydrostatic UM. Advection + sequential physics, 3 adjustment steps. Option to reduce advection time step if polar night jet was too strong. This led to running with longer (3x) physics time step in regional model, halving the

• 2002 Non-hydrostatic UM operational. SISL numerics. Used for regional and

atmospheric modelling September 1998 The origin of noise in semi-Lagrangian

 2003 Analysis of Parallel versus Sequential Splittings for Time-Stepping Physical Parameterizations, 2005 Mixed Parallel–Sequential-Split Schemes for Time-



Met Office

- solver GCR(k).
- Parallel slow physics, sequential fast physics shown to be appropriate time step coupling for long (semi-implicit) time steps.
- Variable resolution option developed for 1.5km UK model (UKV).
- Regional models use rotated latitude-longitude grid and nesting suite used to run LAMs anywhere.
- 2014 ENDGame version to reduce off-centring and cost of the solver.
- iterative time-stepping.

Non-hydrostatic Unified Model

New dynamics. Latitude-longitude C-grid staggering. Hybrid-height terrainfollowing vertical coordinate Charney-Philips vertical staggering. 2TL Semi-Lagrangian advection, semi-implicit time stepping with off-centring. Eulerian forward-backward continuity equation to conserve mass for climate. 3d Helmholtz

V-at-the-poles, semi-Lagrangian treatment of continuity equation, cheaper solver,











Target schem

$$\frac{DX}{Dt} = Lin + Dt$$

where Slow physics are radiation, microphysics (cloud and precipitation) and sub-grid orography (gravity wave drag and low-level blocking) and where Fast physics are surface exchanges, boundary layer mixing (vertical mixing) and convection (showers). The target scheme is

$$\begin{aligned} \boldsymbol{X}^{n+1} &= [\boldsymbol{X} + (1-\alpha)\Delta t(\boldsymbol{L}+\boldsymbol{N})]_d^n + (1-\alpha_S)\Delta t\boldsymbol{S}_d^n + (1-\alpha_F)\Delta t\boldsymbol{F}_d^n \\ &+ \alpha\Delta t(\boldsymbol{L}+\boldsymbol{N})^{n+1} + \alpha_S\Delta t\boldsymbol{S}^{n+1} + \alpha_F\Delta t\boldsymbol{F}^{n+1} \end{aligned}$$

To reduce non-linear coupling and calculations, a suitable scheme may be written as

$$(\boldsymbol{X} - \alpha \Delta t \boldsymbol{L})^{n+1} = [\boldsymbol{X} + (1 - \alpha) \Delta t]$$

where N^* and F^{**} represent appropriate estimates for time-level n+1.

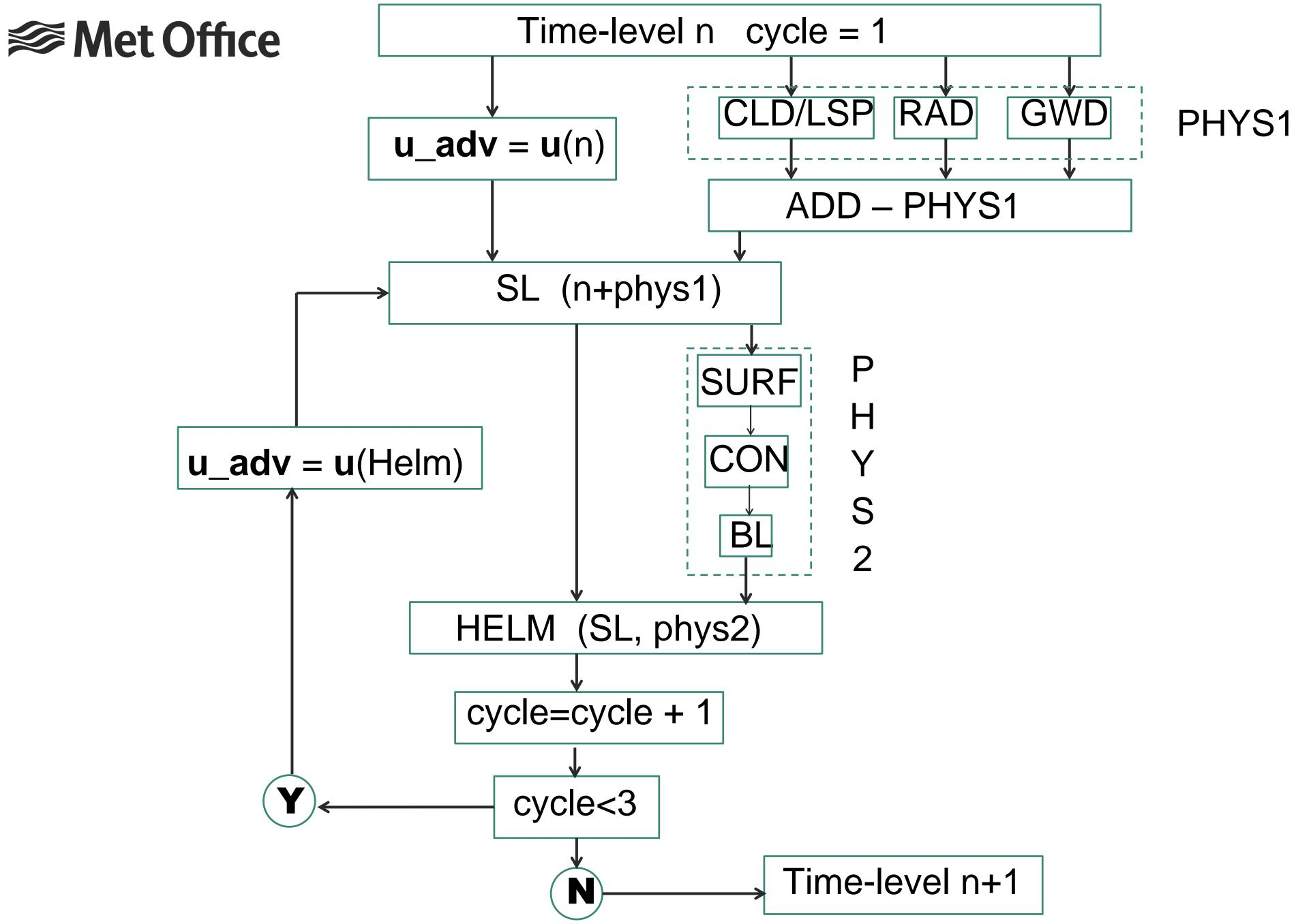
e and time stepping

Non + Slow + Fast

 $t(\boldsymbol{L}+\boldsymbol{N}) + \Delta t\boldsymbol{S}]_{d}^{n} + \alpha \Delta t\boldsymbol{N}^{*} + \Delta t\boldsymbol{F}^{**}$







www.metoffice.gov.uk





Physics time stepping

$(\mathbf{X} - \alpha \Delta t \mathbf{L})^{n+1} = [\mathbf{X} + (1 - \alpha) \Delta t (\mathbf{L} + \mathbf{N}) + \Delta t \mathbf{S}]_d^n + \alpha \Delta t \mathbf{N}^* + \Delta t \mathbf{F}^{**}]_d^n$

Slow physics each operate from time-level n input

the latest model state, i.e. mixing needs to be a sequential process.

If the time step is small enough, can Fast mixing processes also be run in parallel? Does

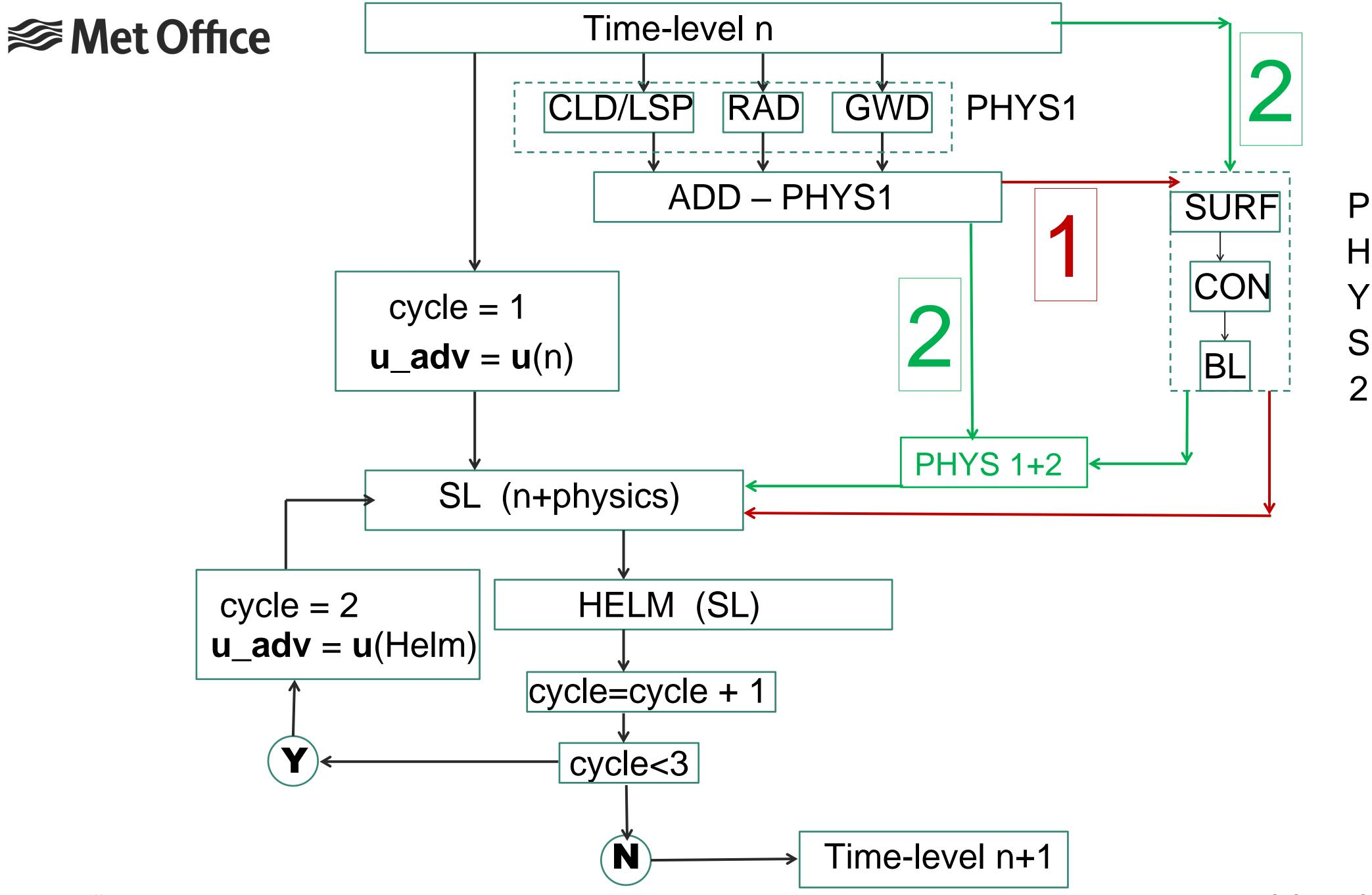
 $(\mathbf{X} - \alpha \Delta t \mathbf{L})^{n+1} = [\mathbf{X} + (1 - \alpha) \Delta t (\mathbf{L} + \mathbf{N}) + \Delta t \mathbf{S} + \Delta t \mathbf{F}]_d^n + \alpha \Delta t \mathbf{N}^*$

give similar results as equation (1)?

- input so in theory they could be computed simultaneously, i.e. in parallel.
- Fast mixing processes have smaller time-truncation error when they are computed using



(1)



www.metoffice.gov.uk



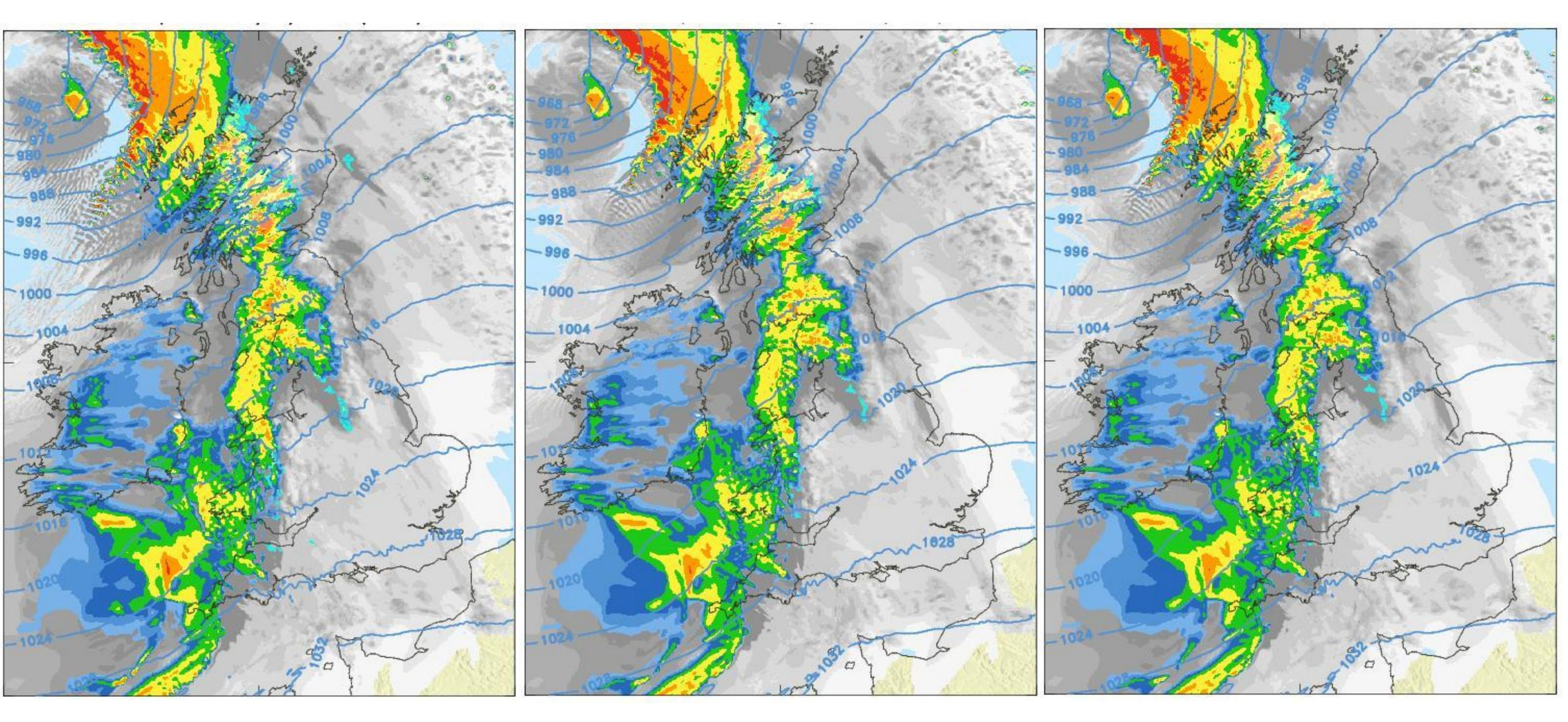


Parallel physics tests in UKV

- Parallel physics 1 > sequential physics2 •
- > cycle (sequential SL(time-level n + physics) sequential solver UKV looks the same and is 15% faster
- Parallel physics 1 > parallel physics2 > add physics
- > cycle (sequential SL(time-level n + physics) sequential solver UKV looks the same and is 15% faster



Met Office 22 hour UKV forecasts of PMSL, rainfall rate and cloud for 22UTC 8/1/2015







Parallel physics tests in UKV

Met Office

- Parallel physics1 -> sequential physics2 - cycle (Parallel SL(time-level n), add physics, sequential solver)
 - UKV fails after 40 (60 second) steps.
 - Parallel physics1, parallel physics2 - cycle (Parallel SL(time-level n), add physics, sequential solver)

Time stepping scheme is inconsistent. Time-level n quantities MUST be at departure points – target scheme is

$$\boldsymbol{X^{n+1}} = [\boldsymbol{X} + (1 - \alpha)\Delta t(\boldsymbol{L} + \boldsymbol{N})]$$

No interpolation of physics to departure points i.e. physics at arrival points.

- $V]_d^n + (1 \alpha_S) \Delta t S_d^n + (1 \alpha_F) \Delta t F_d^n$
- $+ \alpha \Delta t (\boldsymbol{L} + \boldsymbol{N})^{n+1} + \alpha_{S} \Delta t \boldsymbol{S}^{n+1} + \alpha_{F} \Delta t \boldsymbol{F}^{n+1}$





Parallel physics tests in Global N512

	Time step	steps	Max w	Run max	step		Time(hr)
Control	600	144	3.0	3.0	129		24
Parallel	600	33	34.7	34.7	33	fail	5.5
	300	40	37.5	37.5	40	fail	3.3
	150	89	52.6	52.6	89	fail	3.7
	120	192	47.6	47.6	192	fail	6.4
	90	480	10.5	31.0	423		12
	75	576	3.1	5.4	364		12
	60	720	2.8	7.0	382		12



Parametrization problems and The End **Met Office**

- 1. Partially-resolved processes No numerical convergence – grey zone.
- Need extra prognostics to provide memory to process and to advect information. 2. Large forcing at grid-scale – mainly due to strong latent heating. Dynamics can only represent linear variation or discontinuity/gradient near grid-scale. Unbalanced state, grid-scale noise. Large vertical velocities in non-hydrostatic models due to forcing (no hydrostatic balance – compare with vertical velocity diagnosed from integrated mass divergence in hydrostatic models).

Need to apply forcing at filter scale > grid scale.

3. Lower boundary condition/interaction with surface/drag.

- Horizontal mixing/diffusion needs to be targeted to avoid weakening gradients.



