The ECMWF Approach to Ensemble Prediction

Tim Palmer University of Oxford, ECMWF.

With particular thanks to

Jan Barkmeijer, Roberto Buizza, Philippe Chapelet, Dennis Hartmann, Renate Hagedorn, Martin Leutbecher, Jean-Francois Mahfouf, Martin Miller, Franco Molteni, Robert Mureau, Thomas Petroliagis, Kamal Puri, David Richardson, Glenn Shutts, Stefano Tibaldi, Joe Tribbia....

... and all of ECMWF RD and OD

With thanks to Met Office staff

Doug Mansfield, James Murphy



1985: The First Semi-Operational Real-Time Ensemble Forecast

Medium and extended range predictability and stability of the Pacific/North American mode

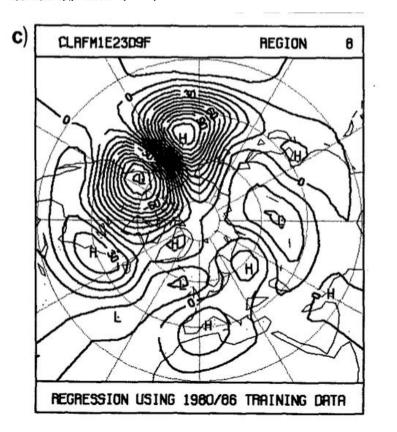
By T. N. PALMER

European Centre for Medium Range Weather Forecasts, Reading

(Received 14 April 1987; revised 22 October 1987)

SUMMARY

It is shown from an assessment of a small set of extended range forecasts from two centres, and from a much larger set of medium range forecasts from one centre, that variability in predictive skill is strongly related to fluctuations in the Pacific/North American (PNA) mode of low frequency variability. A hypothesis is put forward that this is associated with the dependence of large-scale instability of the forecast flow on the amplitude of the PNA mode. The hypothesis is tested in a barotropic model using as basic states, composite skilful and unskilful cases from the set of medium range forecasts and individual monthly mean fields. Results from the



Cf Miyakoda et al, 1982

Integrations with a Barotropic Vorticity Equation Model

VOL. 40, NO. 6 JOURNAL OF THE ATMOSPHERIC SCIENCES JUNE 1983

Barotropic Wave Propagation and Instability, and Atmospheric Teleconnection Patterns

A. J. SIMMONS

European Centre for Medium Range Weather Forecasts, Shinfield Park, Reading, UK

J. M. WALLACE

nent of Atmospheric Sciences. University of Washington, Seattle, 98195

G. W. BRANSTATOR

National Center for Atmospheric Research.¹ Boulder, CO 80307 (Manuscript received 22 October 1982, in final form 28 January 1983)

ABSTRACT

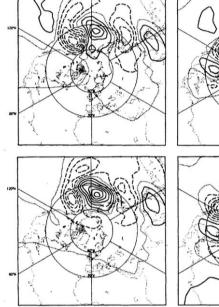
A pitch leverage model. Internated Area IAANI IA

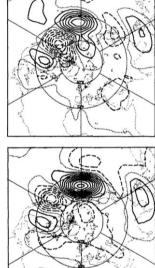
DAY 2











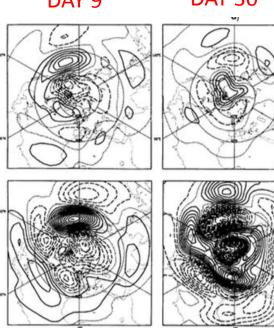
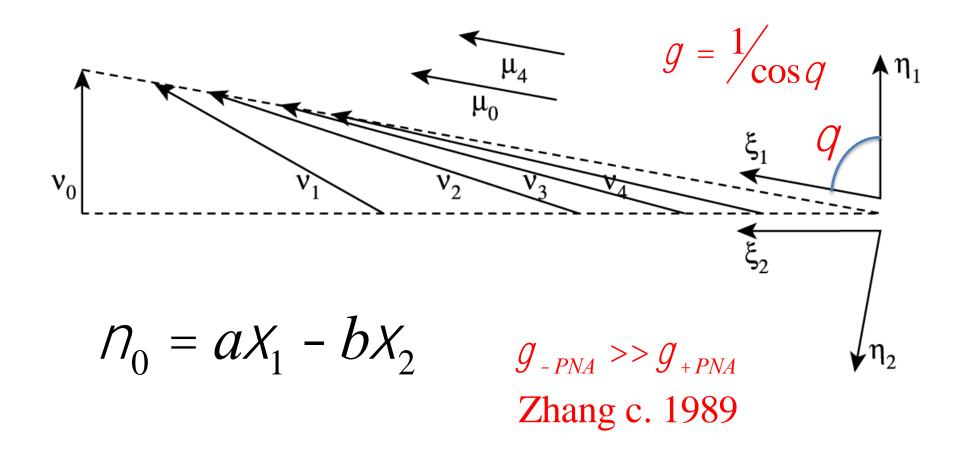


Figure 9. Perturbation streamfunction from integrations of a barotropic model with the two basic states shown in Fig. 8, and identical perturbations positioned at $30^{\circ}N$ 120°E. The top diagrams are for basic state B -, the bottom for B+. (a) Dav 2: (b) dav 4: (c) dav 9: (d) dav 30. For details see text and Simmons et al. (1983). The Figure 9 (continued)

PNA+

PNA-

If eigenvectors are not normal (operator not selfadjoint), perturbation growth is not bounded by the dominant eigenvalue



Vol. 52, No. 9

Predictability and finite-time instability of the northern winter circulation

By FRANCO MOLTENI and T. N. PALMER* European Centre for Medium-range Weather Forecasts, Reading

(Received 17 March 1992; revised 10 August 1992)

SUMMARY

The fnite-time instability and associated predictability of atmospheric circulations are defined in terms of the largest singular values, and associated singular vectors, of the linear evolution operator determined from given equations of motion. These quantities are calculated in both a barotropic and a three-level quasigostropic model, using as basis statiss relations (arge-icale northern wintertime flows that represent the elimatological state, regime composites, and specific realizations of these regimes. For time-invariant basic perturbations defined (at the initial time) by the singular vectors have much larger growth rates than the normal modes, and posses a more localized spatial structure. The regimes studied have composite values of the Pacific/North American (PRA) jindex, and growth rates

The regimes studied have opposite values of the Pacific/North American (PNA) index, and growth rates for the barotropic basic states appear to confirm earlier studies that the barotropic instability of the negative

Computation of optimal unstable structures for a numerical weather prediction model

By R. BUIZZA^{1,4}, J. TRIBBIA⁷, F. MOLTENI¹ and T. PALMER¹, ¹European Centre for Medium-Range Weather Forecasts, Shinfield Park, Reading RG2 9AX, England, ²National Center for Atmospheric Research ⁹, P. O. Box 3000, Boulder, Colorado 83030, USA

(Manuscript received 30 November 1992; in final form 10 May 1993)

ABSTRACT

Numerical experiments have been performed to compute the fastest growing perturbations in a finite time interval for a complex numerical weather prediction model. The models used are the tangent forward and adjoint versions of the adjabatic primitive-quantism model of the Integrated Forexasting System developed at the European Centre for Medium-Range Weather Forecasts and Météo France. These have been run with a horizontal truncation T21, with 19 vertical levels. The fastest growing perturbations are the singular vectors of the propagator of the forward the fastest growing the fastest forward the propagator of the forward forward the fastest growing perturbations are the singular vectors of the propagator of the forward forward forward for the forward forwa

1434

JOURNAL OF THE ATMOSPHERIC SCIENCES

The Singular-Vector Structure of the Atmospheric Global Circulation

R. BUIZZA AND T. N. PALMER

European Centre for Medium-Range Weather Forecasts, Shinfield Park, Reading, Berkshire, United Kingdon (Manuscript received 17 November 1993, in final form 20 April 1994)

ABSTRACT

The local phase-space instability of the atmospheric global circulation is characterized by its (commoda) singular vectors. The formalism of singular vector analysis is destribed. The reliations between ingular vectors, normal modes, adjoint modes, Lyaquaov vectors, perturbations produced by the so-called breeding method, and wave pseudomomentum are outlined. Techniques to estimate the dominant part of the aingular spectrum using large-dimensional primitive equation models are discussed. These include the use of forward and adjoint tangent progators with a Lancots interior algorithm. Results are described, based first on statistics of routine exalulations made between December 1992 and August 1993, and second on three specific case studies. Results define three dominant geographical areas of interability in the Northen Henrisphere: the two regions of storm tack cyclogenesis, and the North African subtropical jets. Singular vectors can amplify as much a studied over 6 housen. and in winter three are viscially at last 25 indexendent distinular vectors. Witch usadrulle

Q. J. R. Meteorol. Soc. (2001), 127, pp. 685-708

Tropical singular vectors computed with linearized diabatic physics

By J. BARKMEIJER*, R. BUIZZA, T. N. PALMER, K. PURI and J.-F. MAHFOUF European Centre for Medium-Range Weather Forecasts, UK

(Received 2 December 1999; revised 6 July 2000)

SUMMARY

With the introduction of diabatic processes in the forward and adjoint tangent models of the European Centre for Medium-Range Weather Forecassis' model, it is possible to determine singular vectors (35%) for situations where diabatic physics may be important in producing perturbation growth. In this paper, the linear physical parametrizations are used to compute SVs for the tropocal region, or subsect thereof, with an optimization time of 48. h. Perturbation growth is measured in terms of the so-called total energy norm, augmented with a term for specific humidy.

Difficulties that may arise in computing tropical SVs, such as associated with spurious upper-tropospheric perturbation growth, are described. Also, the impact on the SV structure by including a specific-humidity term in the definition come is discussed. Using a term for exercise humidity based on background-term statistics, in the

From Buizza and Palmer, 1995

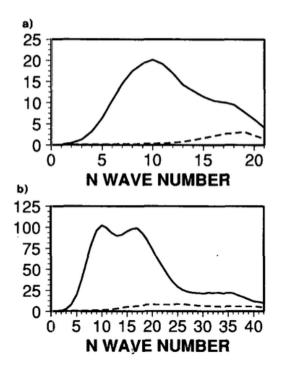


FIG. 12. Energy distribution of singular vector for 9 January case as a function of total wavenumber. Dashed: at initial time (\times 20); solid: at optimization time for (a) T21 calculation and (b) T42 calculation.

Use SVs to initialise EPS. Why?

- 1. Meteorologically balanced perturbations
- 2. Initial-time perturbations with amplitudes focussed on sub-synoptic wavenumbers where analysis errors (observation error and model error) are likely to be significant, and final-time perturbations on synoptic and smaller wavenumbers where forecast error is dominant.
- 3. Perturbations with growth rates that would compensate for the overly dissipative nature of the model at large wavenumbers.
- 4. Since we don't have a good quantification of initial error (esp impact of model error on initial error - see below), focussing on potential worse-case perturbations is no bad thing. The main problem with ensemble prediction (to the present day) is underdispersion overconfidence.

Q. J. R. Meteorol. Soc. (1993), 119, pp. 299-323

551.509.313:551.509.333

Ensemble prediction using dynamically conditioned perturbations

By R. MUREAU, FRANCO MOLTENI and T. N. PALMER*


European Centre for Medium-range Weather Forecasts, Reading

(Received 17 March 1992; revised 10 August 1992)

SUMMARY

We apply the technique developed in the companion paper by Molteni and Palmer (1993) as a means of providing dynamically conditioned perturbations for ensemble forecasting with a primitive-equation model. Four wintertime initial states are chosen-three at random and one because of substantial development in the large-scale flow within four days, which the control forecast completely missed. A set of singular vectors are created using a quasi-geostrophic model linearized about basic states taken from data close to the chosen initial dates. These are interpolated onto the primitive-equation-model grid, and used as perturbations to the initial state. An ensemble forecast is made from the perturbed initial states. The dispersion of this ensemble is compared, for each date, with that from a second ensemble with initial perturbations constructed from 6-hourforecast errors. Throughout the forecast period, it is found that the amplitude of the perturbations is noticeably larger using the singular vectors. The dispersion of the ensembles using the forecast-error perturbations did not indicate that the control forecast from the case with substantial development was likely to be poor. By contrast, the (envelope) dispersion of the ensemble using the singular vectors was notably larger for this case than the other three. A number of members of this ensemble were particularly skilful in predicting weatherrelated elements of the flow, such as low-level temperature change. It is found that the evolution of perturbations which are initially localized over the western Pacific, or western Atlantic, can develop blocking-like structures several days later over the castern occans. With the initial amplitudes used in this paper, the development of these structures is in part nonlinear.

The growth of the singular-vector perturbations was not as large in the primitive-equation model as in the quasi-geostrophic model, probably due to interpolation problems exacerbated by inconsistent orographic representation. Further work to overcome these, and other, problems is indicated.



European Centre for Medium-Range Weather Forecasts Europäisches Zentrum für mittelfristige Wettervorhersage Centre européen pour les prévisions météorologiques à moyen Q. J. R. Meteorol. Soc. (1996), 122, pp. 73-119

The ECMWF Ensemble Prediction System: Methodology and validation

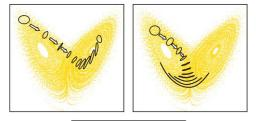
By F. MOLTENI, R. BUIZZA, T. N. PALMER* and T. PETROLIAGIS European Centre for Medium-Range Weather Forecasts, UK

(Received 1 August 1994; revised 24 May 1995)

SUMMARY

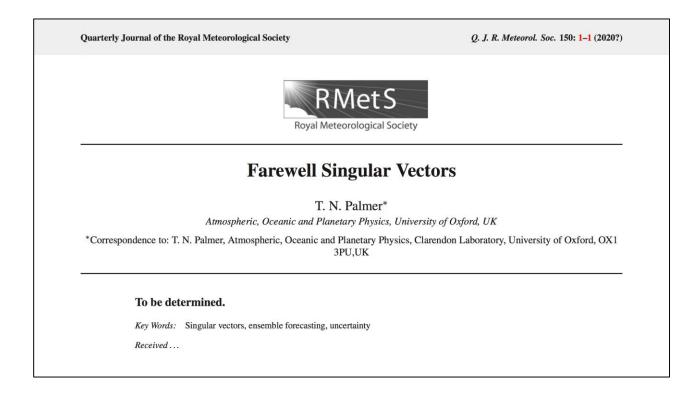
The European Centre for Medium-Range Weather Forecasts (ECMWF) Ensemble Prediction System (EPS) is described. In addition to an unperturbed (control) forecast, each ensemble comprises 32 10-day forecasts starting from initial conditions in which dynamically defined perturbations have been added to the operational analysis. The perturbations are constructed from singular vectors of a time-evolution operator linearized around the short-rangeforecast trajectory. These singular vectors approximately determine the most unstable phase-space directions in the early part of the forecast period, and are estimated using a forward and adjoint linear version of the ECMWF numerical weather-prediction model. An appropriate norm is chosen, and relationships between the structures of these singular vectors at initial time and patterns showing the sensitivity of short-range forecast error to changes in the analysis are discussed. A methodology to perform a phase-space rotation of the singular vectors is described, which generates hemispheric-wide perturbations and renormalizes them according to analysis-error estimates from the data-assimilation system.

The validation of the ensembles is given firstly in terms of scatter diagrams and contingency tables of ensemble spread and control-forecast skill. The contingency tables are compared with those from a perfect-model ensemble system; no significant differences are found in some cases. Brier scores for the probability of European flow clusters are presented, which indicate predictive skill up to forecast-dav 8 with respect to climatological probabilities. The

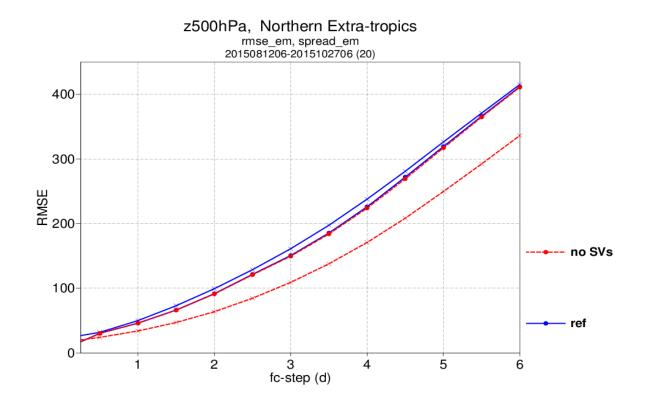




But now Perturbations produced by Ensemble Data Assimilation (EDA).... Surely no need for SVs any more??



Impact of SVs on ENS



Oper like setup, TCo399, 20 Initial dates

Simon Lang: Personal Communication

Stochastic Physics



<u>Workshop on New</u> <u>Insights and Approaches</u> <u>to Convective</u> <u>Parametrization</u> <u>4-7 November 1996</u>

- In quasi-2D flow there can be a strong inverse energy cascade from sub-cyclone to cyclone scales (cf singular vector analysis).
- It is important to try to quantify these types of small-scale spatially coherent model error in order to assess their impact on the predictability of cyclone-scale forecasts.
- What is the pdf of model error associated with the misrepresentation of coherent structures near the predictedides truncation limit.
- · Should this pdf be represented in an ensemble forecast?

29 verification

Thoughts on 'parametrizing'

somewhat smaller than the

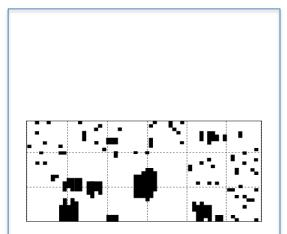
scales that are only

smallest resolved scales

- with application to

convection and orography

HYPOTHETICAL encemble with Ensemble with initial muhal perturbations any smooth error perturbations



Probability of an "on"cell proportional to CAPE and number of adjacent "on" cells – "on" cells feedback to the resolved flow

Stochastically Perturbed Parameterisation Tendencies (SPPT)

<u>A Holistic Scientifically Justified Approach to Representing Model</u> <u>Uncertainty</u>

- Operational scheme in ECMWF's ensemble prediction system
- Perturbations to total parametrised tendency of physical processes with multiplicative noise

$$\dot{X}_r = \dot{X}_p + r\dot{X}_p$$
 for X={u,v,T,q}

- *r* is a uni-variate random number described through a spectral pattern generator which is smooth in space and time
- Spectral coefficients of *r* are described with an AR(1) process
- Gaussian distribution, truncated at ±2s

Q. J. R. Meteorol. Soc. (1999), 125, pp. 2887-2908

Stochastic representation of model uncertainties in the ECMWF Ensemble Prediction System

By R. BUIZZA^{*}, M. MILLER and T. N. PALMER European Centre for Medium-Range Weather Forecasts, UK

(Received 18 August 1998; revised 19 March 1999)

SUMMARY

A stochastic representation of random error associated with parametrized physical processes ('stochastic physics') is described, and its impact in the European Centre for Medium-Range Weather Forecasts Ensemble Prediction System (ECMWF EPS) is discussed. Model random errors associated with physical parametrizations are simulated by multiplying the total parametrized tendencies by a random number sampled from a uniform distribution between 0.5 and 1.5. A number of diagnostics are described and a choice of parameters is made. It is shown how the scheme increases the spread of the ensemble, and improves the skill of the probabilistic prediction of weather parameters such as precipitation. A choice of stochastic parameters is made for operational implementation. The scheme was implemented successfully in the operational ECMWF EPS on 21 October 1998.

KEYWORDS: Ensemble forecasting Model errors Numerical weather prediction Parametrization

1. INTRODUCTION

QUARTERLY JOURNAL

OF THE

ROYAL	METEOROLOGICAL	SOCIETY
Vol. 127	JANUARY 2001 Part B	No. 572

Q. J. R. Meteorol. Soc. (2001), 127, pp. 279-304

A nonlinear dynamical perspective on model error: A proposal for non-local stochastic–dynamic parametrization in weather and climate prediction models*


By T. N. PALMER[†]

European Centre for Medium-Range Weather Forecasts, UK

(Received 2 February 2000; revised 11 September 2000)

Summary

Conventional parametrization schemes in weather and climate prediction models describe the effects of subgrid-scale processes by deterministic bulk formulae which depend on local resolved-scale variables and a number of adjustable parameters. Despite the unquestionable success of such models for weather and climate prediction, it is impossible to justify the use of such formulae from first principles. Using low-order dynamical-systems models, and elementary results from dynamical-systems and turbulence theory, it is shown that even if unresolved scales only describe a small fraction of the total variance of the system, neglecting their variability



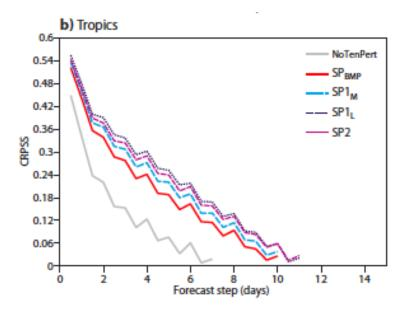


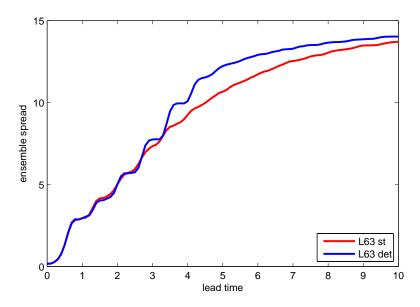
Figure 3: Continuous Ranked Probability Skill Score for 850 hPa temperature.

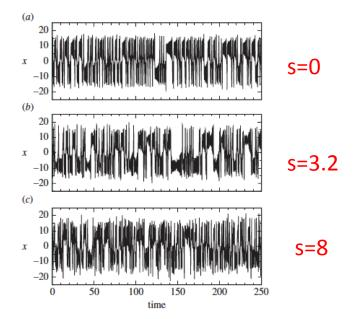
Technical Memorandum No. 598

7

Spread L63 and L63 stoch.

$$\begin{vmatrix} \dot{X} = -\sigma X + \sigma Y + s\eta_1 \\ \dot{Y} = -XZ + rX - Y + s\eta_2 \\ \dot{Z} = XY - bZ + s\eta_3 \end{vmatrix}$$



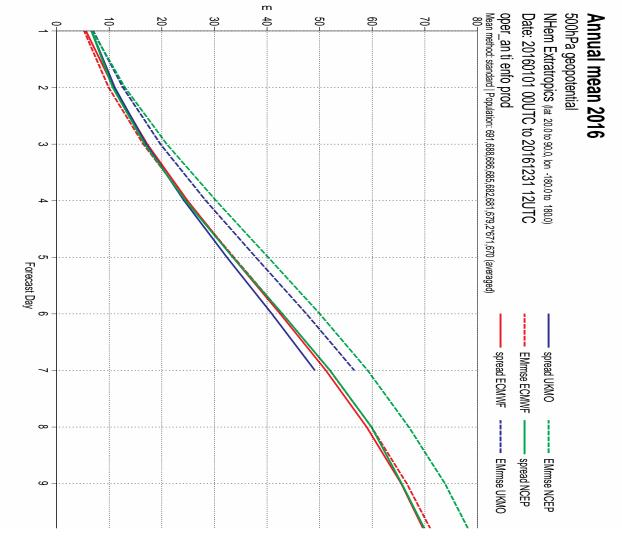


Spread decreases (not increases!) with stochastic noise

Figure 4. Lorenz '63 system: sample time series of *x* for noise levels (*a*) $\sigma = 0$, (*b*) $\sigma = 3.2$ and (*c*) $\sigma = 8$. At intermediate noise level, the distribution of regime residence times is shifted to larger values.

Kwasniok, 2014

ECMWF EPS spread/skill better balanced than other operational ensembles.



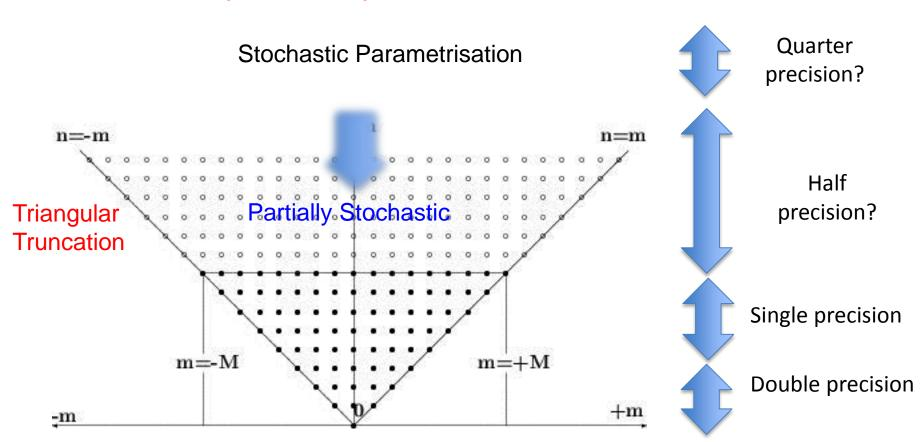
Martin Janousek: Personal Communication

The Future: More Interaction Between SVs and SPPT?

Use EDA to set SV amplitudes regionally?

Ensemble Size vs Resolution

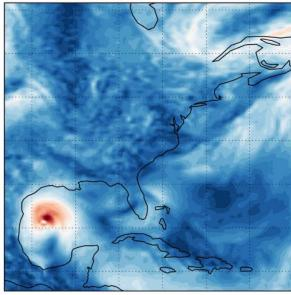
- We must not drop below 50 members. Needed to optimise probabilistic scores for high-impact weather (see Martin Leutbecher's talk).
- Two complementary routes to developing high-resolution (e.g. 5km) 50 member ensembles....



1. State-dependent precision....

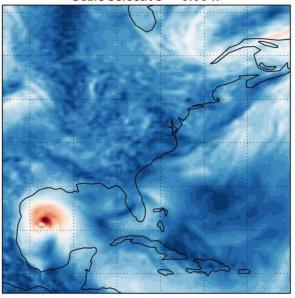
... a job for scientists

Double - 52 SBITS 0.00 h



Hurricane Harvey Single - 23 SBITS 0.00 h

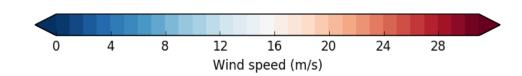
Scale selective 0.00 h



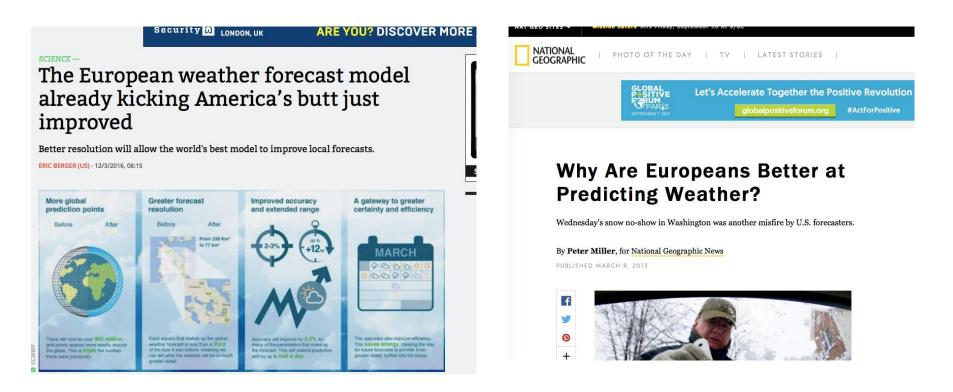
n = 052-bit significand $0 < n \notin 160$ 11-bit significand $160 < n \notin 320$ 9-bit significand $320 < n \notin 511$ 7-bit significand

25/08/17 00:00 850hP wind speed T511L91

Matthew Chantry, Oxford – Peter Düben, ECMWF.



2. Make the case for much greater computing capability, so ECMWF can remain the World No 1.



... a job for management

Extra Slides

The application of ensemble ideas to monthly (and seasonal) forecasting was not controversial.

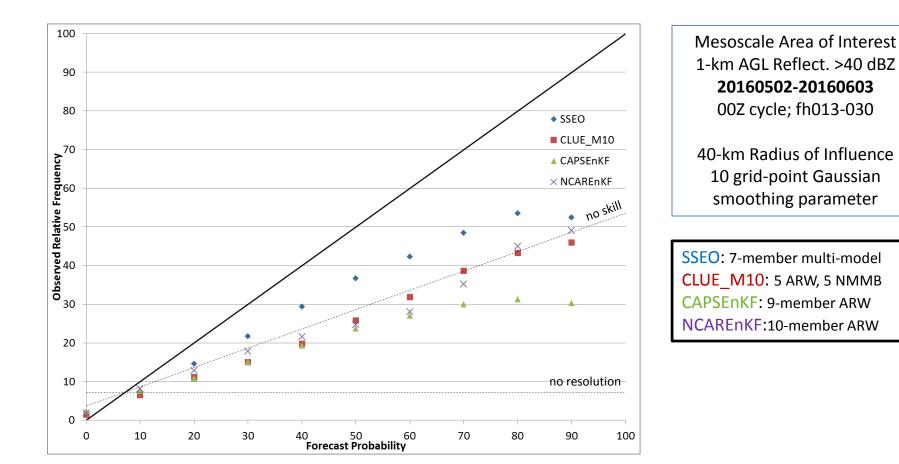
What was more controversial is that ensemble forecast methods should be developed within what was referred to as "the limit of deterministic predictability". Medium-range ensemble forecasting was treated with scepticism.

Instead of probabilistic prediction, the thought at the time was that we should be trying to "forecast the forecast skill" of the deterministic forecast.

This turned out to be a forlorn hope, though it led to some very important scientific spin offs, such as how to perturb the initial conditions in a medium-range ensemble forecast.

NOAA Hazardous Weather Testbed Spring Forecasting Experiment (I. Jirak and A. Clark)

Neighborhood Reflectivity Verification: *CLUE Comparison to SSEO: Reliability*



 $\mathbf{x}'(t) = L(t, t_0) \mathbf{x} \mathbb{I}(t_0)$

Let $\|\mathbf{x}\|$ denote the perturbation's energy.

Let $(\mathbf{x}; \mathbf{y})$ denote the corresponding inner product.

Then

 $\max_{\mathbf{x}(t_0)^{10}} (\|\mathbf{x}(t)\| / \|\mathbf{x}(t_0)) = S_1$ where S_1 is the largest eigenvalue for $(LL^*)\mathbf{v}_i(t) = S_i^2 \mathbf{v}_i(t)$

i.e. the largest singular value of *L*

The corresponding singular vectors, ranked by the size of S_i define the fastest growing perturbations

"If more realistic models with many thousand variables also have the property that a few of the eigenvalues of AA^T are much larger than the remaining, a study based upon a small ensemble of initial errors should...give a reasonable estimate of the growth rate of random error." Lorenz (1965)

Lorenz (1965): A Study of the Predictability of a 28-Variable Atmospheric Model, Tellus.