Perturbed Physics Ensemble Results

May/Nov 1991 – 2001 Start Dates

Hadley Centre for Climate Prediction and Research, Met Office, Exeter, UK

Original DePreSys hindcasts



- ■Hindcasts started from 1st March, June, September and December in each year from 1982 to 2001 (20 years x 4 seasons = 80 start dates)
- Each hindcast is 10 years long
- Sample uncertainty in initial conditions with 4 ensemble members (also include previous start dates)
- Account for sampling errors arising from finite ensemble size

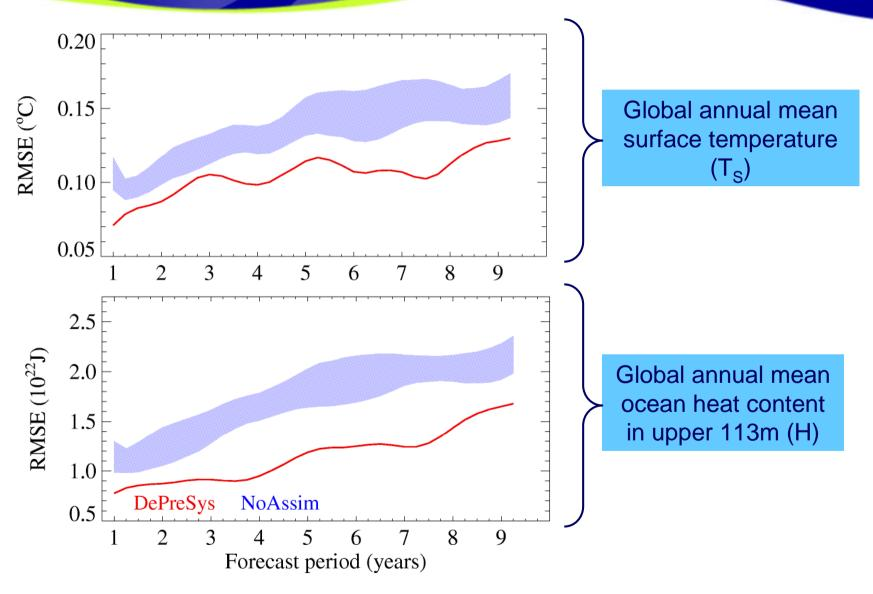
Impact of initial conditions on hindcast skill



- Key issue: Do we achieve additional skill by starting the model from observed initial conditions?
- Test by making a new set of hindcasts (NoAssim) parallel to DePreSys
- NoAssim includes the same external forcings as DePreSys but omits the assimilation of observed initial conditions.

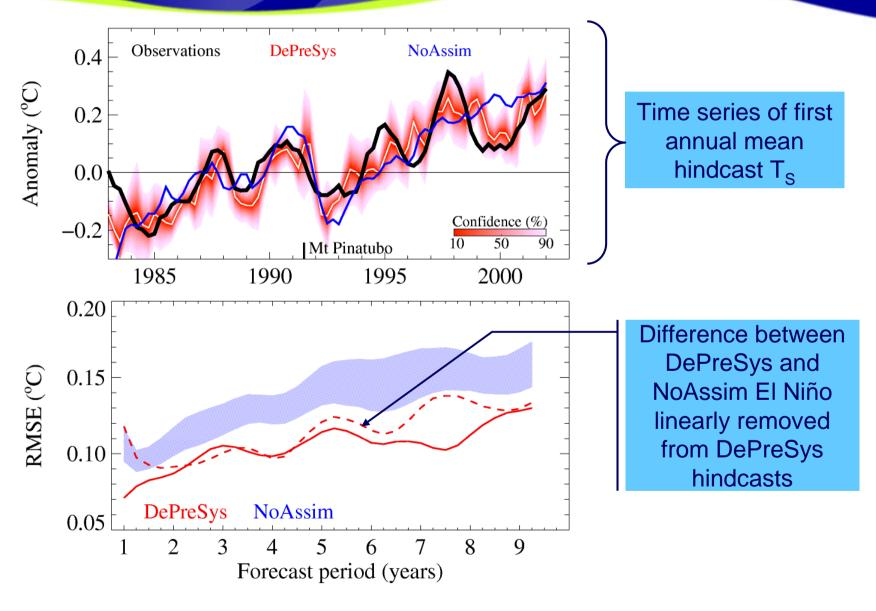
Impact of initial conditions on hindcast skill





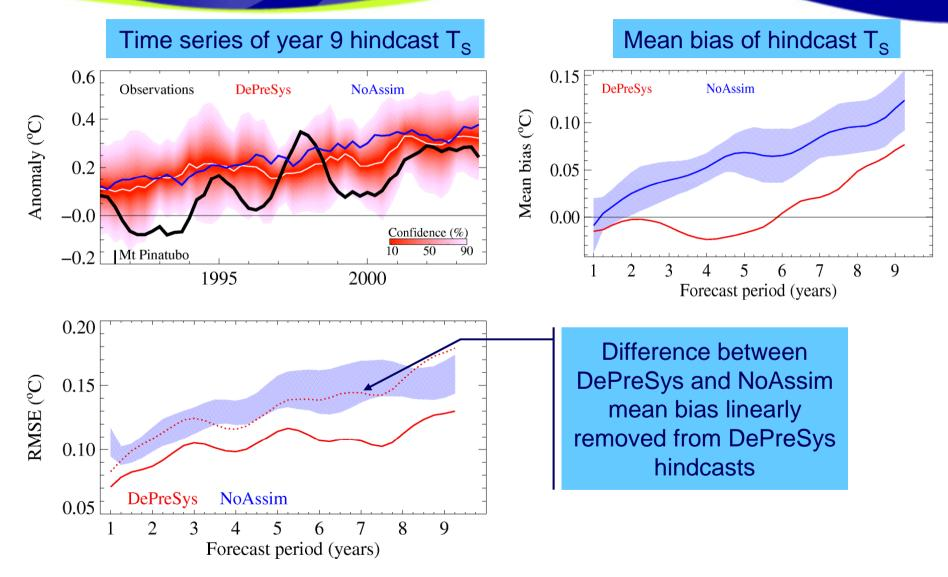
Skill at short lead times due to El Niño





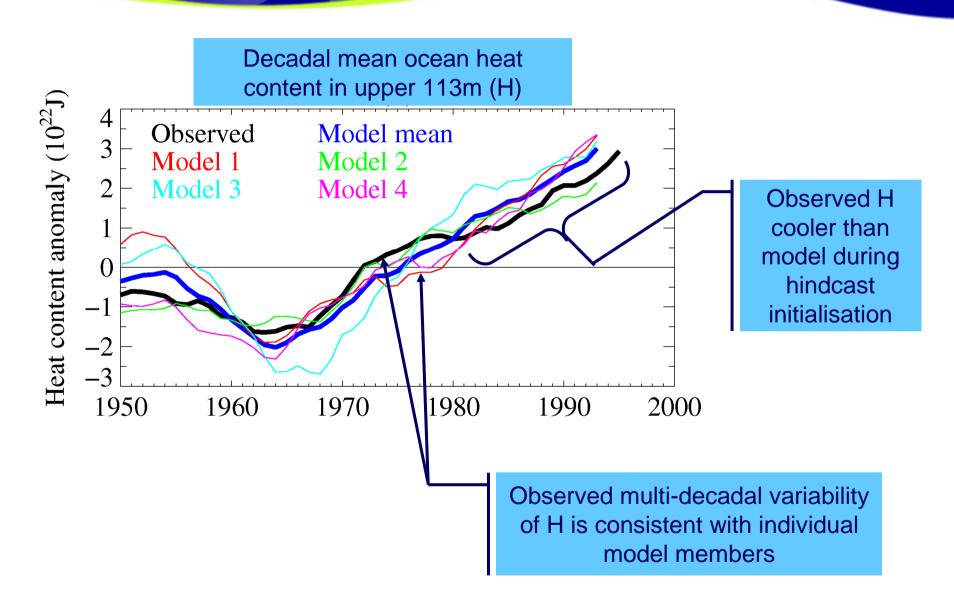
Skill at longer lead times due to bias removal





Ocean heat content bias removed by DePreSys





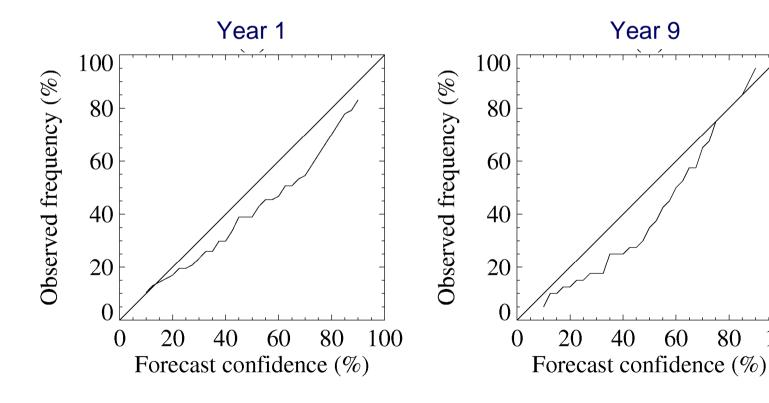
Reliability of global annual mean T_s



80

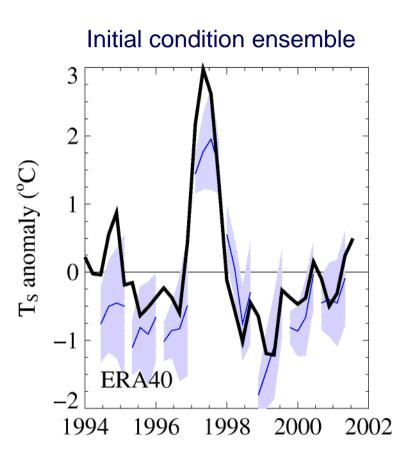
100

- Hindcast confidence overestimates observed frequency
- ■Need to increase ensemble spread → sample model errors in addition to initial condition uncertainties

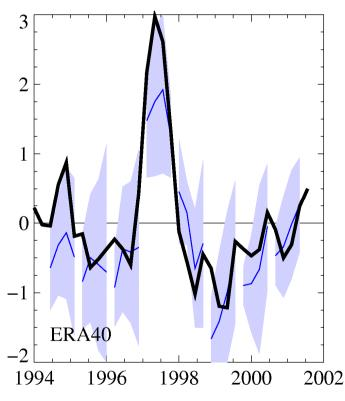


Perturbed physics : monthly Niño3 T_s



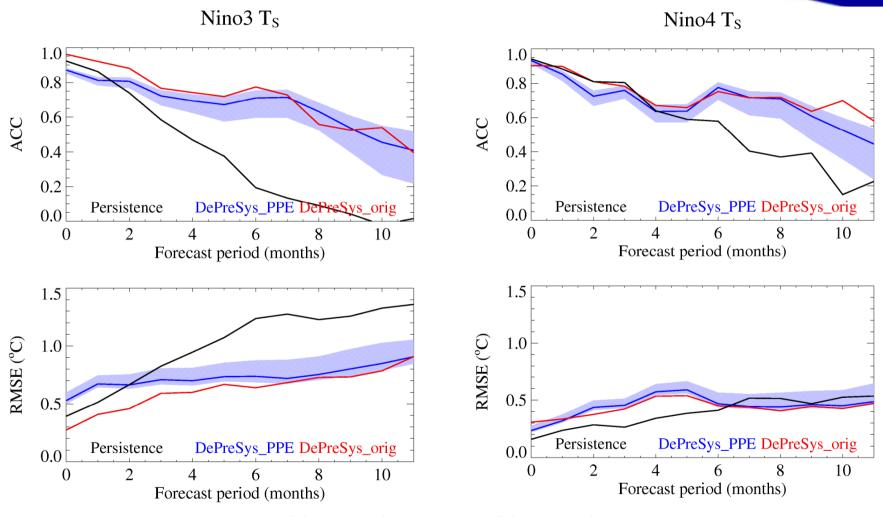


Perturbed physics ensemble



Comparison of PPE with original DePreSys





Note: only 4 ensemble members

PPE = May/Nov : Orig = Jun/Dec



Experiments

9 member PPE Ensemble runs for years 1991-2001 with May and November start dates (i.e., 22-ten year long runs)

Members were selected to represent a range of climate sensitivity and ENSO variability based on the free running QUMP (HadCM3) expts.

Assimilation

Anomaly Assimilation: 6-hourly pstar, theta, u and v for atmosphere [ERA40] Monthly Temperature and Salinity for Ocean [Smith et al. (2006)] 44-year climatology for atmosphere 46-year climatology for ocean

Forecast Anomalies

Produced by removing corresponding model climatology used for assimilation

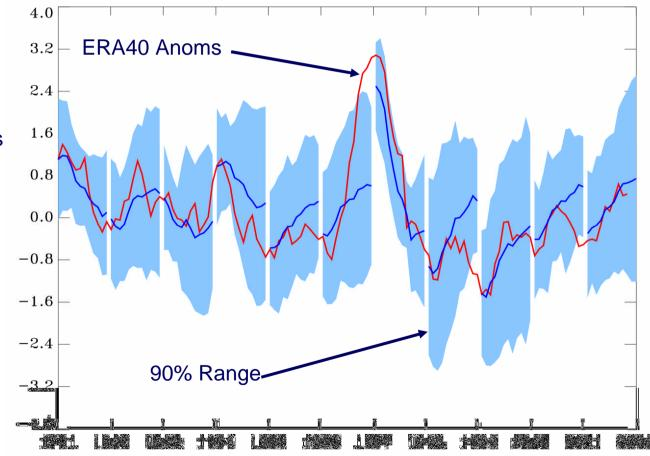
12 Month hindcasts for NINO3 T1.5M (Nov Start)



90% sigma range envelopes Observed anomalies.

Note however that wider the range higher the uncertainty

Nov Start 12 month Nino3 hindcasts



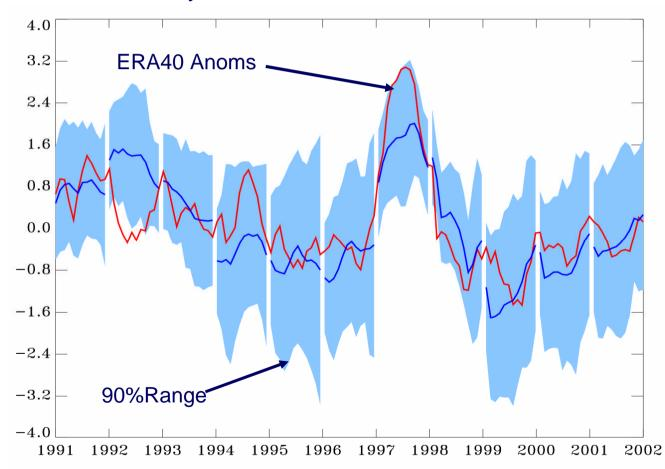
12 Month hindcasts for NINO3 T1.5M (May Start)



May Start 12 month Nino3 hindcasts

Ensemble Means are relatively less skilful for May start dates

Spring Barrier?

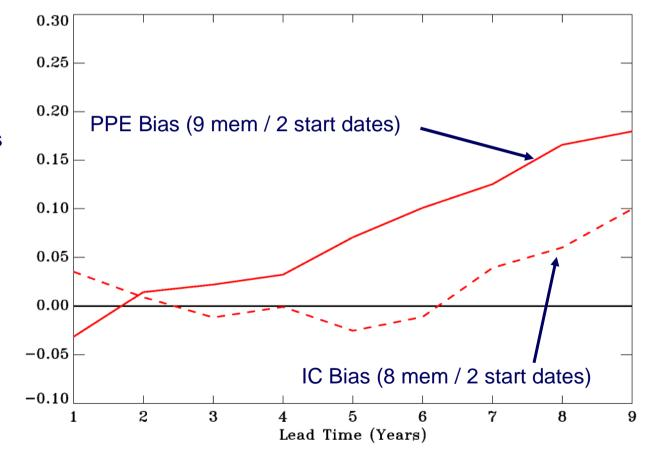


Global Annual Mean T1.5M (May/Nov Start)



PPE and DePreSys bias (1991-2001)

PPE – the average bias is positive in general, and increases at longer lead times

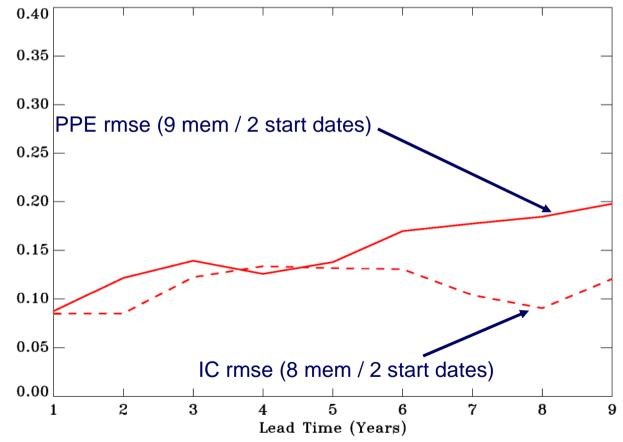


Global Annual Mean T1.5M (May/Nov Start)



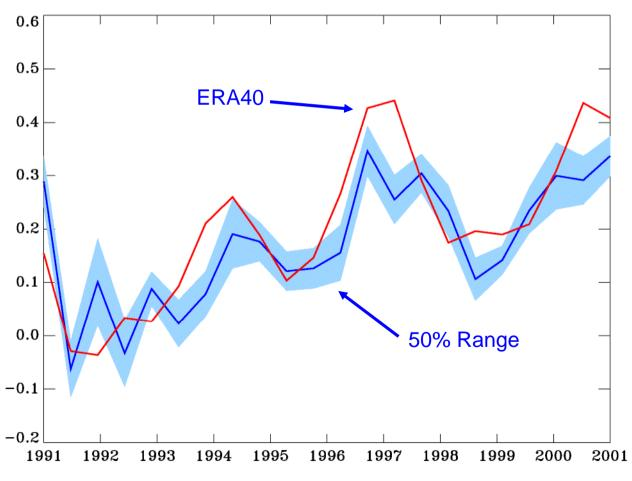
Forecast skills comparable at shorter lead times with the old hindcast set. The positive bias shows up at the longer lead times.

PPE and DePreSys RMSE (1991-2001)





First year forecast (22 start dates)

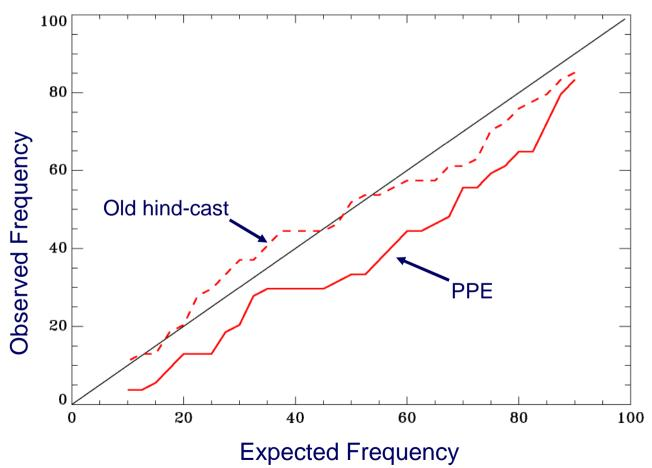


For example,

32% of the observed anomalies over the hind-cast period fall within the 50% expected frequency range of the forecast anomalies







For any pre-assigned frequency the new PPE system captures the observed anomalies a fraction less.

The old hind-cast system appear to perform relatively better.



In Summary, the preliminary results shows that:

- 1) The new PPE prediction system appear to a positive bias, especially at the longer lead times, and that reflects in the rmse scores as well; and
- 2) The reliability estimates, even for the shorter lead times, are lower compared to the old DePreSys system

However note that the s2d PPE prediction system combines two extremely complex systems: QUMP and DePreSys.

The PPE members warm faster than their free-running QUMP counterparts during 1991-01.

A possible Source of Error:

Physics perturbation and flux adjustments may have introduced mismatch in assimilated ocean analyses.

Future Plans:

- 1) Understand the causes for the decreased skills in the new PPE system (Ocean assimilation, Flux adjustments).
- 2) Repeat 9-member PP Ensemble with a one-day lagged IC for May and Nov start dates for years 1991-2001.
- 3) Produce 9-member Initial condition ensemble using the standard DePreSys configuration.