Ocean-Atmosphere coupling in midlatitudes

Arnaud Czaja

Department of Physics & Grantham Institute at Imperial College, London.

Thanks to the students of the Physics Department, Brian Hoskins & Raymond Hide for inspiring discussions on this topic!

Outline

• Motivation: some recent model results

 Key physics: does ocean – atmosphere coupling invigorate or damp the storm track?

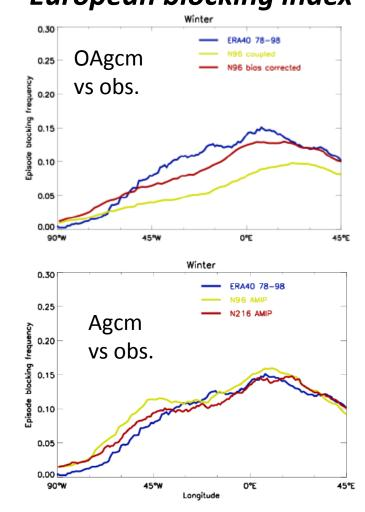
• "Frontal" ocean-atmosphere coupling

Part 1 – Recent (exciting) model results...

Improved blocking frequency as a result of better Atlantic SST simulation

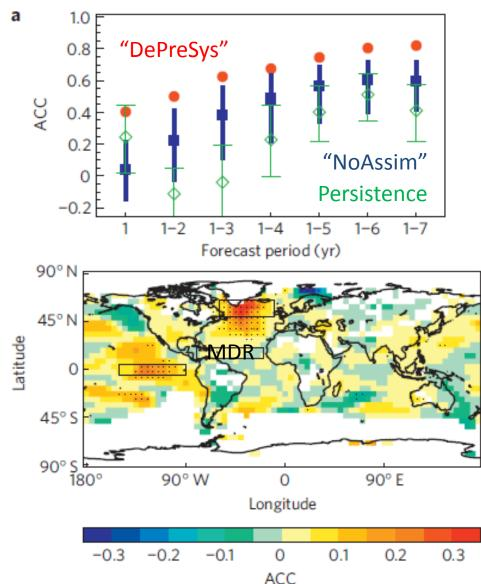
SST bias in HadGEM3 (N96) Sim 10°C 60N Obs 10°C 30N 0 90W 60W 30W 0 -5 -3 -1 3 5 9 1

Scaife et al. (2010)



European blocking index

Some surprising predictive skill on decadal timescales

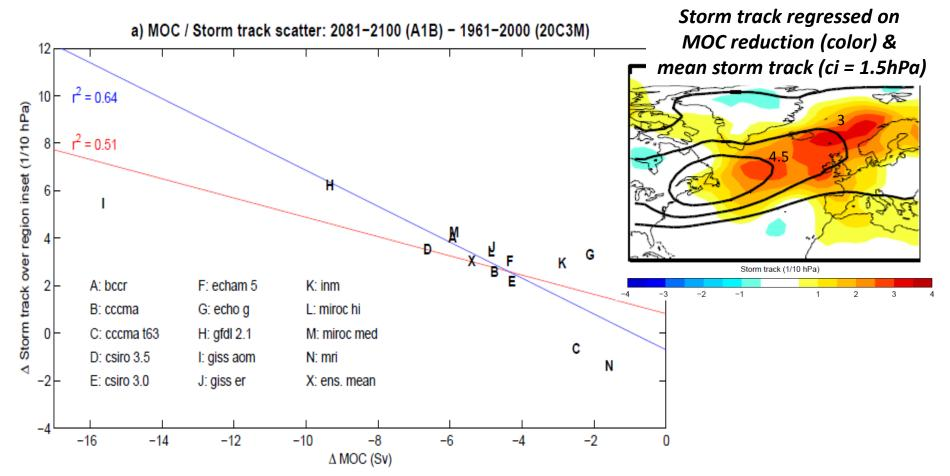


Skill of multi-yr prediction of Tropical Atlantic storm frequency

Change in cor(Ts-obs,Ts-pred) when using observed dynamical as opposed to random initialization

Smith et al. (2010) --see also Dunstone et al. (2011)

Impact of ocean circulation on storm-tracks: IPCC AR4 model results



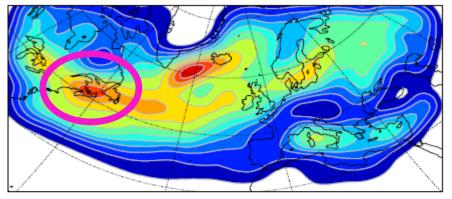
 Spread in Atlantic storm-track is caused in part by spread in MOC changes Woollings et a. (2011) • The previous results do not rely on high resolution AOGCMs.

 As longer (multi-decadal) simulations and ensemble of simulations (even multi-model ensemble) become available, the impact of the ocean circulation on the atmosphere becomes more apparent in midlatitudes.

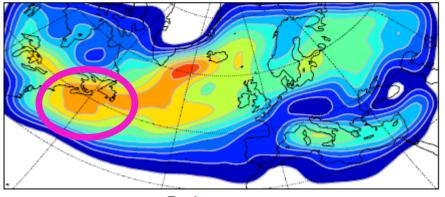
Improved representation of storm tracks as $\Delta x(SST)$ increases

AGCM (50km, L19) forced at boundaries


850hPa Vorticity Track Density: LOW-RES (DJF 85/86 - 99/00)



850hPa Vorticity Track Density: HI-RES (DJF 85/86 - 99/00)



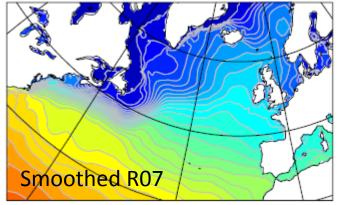
Tracks per season

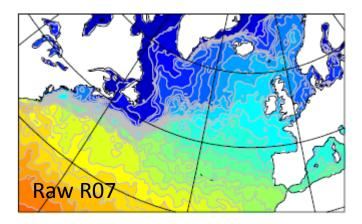


SST snapshots

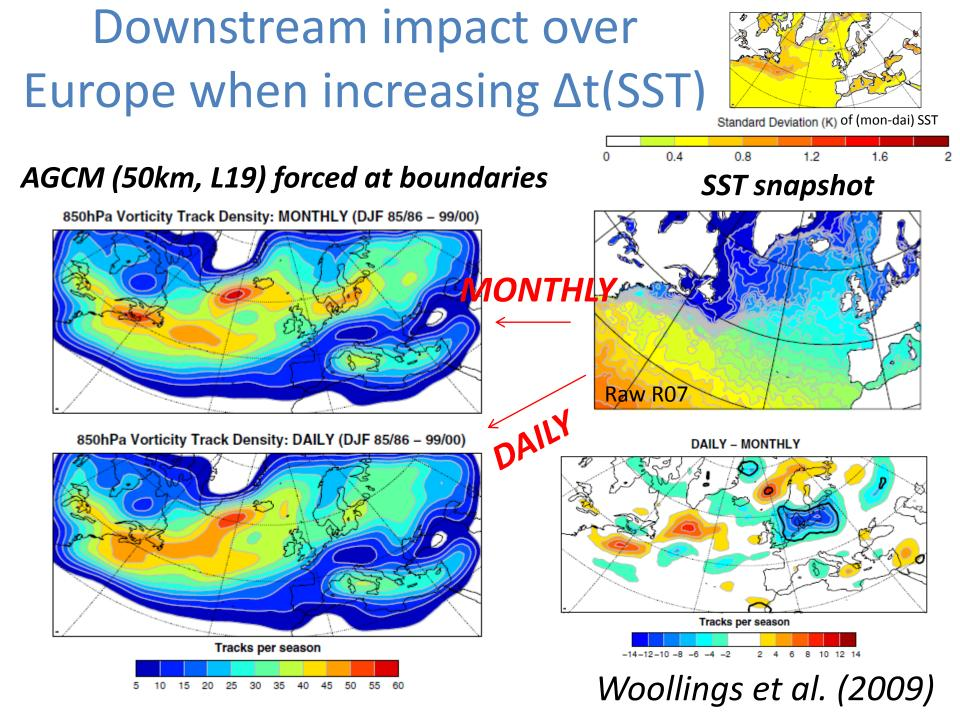
REYNOLDS0 SMOOTHED

3 4 K per 100km





Woollings et al. (2009)

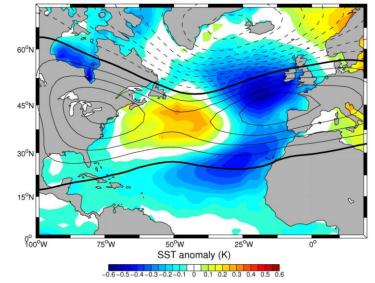


Oceanic impact on the atmosphere in reanalysis datasets

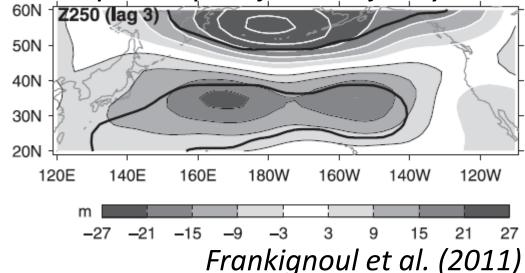
 In the North Atlantic



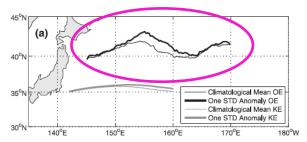
SST (color, JAS) and Z500 (CI = 5m, NDJ) anomalies



Atmospheric response for a 1σ shift in Oyashio index



 …and the North Pacific



Part 2 --Key physics: does oceanatmosphere coupling strengthen or damp the storm track?

• Counter intuition is key in midlatitudes!

• Anchoring of the storm track

• Thermal damping of weather waves

NB: Ocean circulation or large scale seasonal SST anomaly

Counter intuition in midlatitudes...

 "Something is interesting when you find that it does not agree with your intuition"
Prospective Imperial UG student.

 The extra-tropical oceans/atmosphere have their own "double slit experiment" (the strange effects of rotation)

Counter intuition in midlatitudes...

 Taylor columns: a fast rotating fluid like the atmosphere can be efficiently steered from below.



There remains the third possibility (c). In this case the motion would be a very remarkable one. If the liquid were contained between parallel planes perpendicular to the axis of rotation, the only possible two-dimensional motion satisfying the required conditions is one in which a cylinder of fluid moves as if fixed to the body. The boundary of such a cylinder would act as a solid body, and the liquid outside would behave as though a solid cylindrical body were being moved through it. No fluid would cross this boundary, and the liquid inside it would, in general, be at rest relative the solid body. This idea appears fantastic, but the experiments now to be described show that the true motion does, in fact, approximate to this curious type. Taylor (1923)

Counter intuition in midlatitudes...

 Steering from boundaries is not limited to Taylor columns but is at the heart of "weather waves"

 $\psi \equiv \tan^{-1}(v/u),$

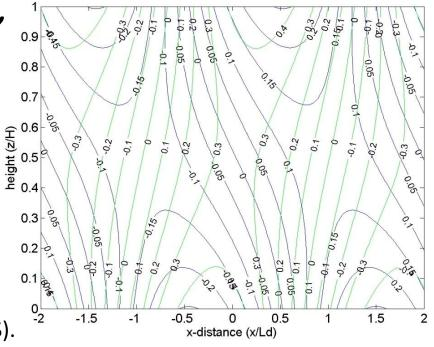
Hide (1971)

 $\sigma \equiv 1/S \,\overline{\partial \psi / \partial s}, \ pprox 1$

Distance along the direction of the axis of rotation (max value=S).

Perturbation pressure & temperature for the most unstable Eady mode

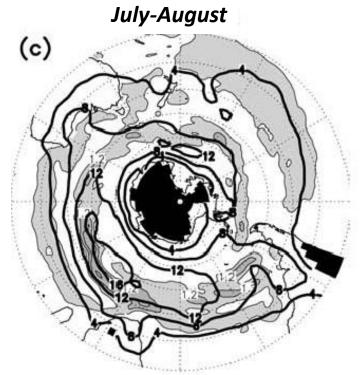
Tropopause

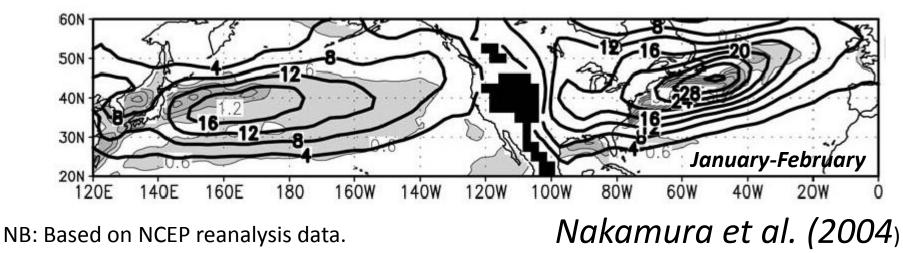


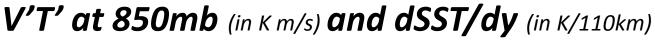
Earth's surface

O/A coupling and the atmospheric storm track

 Acknowledging the intriguing role played by surface boundaries in midlatitudes, focus on the effect of the ocean on the atmospheric storm track







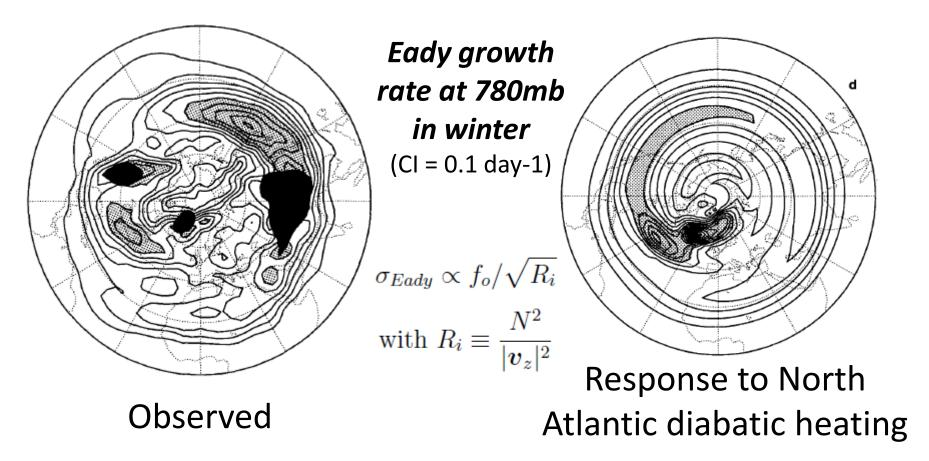
Anchoring of the storm track

 Assuming that low level air temperatures reflect somehow SST changes, warmer SSTs and / or larger SST gradients will enhance the low level Eady growth rate and hence (possibly) "anchor" the storm track.

$$\sigma_{Eady} \propto f_o / \sqrt{R_i} \quad \text{with } R_i \equiv \frac{N^2}{|v_z|^2}$$

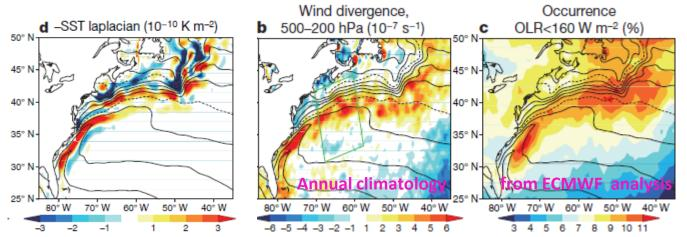
Seminal study: Hoskins-Valdes (1990)

Midlatitude storm tracks are "anchored" over western boundary currents which they drive \rightarrow self-sustaining.



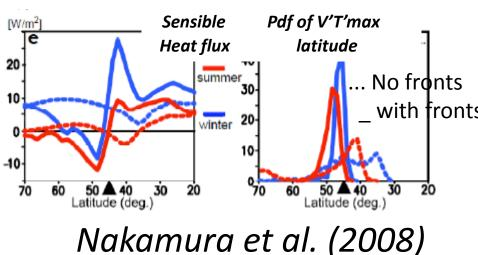
A recent revival of the Hoskins-Valdes ideas

• SST fronts "anchor" precipitation/convection over the Gulf Stream.



Minobe et al. (2008, 2010)

 SST fronts "maintain" low level atmospheric baroclinicity through surface heat fluxes.



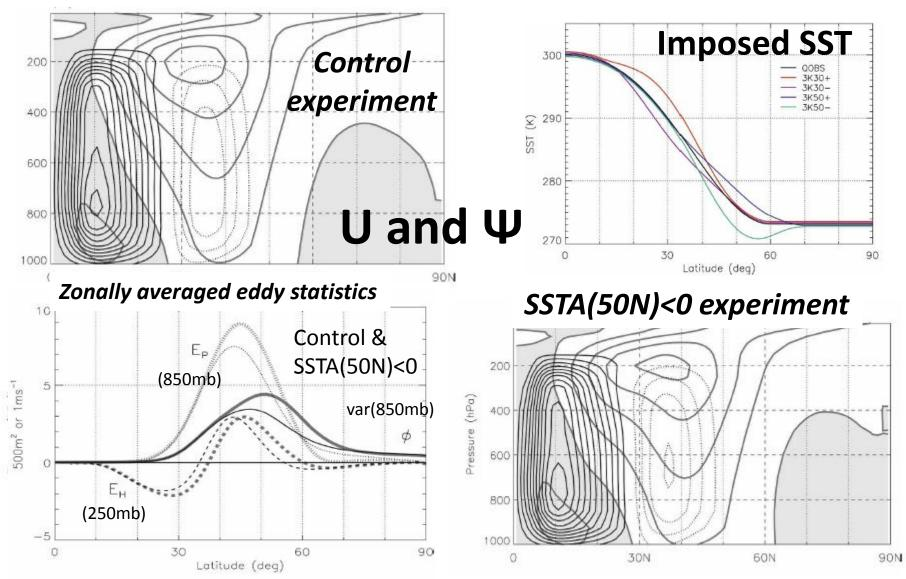
Anchoring of the storm track

 Assuming that low level air temperatures reflect somehow SST changes, warmer SSTs and / or larger SST gradients will enhance the low level Eady growth rate and hence (possibly) "anchor" the storm track.

$$\sigma_{Eady} \propto f_o / \sqrt{R_i} \quad \text{with } R_i \equiv \frac{N^2}{|v_z|^2}$$

NB: But how deep must the SST impact on air temperature be?

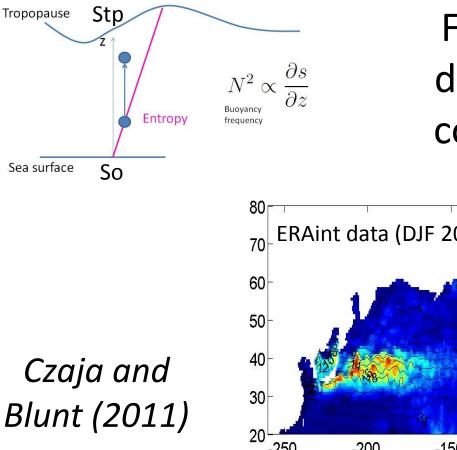
SST influence in stable boundary layer conditions (aquaplanet) –Brayshaw et al. (2008)



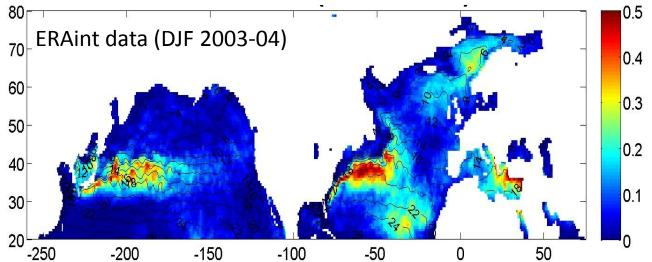
- The previous result makes the case that SST changes do not necessarily need to be conveyed by deep unstable boundary layers to affect the whole troposphere.
- Rotation effects make the extra-tropical atmosphere sensitive to surface boundaries (e.g., Taylor columns, the Eady baroclinic instability problem, etc)
- Intuition based on non rotating fluid (and maybe the Tropics) might be misleading.

SST influence in unstable boundary layer conditions (e.g., Gulf Stream)

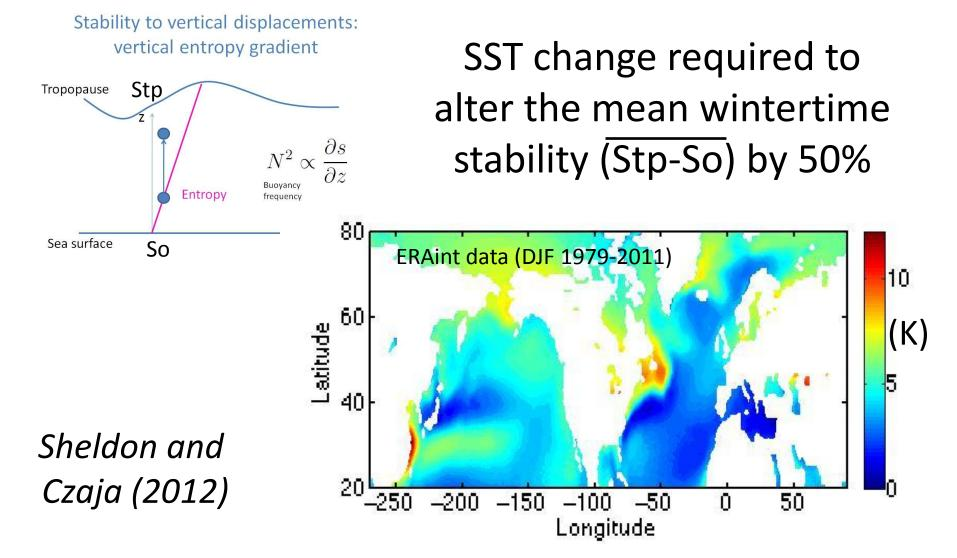




Fraction of wintertime days with (Stp-So < 0) in color & time mean SST



SST influence in unstable boundary layer conditions (e.g., Gulf Stream)



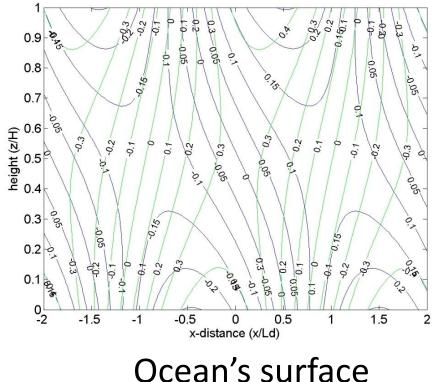
Thermal damping of the storm track

- Baroclinic growth arises as an unstable interaction between upper and lower level "boundary waves"
- If the lower boundary wave is damped, this interaction is made less efficient
- The large heat capacity of the ocean drives low level damping through air-sea heat fluxes

(Hoskins, ~1978)

Perturbation pressure & temperature for the most unstable Eady mode

Tropopause



Thermal damping of the storm track

- Linear calculations suggest indeed that the storm-track is sensitive to the magnitude of surface thermal damping
- Storms' wavelength and period increase with surface damping

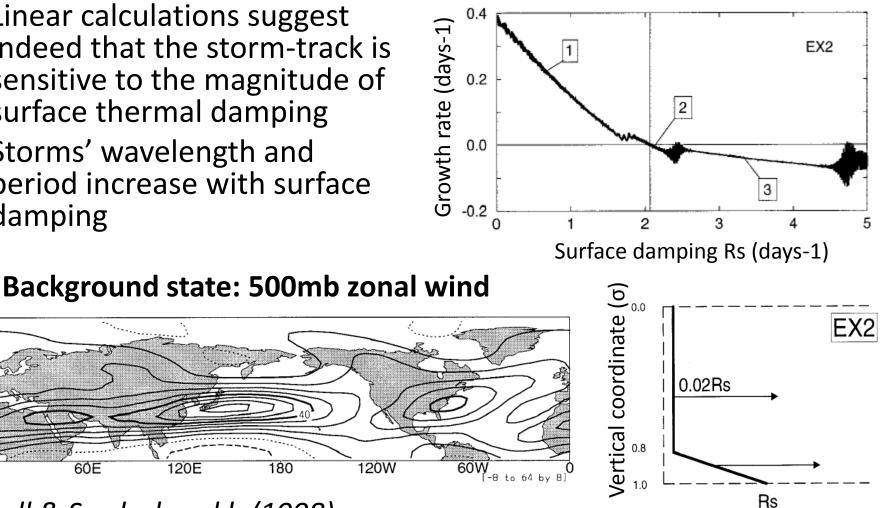
90N

60N

30N

0

Modal growth vs surface damping



Hall & Sardeshmukh (1998)

120E

60E

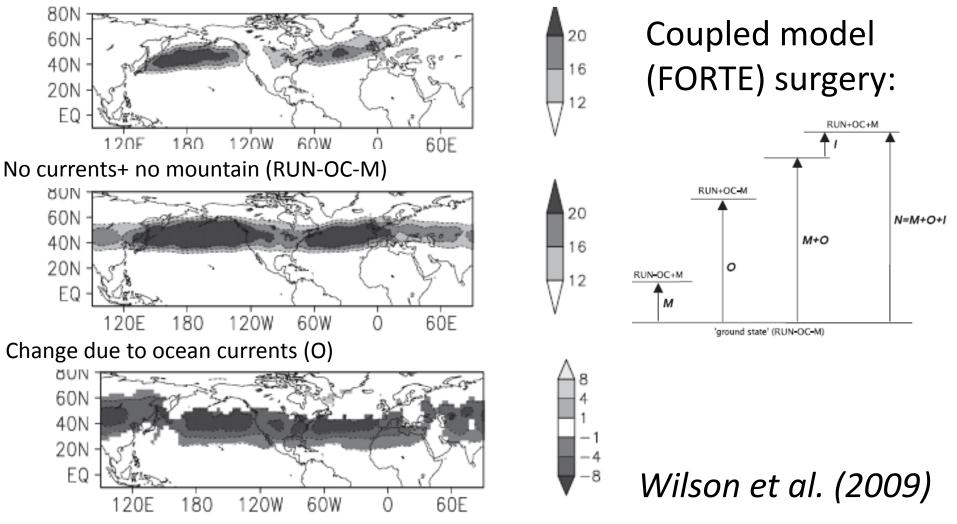
180

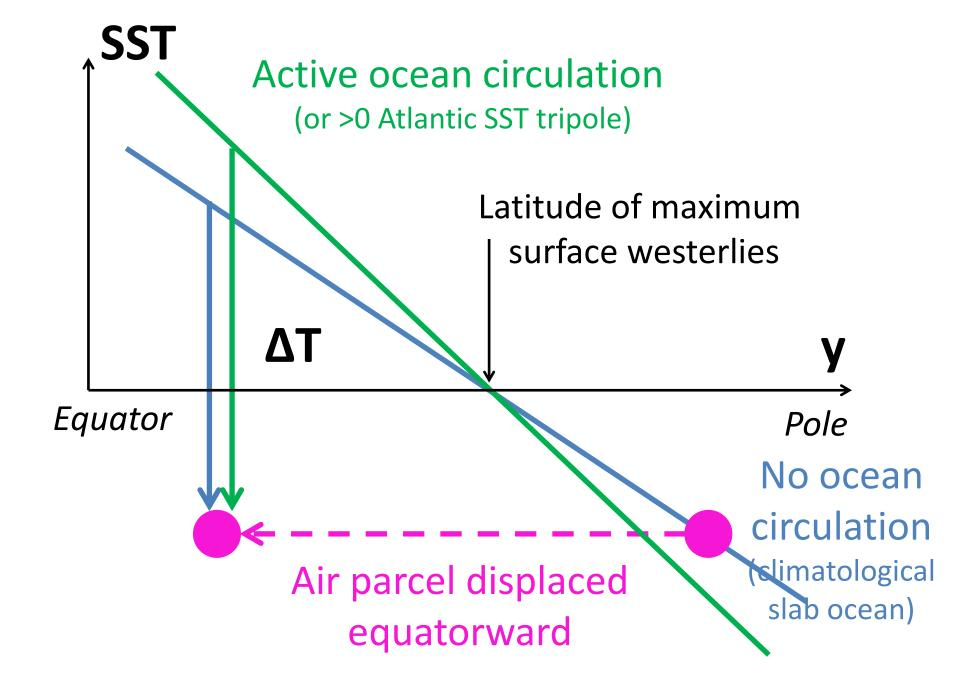
120W

Thermal damping of the storm track

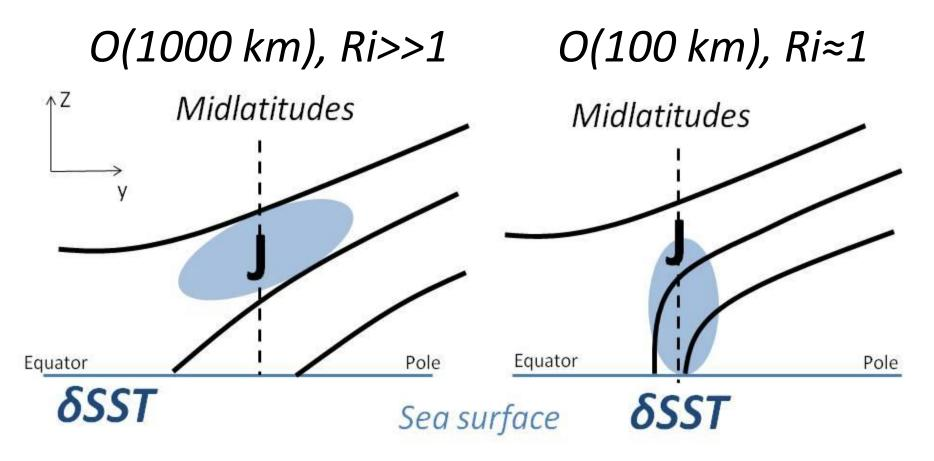
V'T' at 750mb

Currents+Mountain (RUN+OC+M)

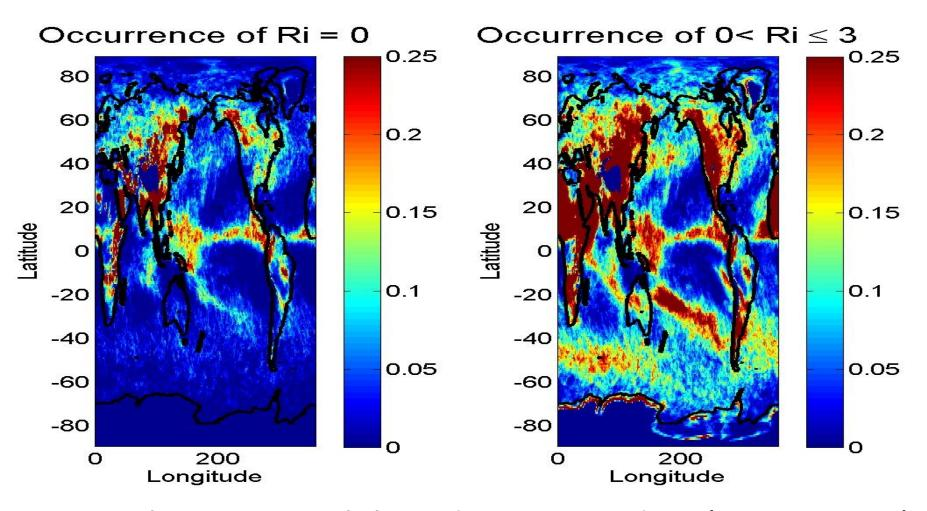




Part 3: Frontal ocean – atmosphere coupling



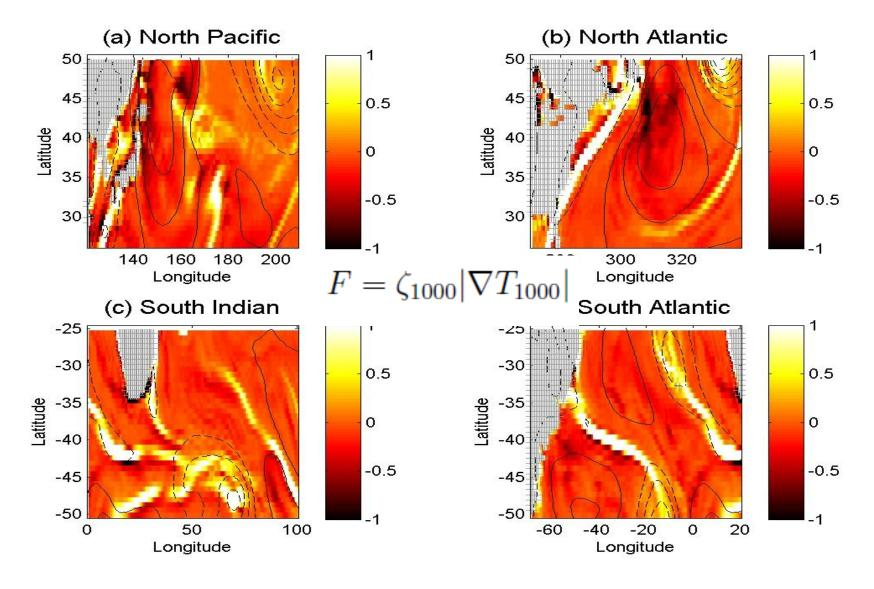
Low Ri processes are as frequent in the extratropics than convection is at low latitudes



Analysis at 700mb based on ERAint data (DJF 2003-04)

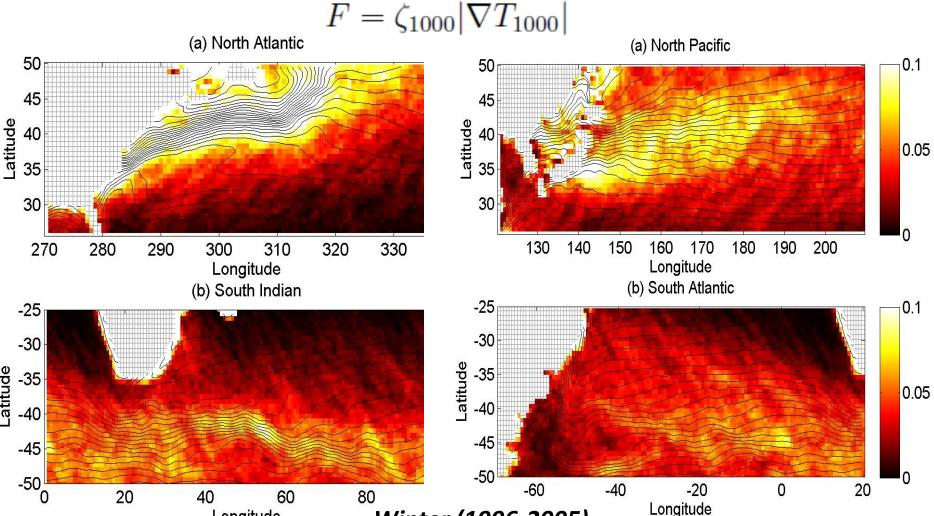
A simple diagnostic for fronts

Snapshot on a given winter day : normalized F (colour) & SLP anomaly (ci=5mb)



A simple diagnostic for fronts

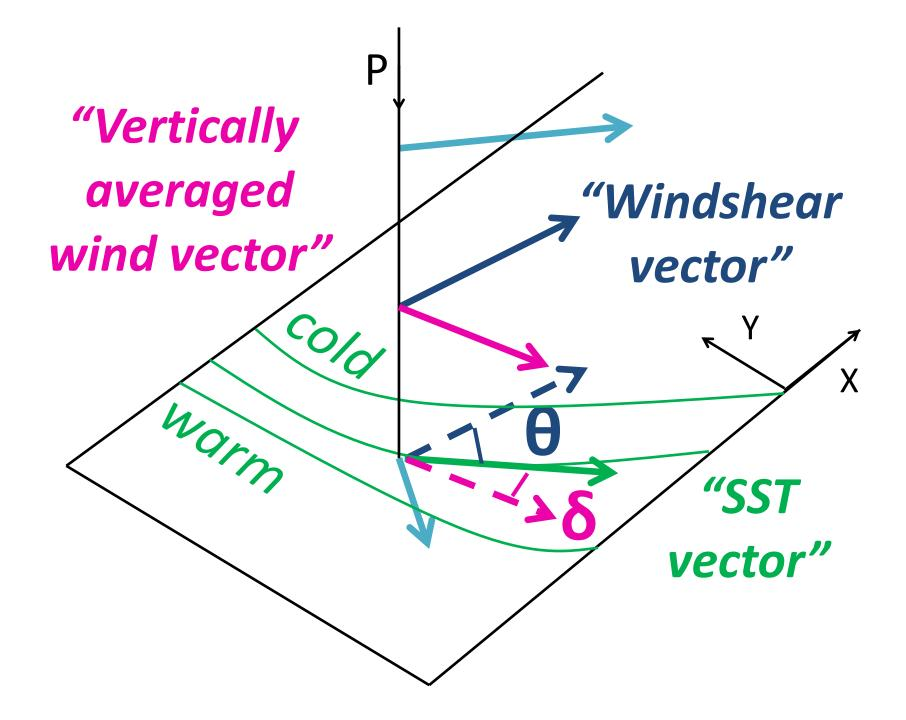
Frequency of occurrences F>1 (colour) and mean SST (ci=1K)

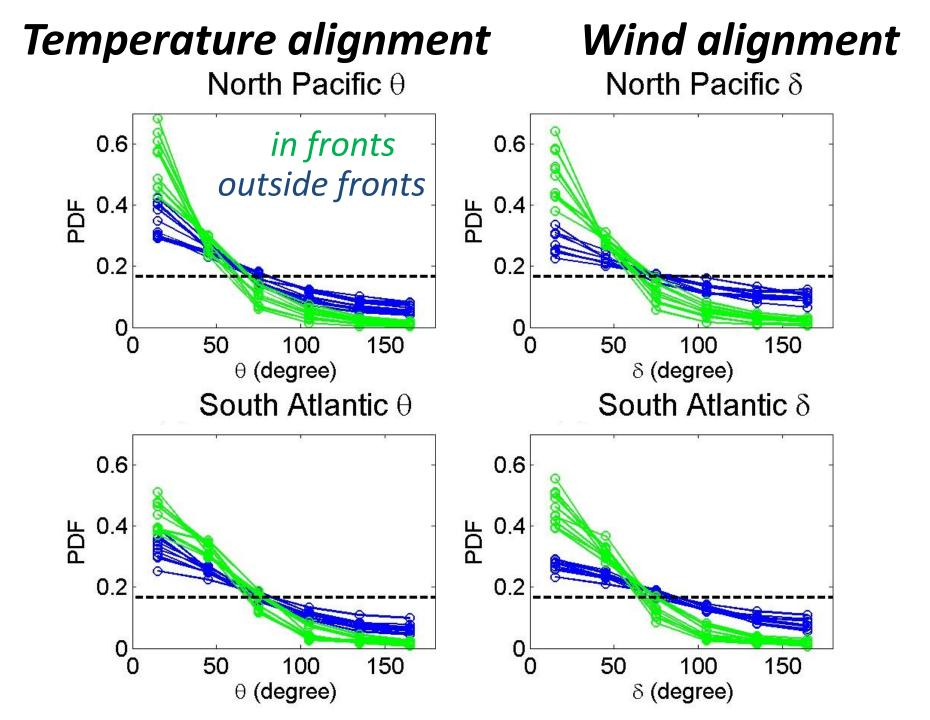


Latitude

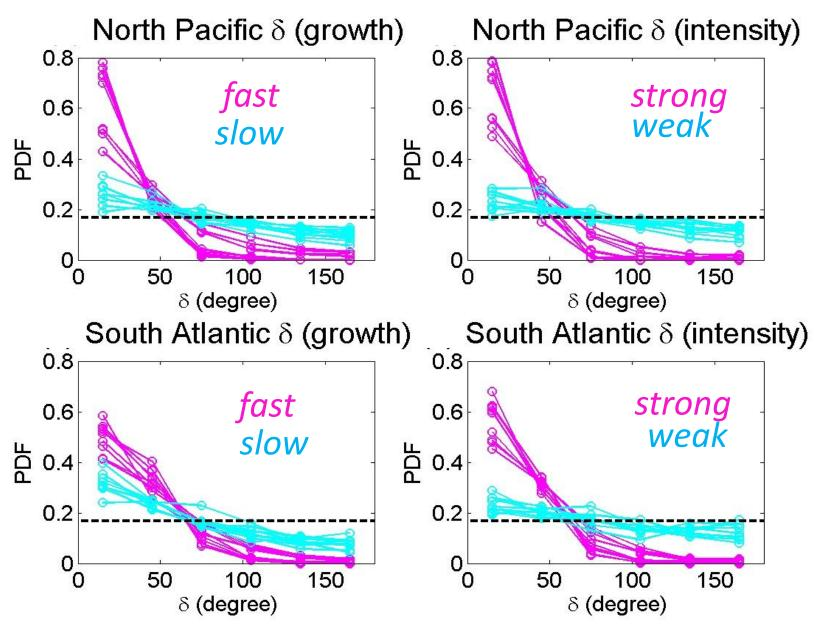
Winter (1996-2005)

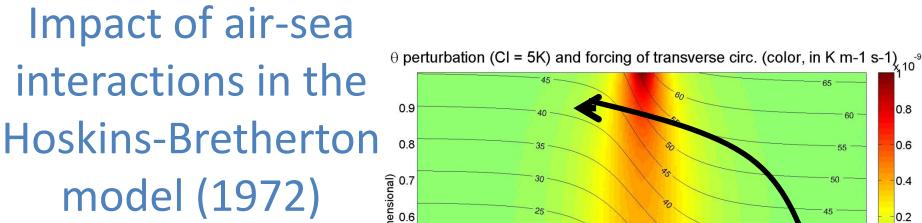
Longitude





Steering of fronts by SST contours





8

6

2

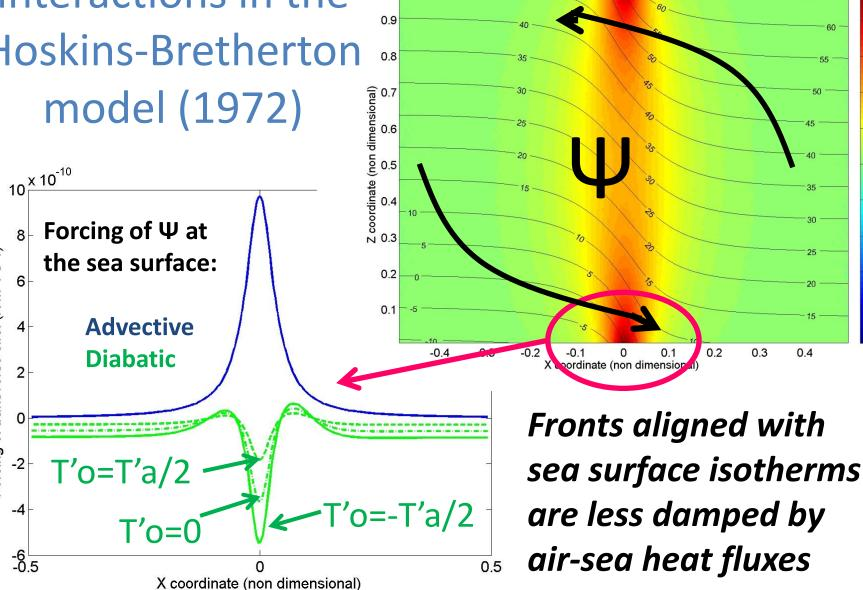
0

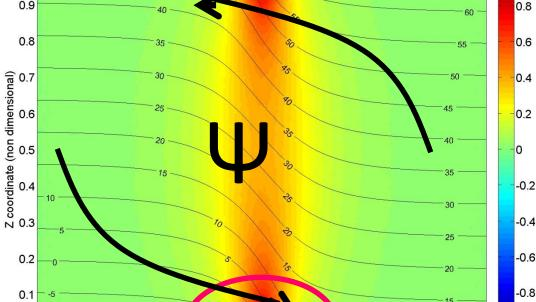
-2

-4

-6 -0.5

Forcing of transverse circ. (K m-1 s-1)



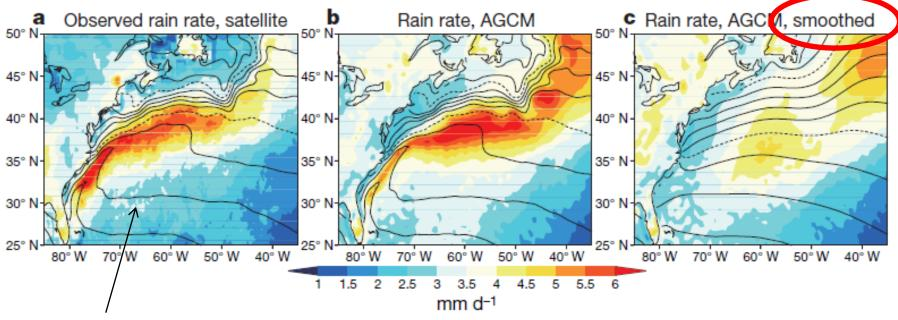


Application: Minobe's (2008) simulations

Observations (TRMM satellite)

Model

("Earth's simulator" T239, L48)



Sea surface temperature (contours, CI=2K)

Annual mean rainfall (colour, mm per day)

Conclusion

- An exciting time to work on extra-tropical air sea interactions.
- New mechanisms of coupling / actual oceanic impacts are studied / found in "old models" (moving away from wave mean flow interaction).
- New parameterizations/idealized model studies are needed to capture air-sea interactions occurring over atmospheric fronts.