

From Integrated to Object-Oriented

Yannick Trémolet and Mike Fisher

ECMWF

3 October 2012

Thanks to many people who have contributed to the project: Tomas Wilhelmsson, Deborah Salmond, John Hague, George Mozdzynski, Alan Geer, Anne Fouilloux, Mats Hamrud, code reviewers...



4D-Var and Scalability

- The current implementation of 4D-Var is not scalable enough for the future.
- The code can be optimized routine by routine to increase scalability only up to a certain point.
- Significant leaps in the level of available parallelism can only be achieved through scientific progress in the formulation of the problem and minimization algorithms.
- The IFS is not flexible enough to test such ideas.



Code Design

- Since the IFS was designed, in the late 1980's, the software industry has progessed tremendously.
- We are not the only ones who want a code that is flexible, efficient and reliable.
- The technique that has emerged to answer these needs is called object-oriented programming.
- We are using the latest hardware technology, we should also be looking at recent mature software development technology.
- We have started to re-design our system using this technology in the Object-Oriented Prediction System (OOPS).

- Organize programs around the data, not the algorithms.
- An object is:
 - Data,
 - Methods that act on the data.
- There is no access to the data other than through the defined methods.



- Organize programs around the data, not the algorithms.
- An object is:
 - Data,
 - Methods that act on the data.
- There is no access to the data other than through the defined methods.
- Example: Atmospheric state
 - Data
 - ★ Spectral,
 - * Grid-point (on various types of grid).
 - Methods:
 - ★ Read and write,
 - * Interpolate (to points or change resolution),
 - ★ Move forward in time (forecast).



- Organize programs around the data, not the algorithms.
- An object is:
 - Data,
 - Methods that act on the data.
- There is no access to the data other than through the defined methods.
- Example: Atmospheric state

- Methods:
 - ★ Read and write,
 - * Interpolate (to points or change resolution),
 - ★ Move forward in time (forecast).



- Organize programs around the data, not the algorithms.
- An object is:
 - Data,
 - Methods that act on the data.
- There is no access to the data other than through the defined methods.
- Example: Atmospheric state

- Methods:
 - ★ Read and write,
 - * Interpolate (to points or change resolution),
 - * Move forward in time (forecast).
- Looking at the methods, notice that "Atmospheric" can be replaced by "Oceanic" or any other system of interest.
- One object can be replaced by another: OO encourages abstraction.

- Organize programs around the data, not the algorithms.
- An object is:
 - Data,
 - Methods that act on the data.
- There is no access to the data other than through the defined methods.
- Example: Atmospheric state

- Methods:
 - ★ Read and write,
 - * Interpolate (to points or change resolution),
 - * Move forward in time (forecast).
- Looking at the methods, notice that "Atmospheric" can be replaced by "Oceanic" or any other system of interest.
- One object can be replaced by another: OO encourages abstraction.
- There is much more to OO programming...

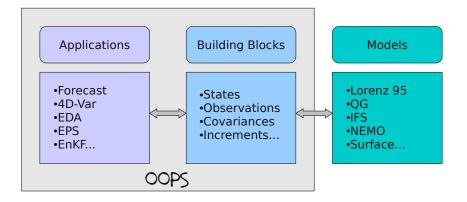
OOPS Design Principles



- The problem can be broken into manageable pieces:
 - Data assimilation (or ensemble prediction) can be described without knowing the specifics of a model or observations.
 - Minimisation algorithms can be written without knowing the details of the matrices and vectors involved.
- All aspects exist but scientists focus on one aspect at a time.
- The code should reflect this: problems that are orthogonal to each other should be in independent parts of the code.
 - ► The alternatives are code duplication or ever more complex IF statements.
- OOPS starts by applying these principles at the highest level.

What is OOPS?





- The high levels Applications use abstract building blocks.
- The Models implement the building blocks.
- OOPS is independent of the Model being driven.

OOPS Design



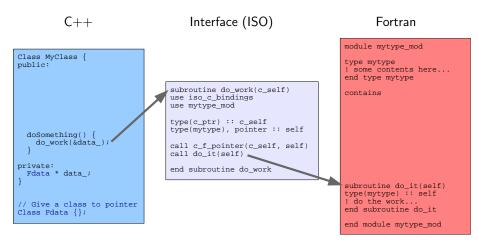
- OOPS is independent of the model being driven.
- Flexibility (including yet unknown future development) requires that this goes both ways.
- The Models do not know about the high level algorithm currently being run:
 - All actions are driven by OOPS,
 - All data, input and output, is passed by arguments.
- Models interfaces must be general enough to cater for all cases, and detailed enough to be able to perform the required actions.
 - Abstraction.

From IFS to OOPS



- The high level (object-oriented) code is implemented in C++.
- A model can be written in any language as long as:
 - ► It provides an interface to the abstract C++ building blocks.
 - It does what it says on the tin (and nothing else).
- The IFS "model" will be re-used and remain in Fortran.
 - Capitalize on many years of investment in the code.
 - Fortran is a good language for numerical code.
- All data is progressively moved from modules (global variables) to argument lists:
 - Encapsulation in derived types.
- The result is self-contained parts of the IFS that can be used by OOPS.
 - The Fortran code called by OOPS can still be called from within the IFS.
 - No divergence of code or blocking points.

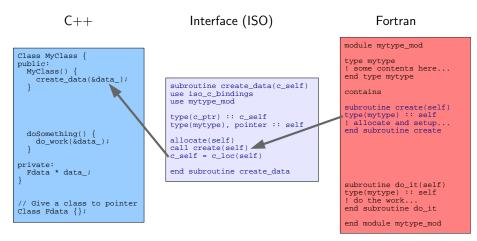
Encapsulating Fortran Code in C++ Classes





Encapsulating Fortran Code in C++ Classes





• No static variable of type mytype is declared in the module!

Encapsulating Fortran Code in C++ Classes



C++	Interface (ISO)	Fortran
<pre>Class MyClass { public: MyClass() { create_data(&data_); } -Myclass() { delete_data(&data_); } do_work(&data_); } private: Fdata * data_; } // Give a class to pointer Class Fdata {};</pre>	<pre>subroutine do_work(c_self) use iso_c_bindings use mytype_mod type(c_ptr) :: c_self type(mytype), pointer :: self call c_f_pointer(c_self, self) call do_it(self) end subroutine do_work</pre>	<pre>module mytype_mod type mytype ! some contents here end type mytype contains subroutine create(self) type(mytype) :: self ! allocate and setup end subroutine delete(self) type(mytype) :: self ! deallocate end subroutine delete subroutine do_it(self) type(mytype) :: self ! do the work end subroutine do_it end module mytype_mod</pre>

- No static variable of type mytype is declared in the module!
- The Fortran module does not know about C++: it is fully usable in the rest of the Fortran code.

OOPS Granularity

CECMWF

- OOPS requires the definition of a small number of classes:
 - In model space:
 - 1. State
 - 2. Increment
 - 3. ErrorCovariance
 - 4. Trajectory
 - In observation space:
 - 5. ObsOperator
 - 6. ObsTraj
 - 7. ObsVector
 - To make the link:
 - 8. LocalModelValues
 - 9. Locations
- This leads to less than 100 methods (Fortran interfaces) to be implemented.
- Observation and model errors (biases) will be added.



Fortran and C++

- If Fortran modules implement C++ classes, can we implement these modules and stay in Fortran?
- Most of the work for going from IFS to OOPS is in implementing the Fortran modules.
- It brings only a fraction of the benefits:
 - No polymorphism:
 C++ has run-time (inheritance) and compile-time (templates) polymorphism,
 Fortran derived types cannot be substituted one for another.
 - No unit testing:

 $C{++}$ (and OO languages) have support for automated testing of classes.

- Old (bad) habits would remain...
- A large fraction of the work on the C++ side is already done.

OOPS Status



- OOPS is working and is being used for scientific studies:
 - ▶ 3D-Var, 4D-Var, weak-constraint 4D-Var with Lorenz 95 and QG models.
 - 3D-Var with IFS (AMSU-A only).
- Most of the work is in refactoring the Fortran code (in Fortran).
 - ▶ 10+ person-years out of 12 to 13 person-years in total for the project.
 - ► The rest is training, coordination and C++ development.
- Refactored Fortran code will be easier to maintain.
- OOPS is small but brings very high flexibility while maintaining efficiency.
- OOPS prepares us for scalability improvements and future scientific developments.