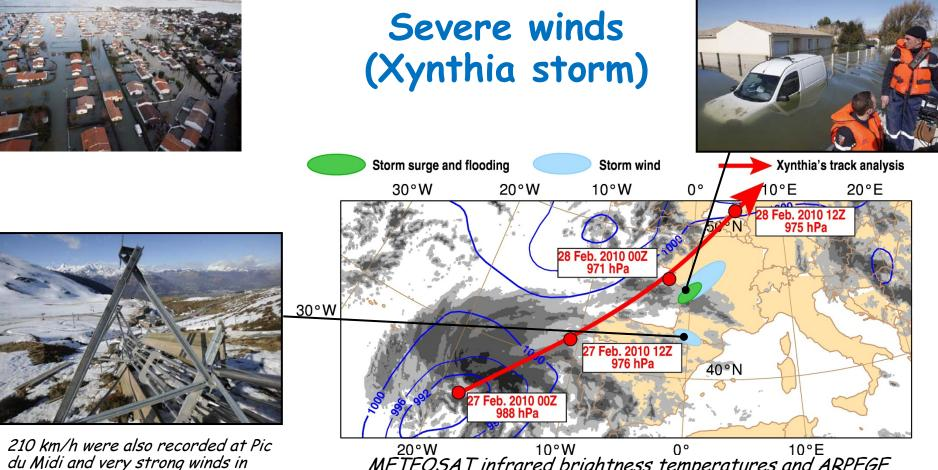
# Convective-scale and short-range predictability of high-impact weather events

O. Nuissier et al. CNRM-GAME (Météo-France & CNRS)

ECMWF Annual Seminar, 9 Sept. 2010, Reading, England





METEOSAT infrared brightness temperatures and ARPEGE analysis in terms of MSLP (blue) 27 Feb. 2010 at 00 UTC

<u>Triggering ingredients for explosive cyclogenesis</u>: - Strong baroclinicity induced by a strong upperlevel jet.

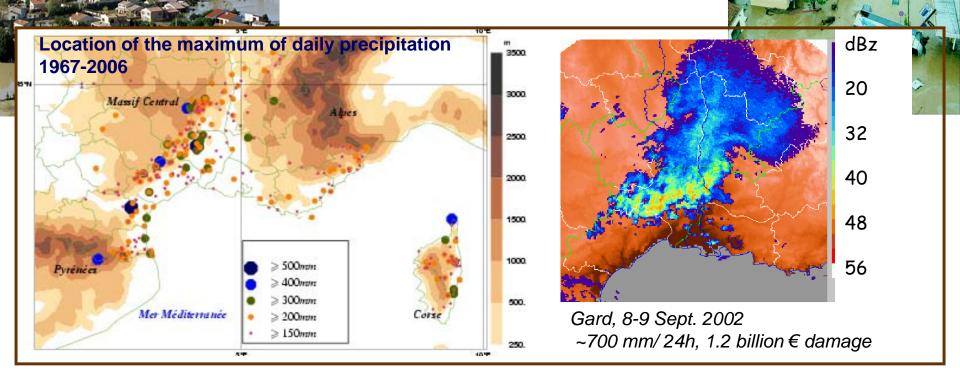
the Pyrenees valleys

- Existence of a low-level anomaly (PV / Potential temperature) interacting with the upper-level jet .

Xynthia caused numerous damages and killed at least 60 people in Europe, with the hardest hit in France

Wernli et al, 2002; Gilet et al., 2009; Rivière et al., 2010

### Heavy Precipitation



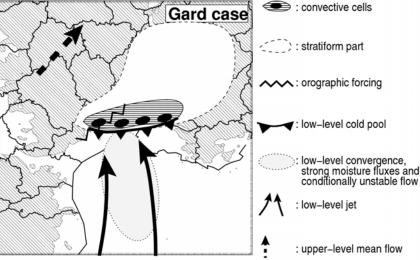
<u>Favoring conditions for "Cevenol" MCS</u>: -a slow-evolving synoptic environment; -a mesoscale unstable and moist low-level S-SE flow impinging the Massif Central, sometimes converging over the sea.

- 11 th th

\$ 75

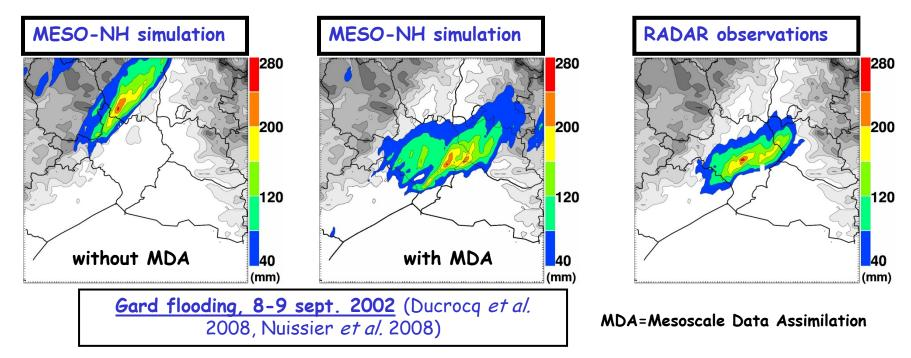
Gard'02: in addition, a low-level cold pool produced by the MCS itself, blocked in the Rhône valley and forcing the low-level flow lifting.

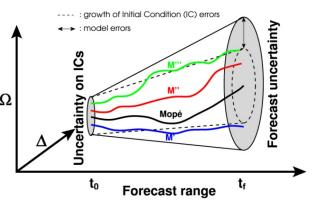
Nuissier et al, 2008; Ducrocq et al, 2008



### Sensitivity of high-resolution forecasts

#### Strong sensitivity in terms of QPFs with non-hydrostatic fine-scale numerical models





Lorenz 1963:

 the chaotic nature of the atmospheric dynamics leads to the unavoidable uncertainty on Numerical Weather Prediction

 forecast error would grow faster at smaller scales when the initial state estimate are improved

– therefore, increasingly rapid error growth  $\rightarrow$  inherent finite limit to the predictability

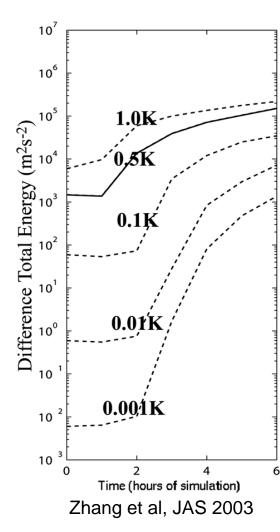
### Convective-scale predictability: scientific issues

 Major results from Hohenegger et al., Zhang, Rotunno, Snyder et al.,...

- small errors grow faster (non-linear behaviour).
- errors amplify faster in high-resolution convection-resolving simulations.
- moist convection is the primary mechanism for forecast error growth at small scale.
- Mesoscale data assimilation can lead to improved and more realistic forecasts → however we need to assess the convective-scale predictability
- ensemble technique is well established at synoptic-scale, but suitable for convectionresolving scales?

Research works and dedicated methods are needed to assess the convective-scale predictability !!

- Quantify uncertainty sources at convective-scale
- Initial perturbation generation ?
- Study the propagation of uncertainties in the hydrometeorological forecasts.



### Outlines

- Motivations and scientific issues
- Impacts of model parameterizations
  - Sensitivity to physical processes and dynamics
  - Case studies with AROME and Meso-NH models
- Impacts of meso-scale initial conditions
  - Assimilation of radar data (Doppler velocities and reflectivities)
  - Case studies with AROME model
- EPS approach for hydrometeorological forecasts
  - Probabilistic evaluation
  - Case studies with AROME and ISBA-TOPMODEL
  - Link with the HyMeX program
- Synthesis and future plans

### Outlines

- Motivations and scientific issues
- Impacts of model parameterizations
  - Sensitivity to physical processes and dynamics
  - Case studies with AROME and Meso-NH models
- Impacts of meso-scale initial conditions
  - Assimilation of radar data (Doppler velocities and reflectivities)
  - Case studies with AROME model
- EPS approach for hydrometeorological forecasts
  - Probabilistic evaluation
  - Case studies with AROME and ISBA-TOPMODEL
  - Link with the HyMeX program
- Synthesis and future plans

### The non-hydrostatic numerical tools at Météo-France

AROME and Meso-NH are the two non-hydrostatic mesoscale numerical models developped and used at Météo-France, either in a research mode or for operations, or both.

Some basic characteristics include:

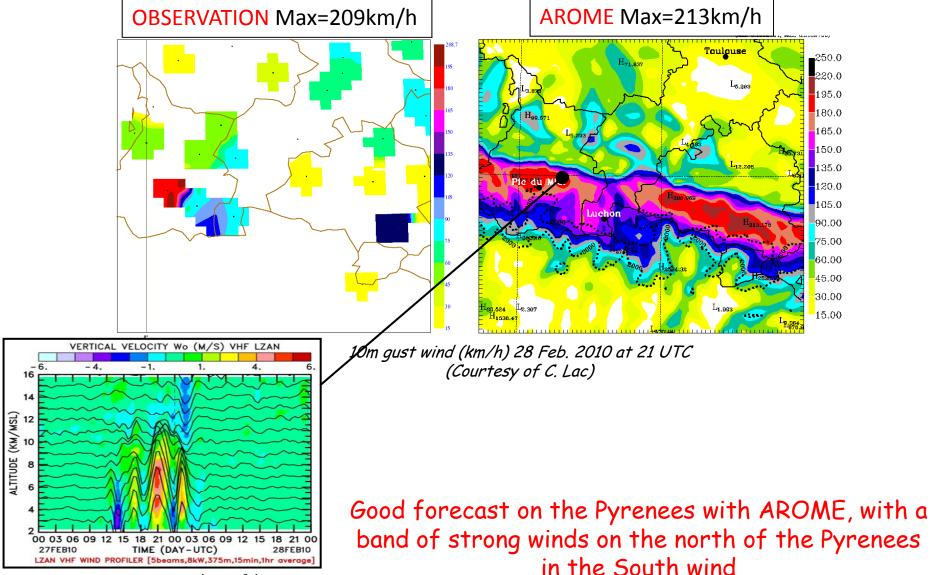
Model	Resolution / Vertical levels	Equations / Temporal scheme	Grid
AROME	2.5 km / 60 lev.	Semi-implicit / <b>Semi-Lagrangian</b>	spectral
Meso-NH	LES → large-scale	<b>Eulerian anelastic</b> / Explicit « leapfrog »	Grid point

Both models share the same physics package including among others:

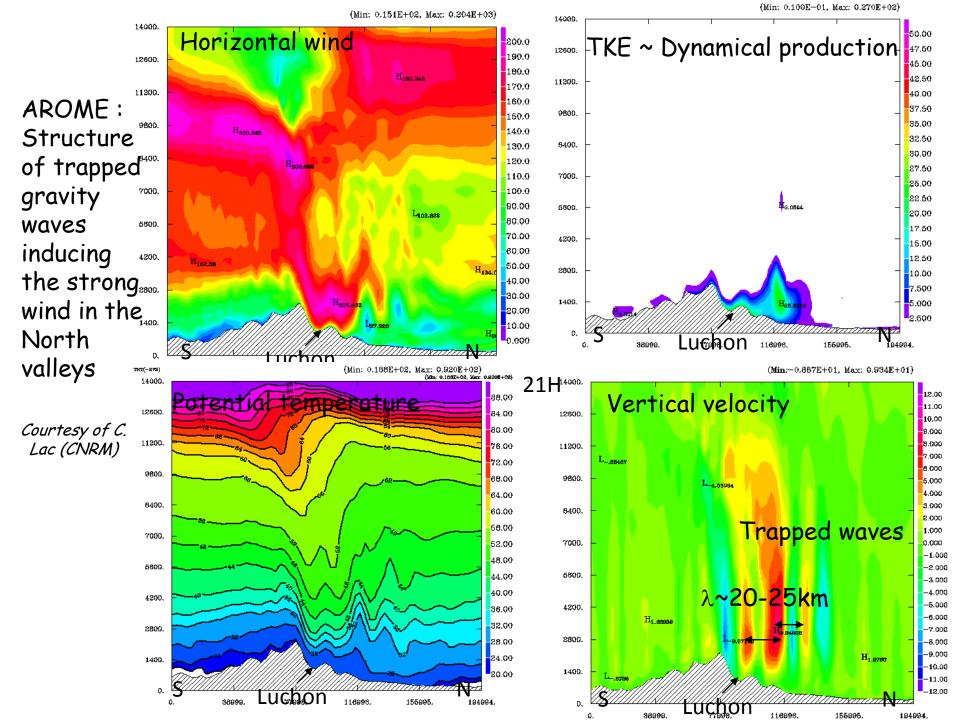
- a bulk microphysical scheme (*Caniaux et al., 1994 ; Pinty and Jabouille, 1998*) governing the equations of 6 prognostic water variables : water vapour, cloud water, rainwater, primary ice, graupel and snow.

- The turbulence parameterization modelises the three-dimensional turbulent fluxes based on a 1.5-order closure (*Cuxart et al., 2000*)





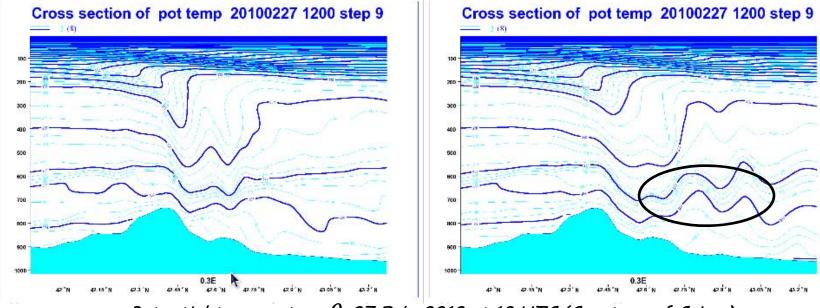
Lannemezan wind profiler shows a structure of trapped gravity waves



### Sensitivity to dynamics : hydrostatic vs. non-hydrostatic

NON HYDROSTATIC

#### HYDROSTATIC

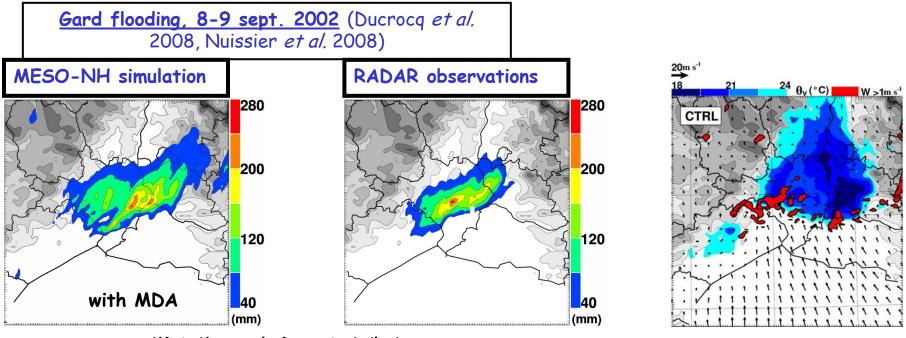


Potential temperature heta 27 Feb. 2010 at 10 UTC (Courtesy of C. Lac)

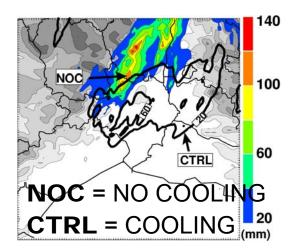
The structure of low level trapped waves is only reproduced with the non hydrostatic assumption.

In Hydrostatic, wind in the north valleys is weaker (80 km/h instead of 120 km/h): Positive impact of the NON HYDROSTATISM

### Sensitivity to microphysical processes



MDA=Mesoscale Data Assimilation



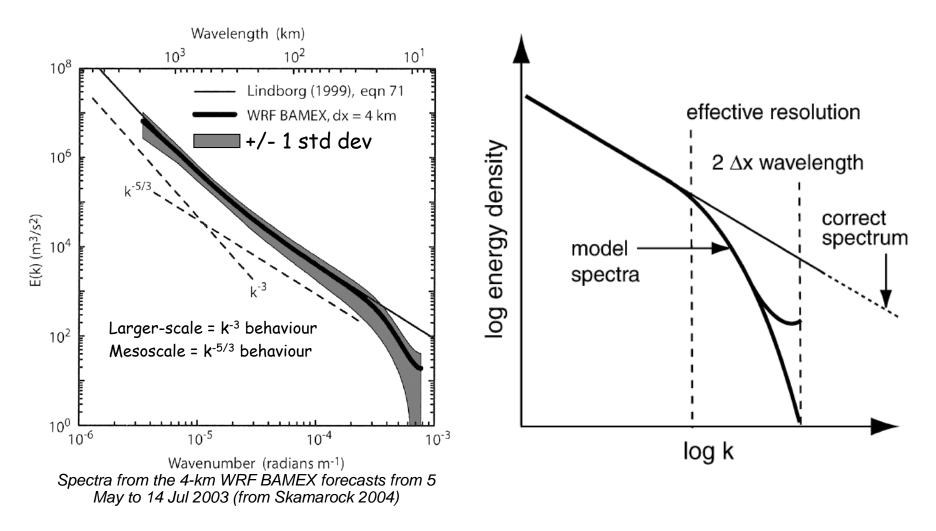
The low-level cold pool induced by rainfall evaporation play a role in blocking and forcing the warm and moist low-level jet to lift.

• The NOC experiment clearly shows that the simulated surface rainfall is significantly shifted northwards when cooling is removed.

### An other evaluation approach: kinetic energy spectra

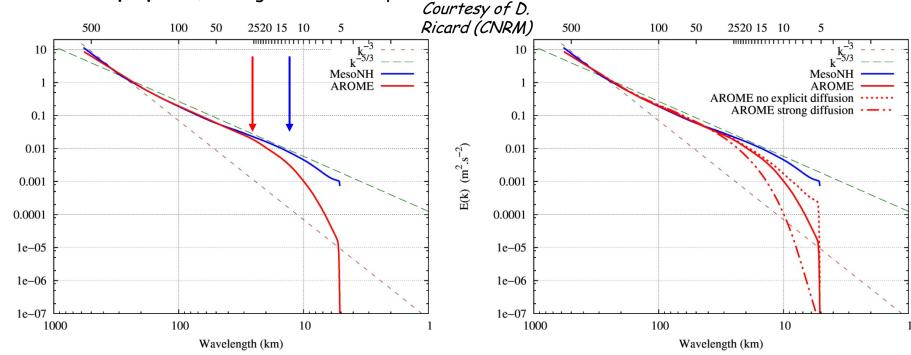
Spectral analysis is a powerful tool to evaluate mesoscale NWP models:

- ability of non-hydrostatic mesoscale models to reproduce kinetic energy spectra
- direct assessment of the true resolution (effective) of NWP models



### Impact of diffusion

Example of comparison between AROME and Meso-NH spectra for convective cells over plain in the free troposphere, averaged over a 4-h period.



 $E(k) (m^2.s^{-2})$ 

• The effective resolution for Meso-NH is finer about 5-6  $\Delta x$  ( $\Delta x$ =2.5 km). Moreover the slope of the spectral tail is steeper for AROME suggesting more dissipating effects.

• Removing explicit dissipation  $\rightarrow$  significant damping remains due to implicit diffusion of the SL scheme (red dotted line).

### Outlines

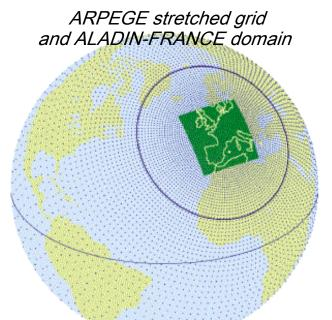
- Motivations and scientific issues
- Impacts of model parameterizations
  - Sensitivity to physical processes and dynamics
  - Case studies with AROME and Meso-NH models
- Impacts of meso-scale initial conditions
  - Assimilation of radar data (Doppler velocities and reflectivities)
  - Case studies with AROME model
- EPS approach for hydrometeorological forecasts
  - Probabilistic evaluation
  - Case studies with AROME and ISBA-TOPMODEL
  - Link with the HyMeX program
- Synthesis and future plans

## The AROME project (1)

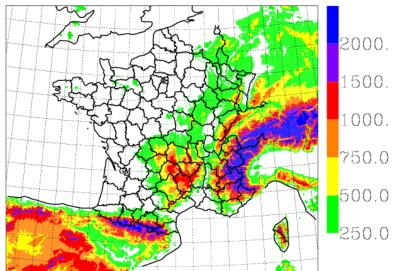
AROME model has completed the French NWP system since the end of 2008 :

- ARPEGE : global model (10 km over Europe)
- ALADIN-France : regional model (10km)
- AROME : meso scale model (2.5km)

Aim : to improve local meteorological forecasts of potentially dangerous convective events (storms, unexpected floods, wind bursts...) and lower tropospheric phenomena (wind, temperature, turbulence, visibility...).







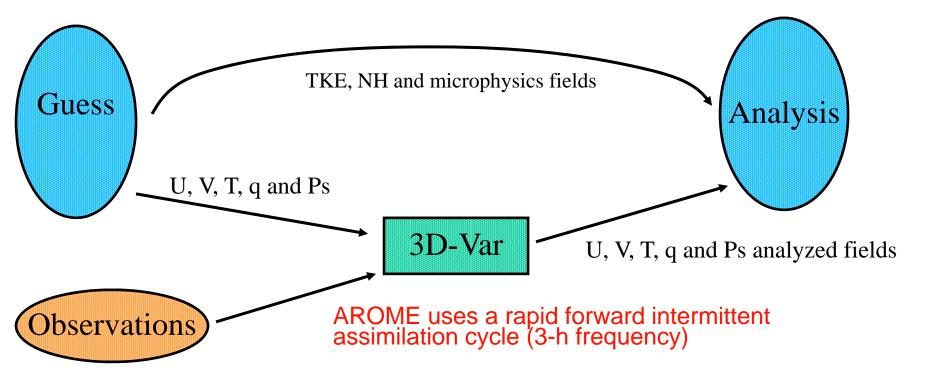
### The AROME project (2)

- Means : the AROME software merging research outcomes and operational progress (Seity *et al.*, 2010) :
  - physical package from the Meso-NH research model
  - Non-Hydrostatic version of ALADIN's dynamical core
  - Complete data assimilation system adapted from ALADIN's
- Benefits of the model: high horizontal resolution (2.5km), realistic representation of clouds, turbulence, surface interactions (mountains, cities, coasts, ...)
- Benefit of the assimilation : use of satellites at higher resolution, radars, regional network...

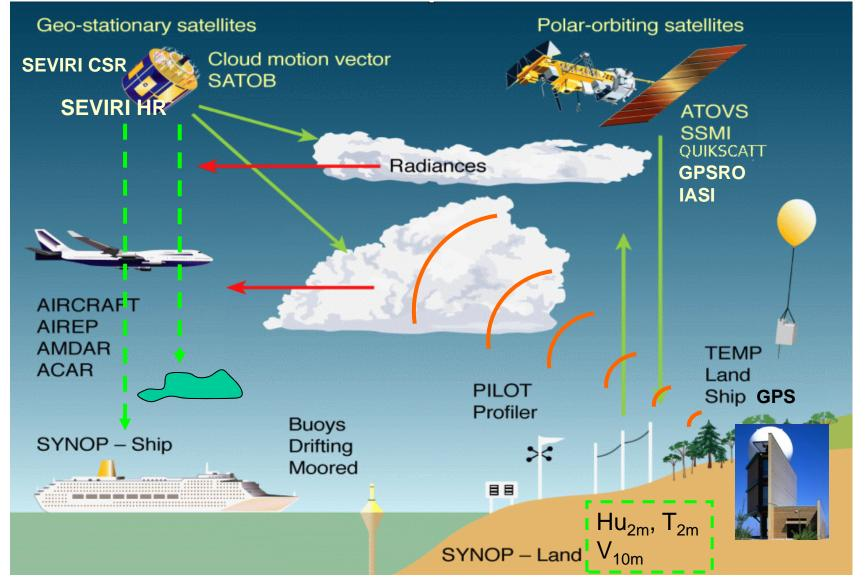
### The AROME 3D-Var assimilation scheme

**Control variable** : vorticity, divergence, temperature, specific humidity and surface pressure :

- U, v, T, q and P<sub>s</sub> are analysed at the model resolution (2.5 km)
- Other model fields (TKE, Non-hydrostatic and microphysics fields) are cycled from the previous AROME guess



### Assimilated data



**ARPEGE**  $\rightarrow$  **ALADIN** (SEVIRI HR instead of CSR, Hu<sub>2m</sub>, T<sub>2m</sub>, V<sub>10m</sub>)  $\rightarrow$  **AROME** (+ radars + more GPS)

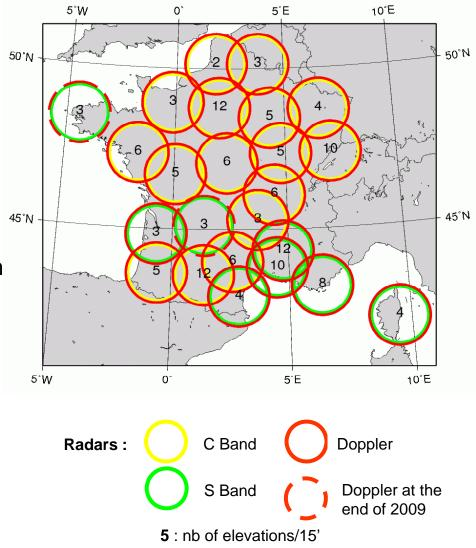
### Radar data in AROME

### The ARAMIS radar network

• 24 radars (incl.22 Doppler), performing between 2 and 12 PPIs/15'

### In AROME:

- Radial velocities of 15 Doppler radars currently assimilated operationally. The remaining 7 are often contaminated by non meteological targets, but should be included soon thanks to the use of new detection algorithm.
- **Reflectivity** of every radars assimilated operationally since April 2010.



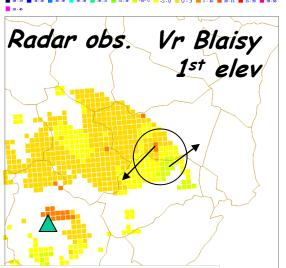
### Assimilation of radar data in AROME

- Assimilation of Doppler winds in AROME (*Montmerle and Faccani, 2009*):
  - Radar data are preprocessed before assimilation : (i) velocity dealiasing, (ii) removal of noise and unrealistic echoes, and (iii) data setup.
  - An observation operator (Salonen et al., 2003; Caumont et al., 2006) has been developed to simulate radial wind measurements from AROME.
  - Radial velocities are assimilated in the AROME 3D-Var scheme.
- Assimilation of reflectivities in AROME (*Caumont et al., 2010*)
  - Pseudo-observations are first retrieved from observed reflectivity vertical profiles through a unidimensional (1D) Bayesian retrieval.
  - An observation operator has been coded to simulate reflectivities from AROME.
  - Pseudo-observations of humidity are assimilated in the AROME 3D-Var scheme

## Impact of Doppler winds (1) ex: 2008/05/30 case

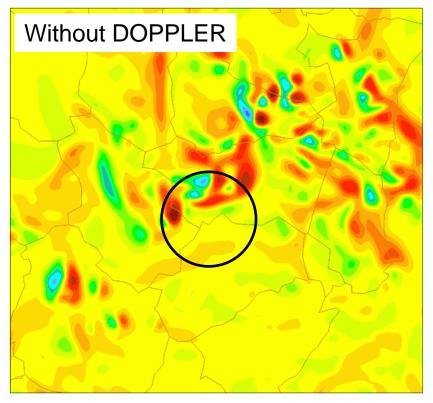
### Meso-vortex

Courtesy of T. Montmerle (CNRM)

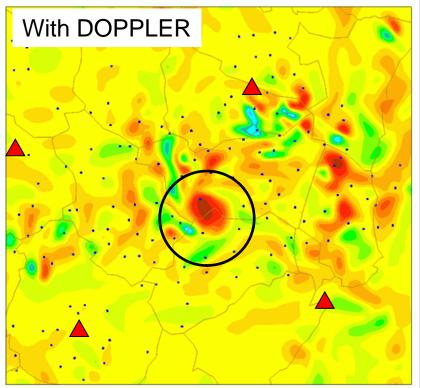


### Vorticity Analysis (600 hPa)

PARIS Analysis VT: Friday 30 May 2008 21 UTC 600hPa absolute vorticity




PARIS Analysis VT: Friday 30 May 2008 21 UTC 600hPa absolute vorticity

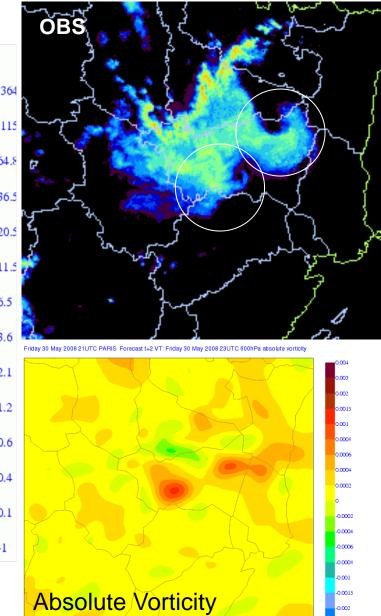


### Impact of Doppler winds (2) ex: 2008/05/30 case Meso-vortex

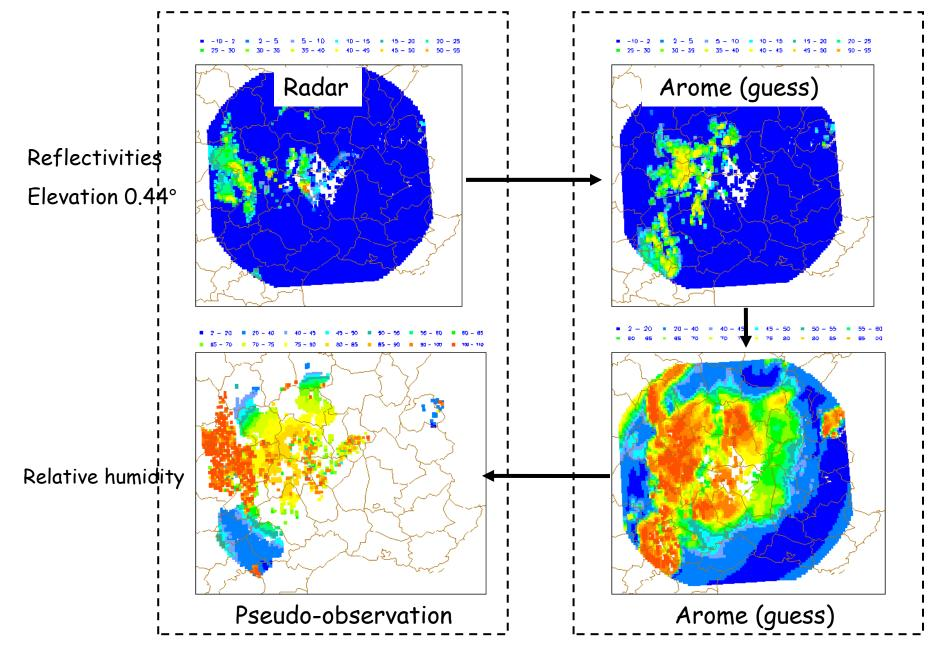
Courtesy of T. Montmerle (CNRM)



+ simulated reflectivity at 850 hPa

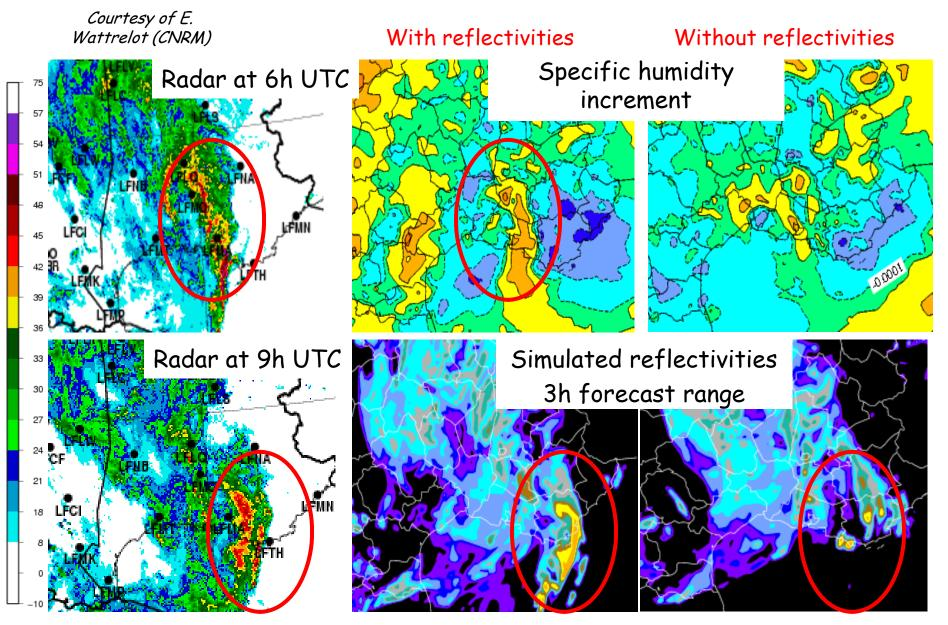


### Radar reflectivity assimilation: example of retrieval



### Impact of radar reflectivities

ex: 2008/10/08 case Convective line over Southeastern France



### Objective scores: comparisons to radiosondes

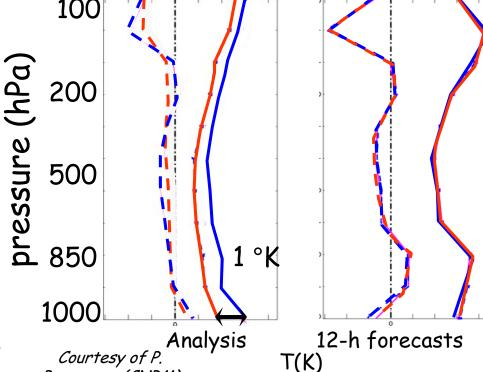
- Analysis from the AROME RUC compared to ALADIN analysis show an important reduction of Root Mean Square Error and Bias for all parameters all over the troposphere except for the humidity field around 200 hPa
- AROME 12-h forecasts initialized with an analysis from the AROME RUC and an ALADIN analysis (spin-up mode) seem very close compared to radiosonde.

rmse

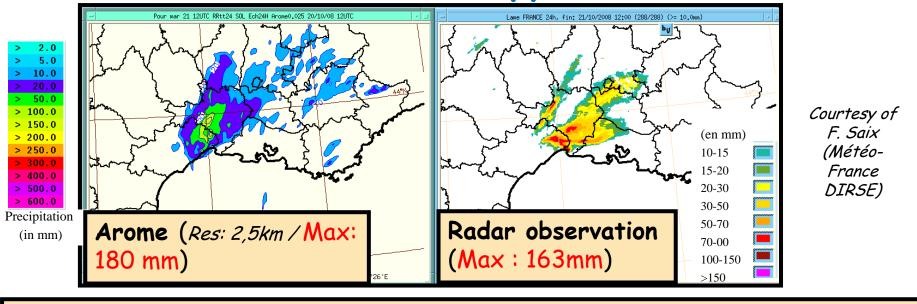
Brousseau (CNRM)

 $\Rightarrow$  the general benefit of the AROME analysis appears during the first 12-h forecast ranges, then lateral conditions mostly take over the model solution

> Vertical profiles of rmse and bias for temperature compared to radiosonde measurements Bias



## Why we need a cloud-resolving ensemble approach ?



24-h observed and simulated rainfall, from 20 oct. 2008 at 12h to 21 oct. 2008 at 12h

Cloud-resolving non-hydrostatic models are able to simulate very realistic features of heavy precipitation events (improvement of mesoscale initial conditions).

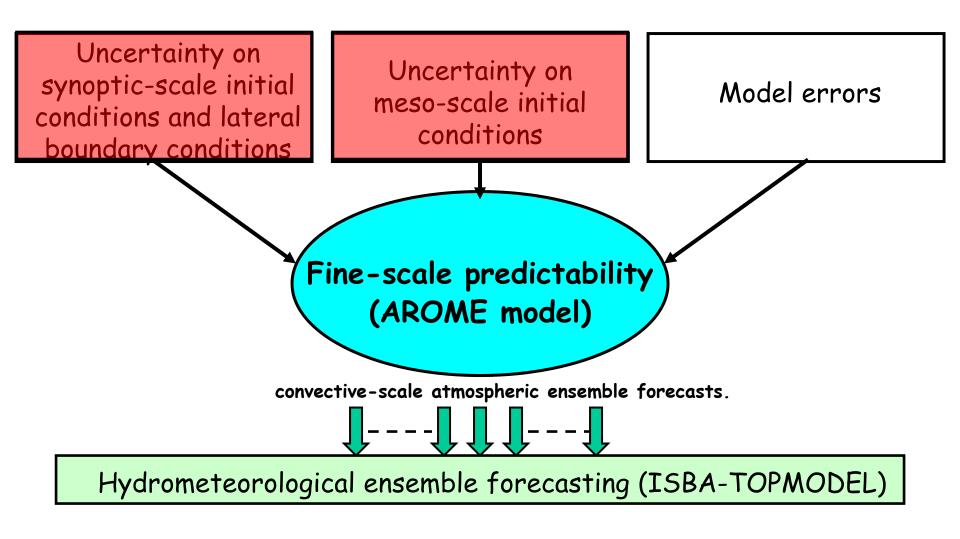
 However Quantitative Discharge Forecasts (QDFs) are very sensitive to QPFs, especially for small to medium catchments (~ 1000 km<sup>2</sup>).

Ensemble forecasts are one approach to quantify the uncertainty of hydrometeorological forecasts.

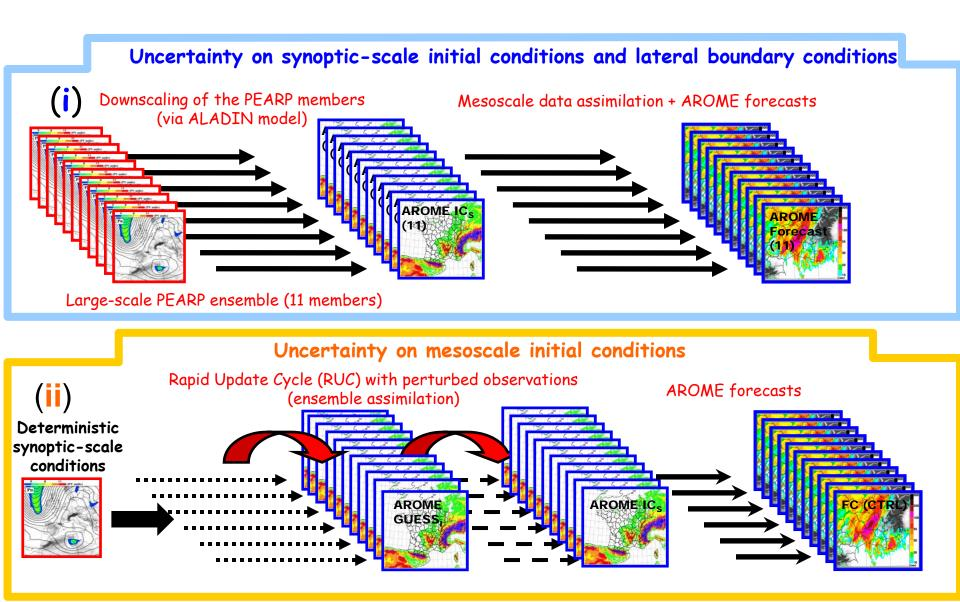
### Outlines

- Motivations and scientific issues
- Impacts of model parameterizations
  - Sensitivity to physical processes and dynamics
  - Case studies with AROME and Meso-NH models
- Impacts of meso-scale initial conditions
  - Assimilation of radar data (Doppler velocities and reflectivities)
  - Case studies with AROME model
- EPS approach for hydrometeorological forecasts
  - Probabilistic evaluation
  - Case studies with AROME and ISBA-TOPMODEL
  - Link with the HyMeX program
- Synthesis and future plans

### Convective-scale predictability of Mediterranean Heavy Precipitation Events: scientific issues



## Convective-scale predictability of HPEs with AROME model



### Experimental design characteristics of the experiments

Experiments	LBC	ALADIN	AROME
(nbr of members)	conditions	downscaling procedure	data assimilation
AROME-PEARP	PEARP EPS	Dynamical	Unperturbed
(11)		downscaling	obs.
AROME-PERTOBS (11)	ARPEGE deterministic forecast	Deterministic data assimilation cycle	CTRL →unpert. obs P1-P10 → pert. obs
AROME-COMB (11)	PEARP EPS	Dynamical downscaling	CTRL →unpert. obs P1-P10 → pert. obs

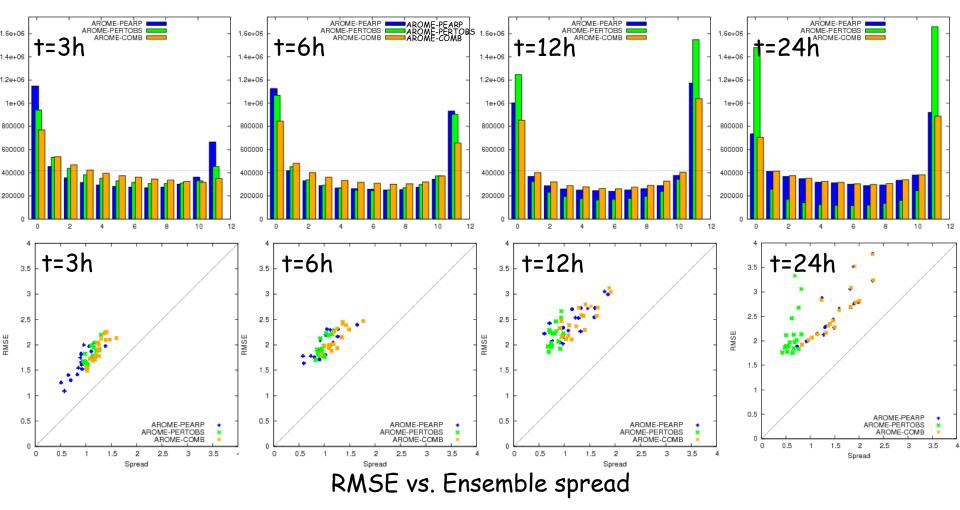
The impact of uncertainty on Lateral Boundary Conditions (LBCs) is assessed coupling AROME with a global EPS (PEARP). Convective-scale assimilation is also performed for each member.

Uncertainty on convective-scale Initial Conditions (Ics) is sampled through ensemble data assimilation technique (Berre *et al.*, 2006). Every observations are randomly perturbed, then assimilated in the AROME's 3D-Var assimilation scheme.

### Probabilistic evaluation

■ Evaluation period: 05/10/2008 → 05/11/2008

Rank histograms are shown for 925 hPa wind

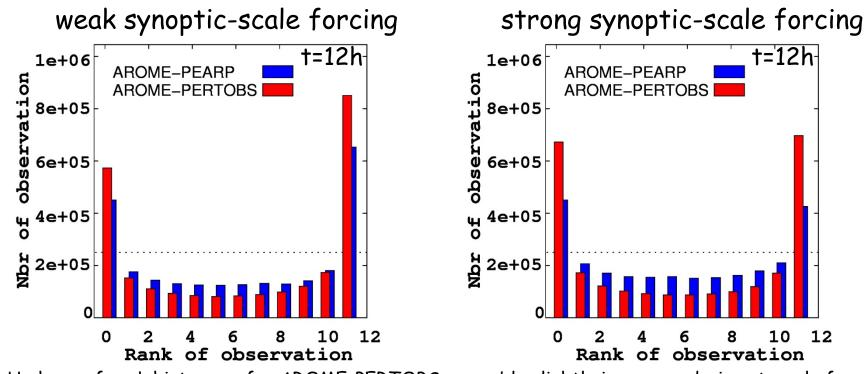


Results of this study are summarised in Vié et al., 2010 (submitted to Mon. Wea. Rev.)

## Sensitivity to synoptic-scale conditions

Days have been partitioned into two categories on the basis of the synoptic-scale pattern

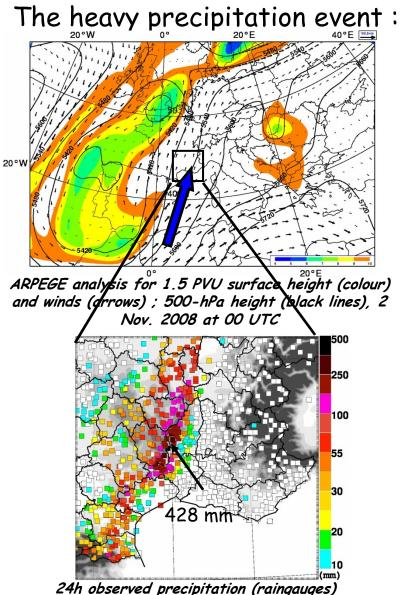
- Several parameters (Z, U, mean wind @ 500 hPa) are considered to partition days



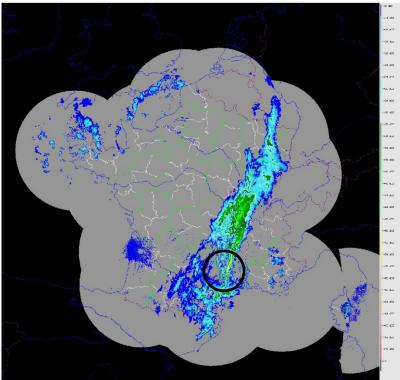
 The U-shape of rank histogram for AROME-PERTOBS ensemble slightly increases during strongly forced days.

• The AROME-PEARP ensemble performs better than AROME-PERTOBS during strongly forced days.

### A case study

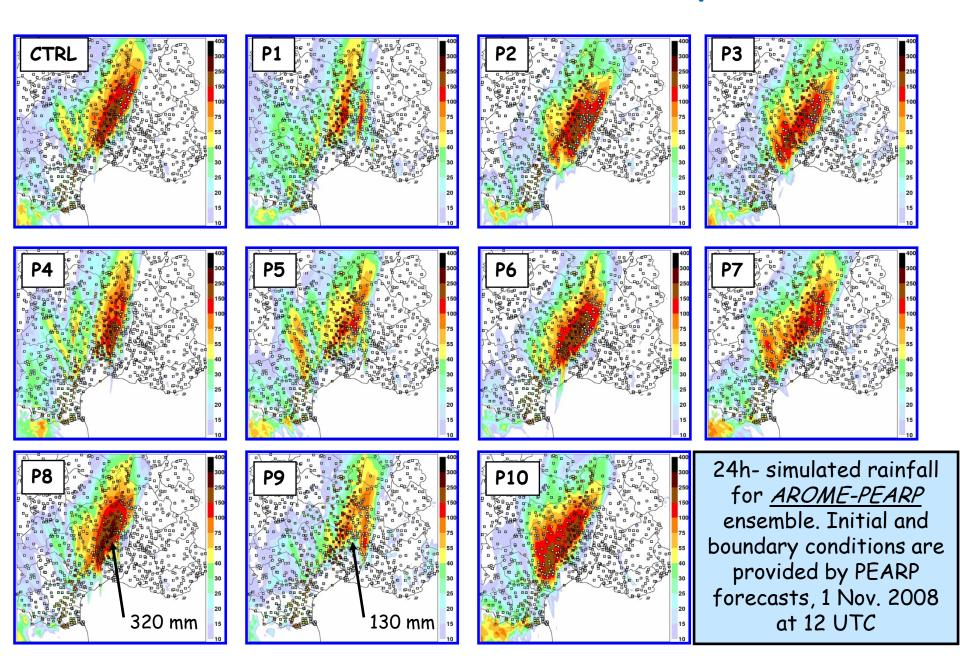


- From 1 Nov. 2008 00 UTC until 3 Nov. 2008 00 UTC
- MCS formed within the tail of a largerscale quasi-stationary front
- Max rainfall : 428 mm (Villefort, Lozère)

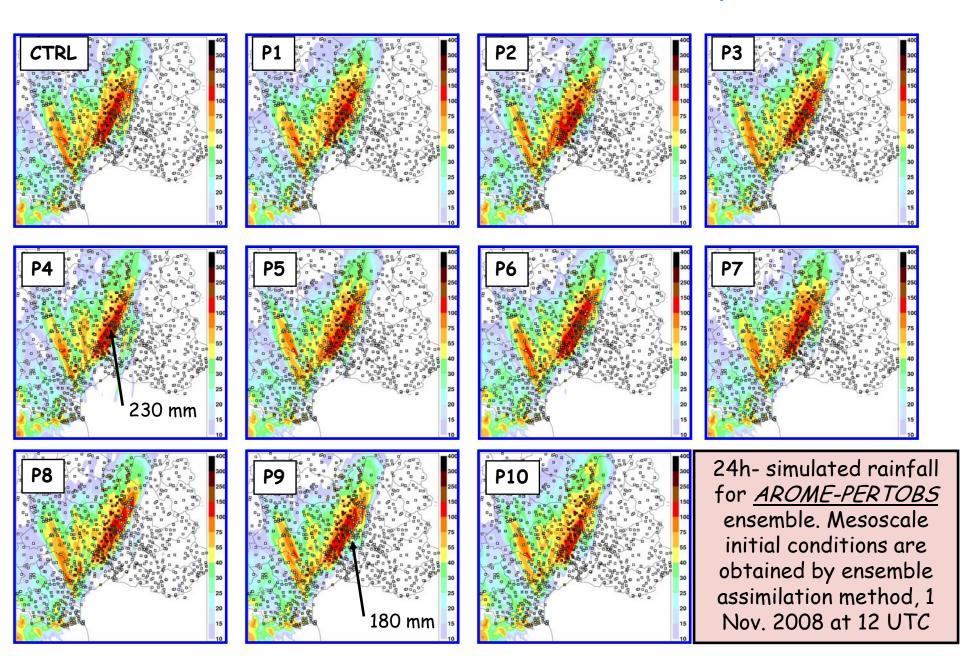


Radar composite , 1 Nov. 2008 at 22 UTC

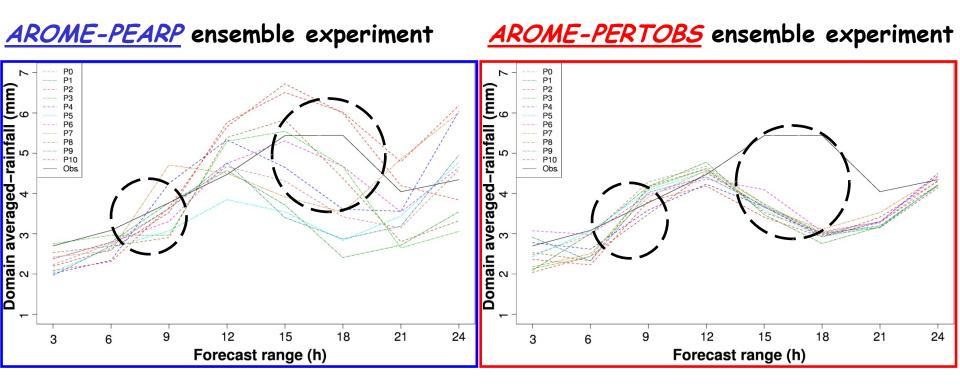
### AROME-PEARP ensemble experiment



## **AROME-PERTOBS** ensemble experiment



### Ensemble experiment evaluation

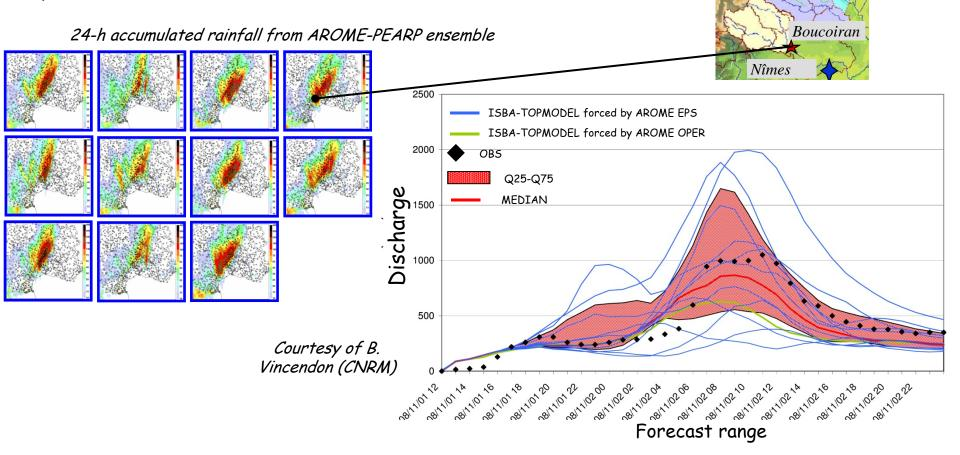


The maximum rainfall peak is better captured in <u>AROME-PEARP</u> ensemble over the second half of forecast period

During the 12-h, the uncertainty is fairly reduced and better distributed around observations in <u>AROME-PERTOBS</u> ensemble but it fails to reproduce the precipitation peak

### Ensemble simulations of QDF

Ensemble simulations of Quantitative Discharge Forecast (QDF) performed coupling ISBA-TOPMODEL with AROME-PEARP ensemble experiment.



This ensemble approach points out a possible flood of the Gardon river at Boucoiran, in contrast to the simulation using the deterministic AROME forecast

### Link with the HyMeX program

HyMeX (HYdrological cycle in the Mediterranean Experiment) is organised around two main objectives (http://www.hymex.org/):

to improve our understanding of the water cycle, with emphases on the predictability and evolution of intense events

 $\rightarrow$  by monitoring and modelling:

the Mediterranean *coupled system* (atmosphere-land-ocean), its *variability* (from the event scale, to the seasonal and interannual scales) and characteristics over *one* decade in the context of global change

to evaluate the societal and economical vulnerability to extreme events and the adaptation capacity.

#### In order to make progress in:

→ The observational and modelling systems, especially of coupled systems. This requires new processes modelling, parameterization development, data assimilation of new observation types for the different Earth compartments, reduction of uncertainty in climate modelling.

- → The prediction capabilities of high-impact weather events,
- ightarrow The accurate simulation of the long-term water cycle,
- $\rightarrow$  The definition of adaptation measures, especially in the context of global change.

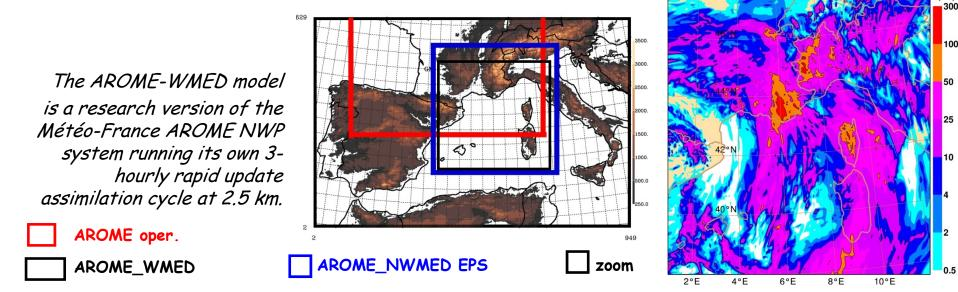
<u>Major disciplines</u>: Meteorology, Oceanography, Hydrology, Climatology, Societal sciences

## Modelling strategy

### The HyMeX modelling strategy includes :

• The improvement of convective-scale (deterministic and ensemble) forecast systems to improve the prediction capabilities of Mediterranean high-impact weather events. HyMeX field campaigns should provide an unique high-resolution database to validate these new NWP systems: microphysical properties (polarimetric radars, aircraft measurements), marine boundary layer characteristics and air-sea fluxes measurements (buoys, research vessels), novel high-resolution moisture measurements (GPS delays on board ships, radar refractivity, water vapor from lidar, etc).

Some versions (deterministic and ensemble approaches) of these systems will be run in real-time or in a "test-bed" framework during the SOPs to serve as guide for the dedicated instrumentation. Other on-going studies based on NWP and modelling systems are carried out to prepare the deployment of observation platforms (aircraft, vessels, sounding, lidars, etc)
2°E 4°E 6°E 8°E 10°E 12°E 14°E.



Task Team Modeling TTM1a: High-resolution ensemble hydrometeorological modelling for quantification of uncertainties

### Outlines

- Motivations and scientific issues
- Impacts of model parameterizations
  - Sensitivity to physical processes and dynamics
  - Case studies with AROME and Meso-NH models
- Impacts of meso-scale initial conditions
  - Assimilation of radar data (Doppler velocities and reflectivities)
  - Case studies with AROME model
- EPS approach for hydrometeorological forecasts
  - Probabilistic evaluation
  - Case studies with AROME and ISBA-TOPMODEL
  - Link with the HyMeX program
- Synthesis and future plans

### Synthesis

Benefit of using non-hydrostatic mesoscale numerical models for intense events:

- AROME was able to reproduce the strong winds associated to Xynthia (strong positive impact of the non-hydrostatism).

– For heavy precipitation, high-resolution and sometimes explicit parameterization of microphysical processes are crucial for better forecasts.

- Moreover, other parameterizations (diffusion) can have also strong impact.

Benefit of convective-scale assimilation of non-conventional data (radar data for instance):

- Assimilation of **Doppler velocities** and **reflectivities** strongly improves mesoscale initial conditions for heavy precipitation events.

- the **general benefit** of the analysis appears during the first 12-h forecast ranges, then lateral conditions mostly take over the model solution.

- However, convective-scale ensemble forecasts are needed to assess predictability

• An ensemble simulation approach is used to assess the impact of uncertainty on convective-scale ICs and uncertainty on LBCs:

– Convective-scale ensemble experiments have been performed, either coupling AROME with global PEARP ensemble, or doing convective-scale assimilation cycles of perturbed observations in AROME 3D-Var.

- the uncertainty on convective-scale ICs is shown to have an impact at short-range (<12 h)

### **Future** plans

- A few works currently in progress or planned on :
  - dynamics : conservation in the semi-lagrangian scheme (Malardel et al.).
  - physics : improvement of boundary layer clouds in cloud statistical schemes.
- A few works currently in progress or planned on :
  - the use of observations at a higher spatial resolution (IR radiances,...).
     A surface assimilation coherent with the model's surface scheme and resolution

  - An AROME domain twice larger operational version is currently investigated
- Perturbations on LBCs will be improved, coupling AROME with more global ensemble. members
  - selection of a few relevant forecasts from global EPS.
- The development of convective-scale stochastic physics is planned for AROME - A random generator of model tendency perturbations is being developed, using (at this stage) couples of AROME forecasts for its statistical calibration - Evaluate error model against uncertainty on Ics and LBCs
- Other perturbation generation techniques will be developped and assessed in AROME - EnKF, ETKF,...

## Bibliography

- Berre L., Stefanescu S.E., Belo Pereira M. 2006: The representation of the analysis in three error simulation techniques. Tellus, 58A: 196-209.

-Caniaux G., Redelsperger J.-L., Lafore J.-Ph., 1994: A numerical study of the stratiform region of a fast-moving squall line. Part I: General description and water and heat budgets. J. Atmos. Sci., **51**: 2046-2074.

– Caumont O., Ducrocq V., Wattrelot E., Jaubert G., Pradier-Vabre S., 2010: 1D+3Dvar assimilation of radar reflectivity data: A proof of concept. Tellus, 62A: 173-187.

- Cuxart J., Bougeault P., Redelsperger J.-L., 2000: A turbulence scheme allowing for mesoscale and large-eddy simulations. *Q. J. R. Meteorol. Soc.*, **126**: 1-30.

-Ducrocq V., Nuissier O., Ricard D., Lebeaupin C., Thouvenin T., 2008 : A numerical study of three catastrophic precipitating events over southern France. II: Mesoscale triggering and stationarity factors. *Q. J. R. Meteorol. Soc.*, **134**: 131-145.

- Gilet J.-B., Plu M., Rivière G., 2009 : Nonlinear baroclinic dynamics of surface cyclones crossing a zonal jet. J. Atmos. Sci., 66: 3021-3041.

- Hohenegger C. and Schär C., 2007 : Predictability and error growth dynamics in cloud-resolving models. J. Atmos. Sci., 64: 4467-4478.

- Lorenz E.N., 1963: Deterministic nonperiodic flow. J. Atmos. Sci., 20: 130-141.

– Montmerle T. and Faccani C., 2009: Mesoscale assimilation of radial velocities from Doppler radars in a preoperational framework. Mon. Wea. Rev., 137: 1939-1953.

- Nuissier O., Ducrocq V., Ricard D., Lebeaupin C., Anquetin S., 2008. A numerical study of three catastrophic precipitating events over southern France. I: Numerical framework and synoptic ingredients. *Q. J. R. Meteorol. Soc.*, **134**: 111-130.

– Pinty J.-P. and Jabouille P., 1998: A mixed-phased cloud parameterization for use in a mesoscale non-hydrostatic model: Simulations of a squall line and orographic precipitation. Pp 217-220 in Preprints, Conference on cloud physics, Everett, WA. Amer. Meteorol. Soc: Boston.

– Rivière, G., Arbogast P., Maynard K., Joly A., 2010 : The essential ingredients leading to the explosive growth stage of the European wind storm « Lothar » of Christmas 1999. *Q. J. R. Meteorol. Soc.*, **136**: 638-652.

– Seity Y., Brousseau P., Malardel S., Hello G., Bénard P., Bouttier F., Lac C., Masson V., 2010: The AROME-France convective-scale operational model. Submitted to Mon. Wea. Rev. (accepted).

- Skamarock W.C., 2004: Evaluating mesoscale NWP models using kinetic energy spectra. Mon. Wea. Rev., 132: 3019-3032.

– Vié B., Nuissier O., Ducrocq V., 2010: Cloud-resolving ensemble simulations of mediterranean heavy precipitating events: Uncertainty on initial conditions and lateral boundary conditions. Submitted to Mon. Wea. Rev.

- Zhang F., Snyder C., Rotunno R., 2003: Effects of moist convection on mesoscale predictability. J. Atmos. Sci., 60: 1173-1185.

– Wernli H., Dirren S., Liniger M.A., Zillig M., 2002: Dynamical aspects of the life cycle of the winter storm Lothar (24–26 December 1999). *Q. J. R. Meteorol. Soc.*, **128**: 405–429.

### THANKS TO MY OTHER COLLEAGUES FROM METEO-FRANCE !

 $\bigcirc$ 

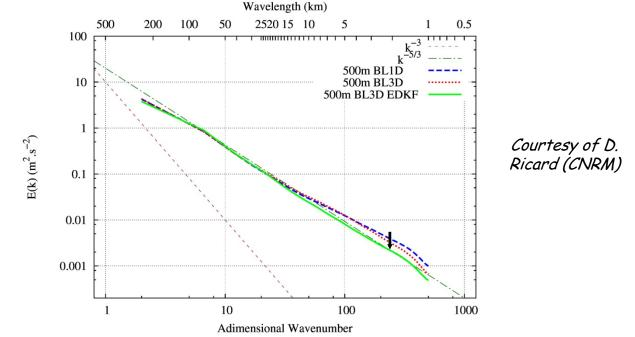
### THANK YOU FOR YOUR ATTENTION



### Impact of physical parameterizations

Example of comparison Meso-NH spectra (500 m) for convective cells over plain in the boundary layer (BL), averaged over a 4-h period.

- 500 m res. simulations + mixing length BL1D (Bougeault and Lacarrère 1989)
- 500 m res. simulations + mixing length BL3D
- 500 m res. Simulations + mixing length BL3D + Eddy-Diffusivity / Kain-Fritsch (EDKF)

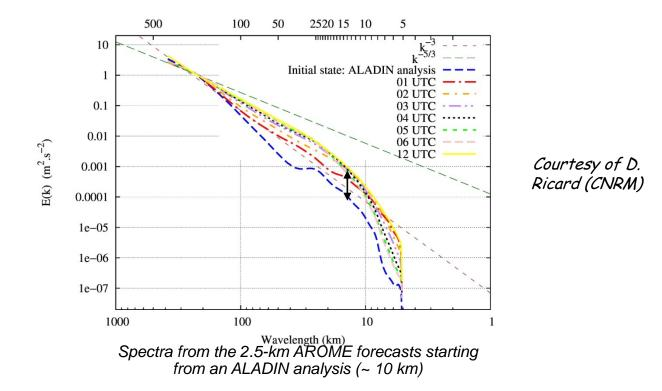


• Kinetic energy in spectra is stronger at smaller scales due to increase of horizontal resolution (2.5 km  $\rightarrow$  500m)

Mixing within the BL, resulting from activation of parameterizations (turbulence 1D, 3D, and shallow convection), help to dissipate somewhat energy.

## A tool to evaluate the spinup period

• Kinetic energy spectra are performed from AROME forecasts, with initial conditions provided by an ALADIN analysis (no assimilation is done with AROME)



The AROME initial conditions possess little energy in mesoscale (smoother ALADIN analysis).

• The development of the mesoscale portion of the spectrum takes about 3-4 h  $\Rightarrow$  development of finescale structures in the forecasts.