

The next-generation supercomputer and NWP system of the JMA

Masami NARITA m_narita@naps.kishou.go.jp Numerical Prediction Division (NPD), Japan Meteorological Agency (JMA)

Japan Meteorological Agency Purpose of supercomputer & NWP at JMA (esp. mesoscale forecast)

- Great disasters caused by localized torrential downpours or violent storms
 - Ten typhoons struck Japan until now in 2004
- Issue warnings with a sufficient margin of time to mitigate natural disasters
- High performance computer for predictions of severe phenomena in a wide area by high resolution mesoscale model

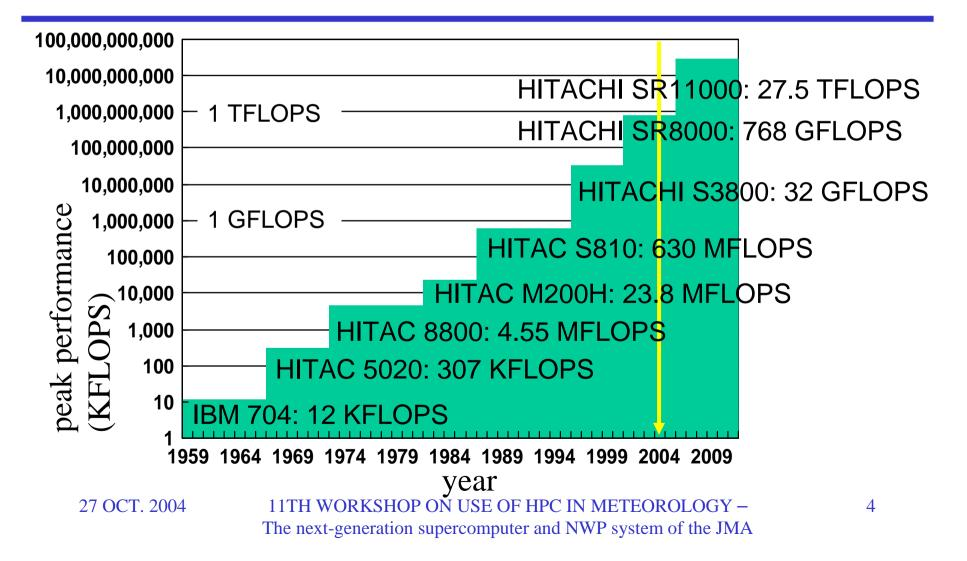


Contents

- JMA computers
 - History
 - Procurement in 2004
 - Next-generation supercomputer
- JMA NWP system
 - Operational suites
 - Parallelization

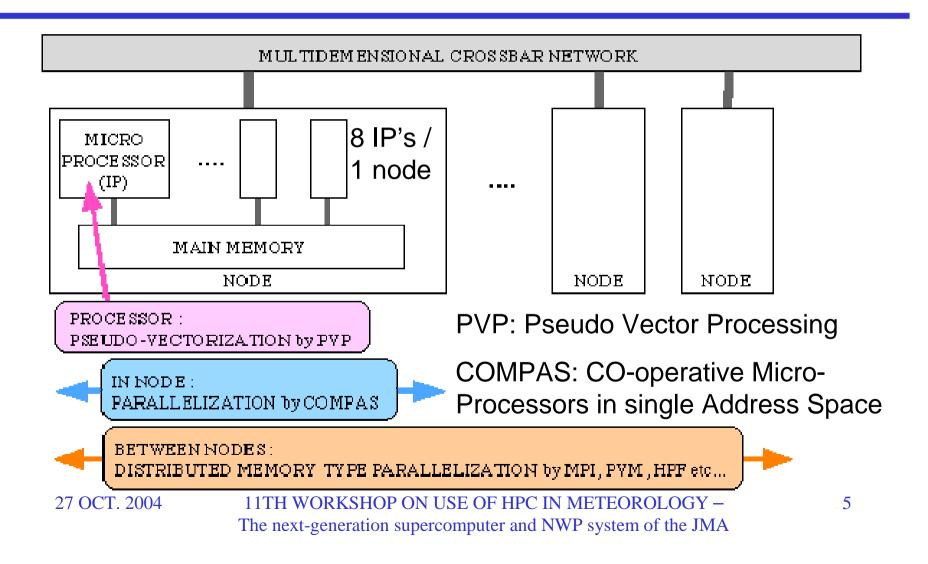


JMA computers: History





SR8000 model E1





- Installation: March 2005 March 2006
- Contract runs: April 2006 March 2011
- Benchmark tests
 - Candidates allowed to optimize codes suitable for their supercomputers by themselves
 - Global forecast: TL959L40
 - Mesoscale forecast: 5-km non-hydrostatic model
 - Number of grid points = $721 \times 577 \times 50$



- Benchmark tests (cont'd)
 - Mesoscale analysis: 4D-Var assimilation based on 10-km hydrostatic model
 - Number of grid points = 361 x 289 x 40
 - Number of iteration = 20
 - Very short-range forecast of precipitation based on kinematics



- Benchmark tests (cont'd)
 - Performance of
 - Compilation speed
 - Disk I/O
 - Task generation
 - File transfer through network
- Offer from HITACHI judged to be best
 HITACHI SR11000 model J1

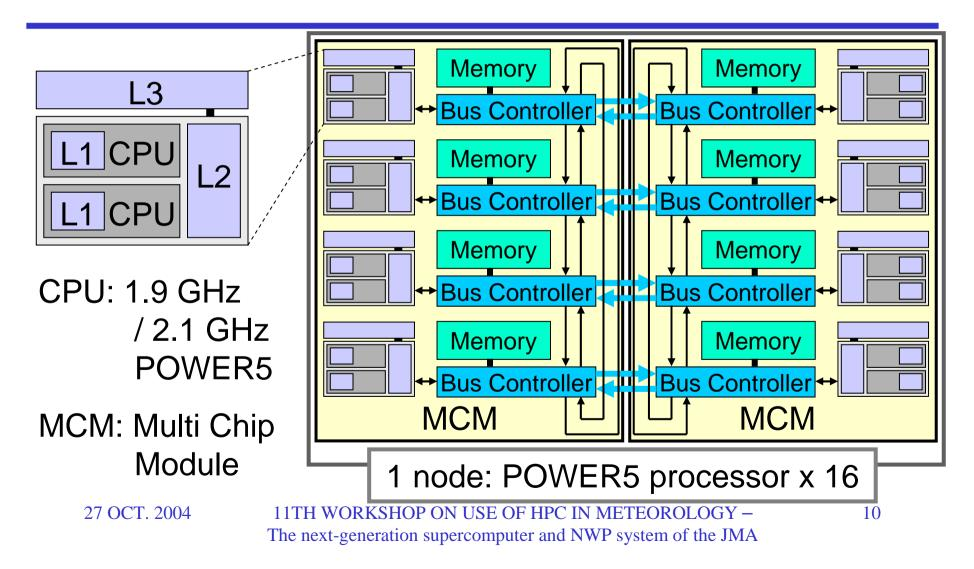


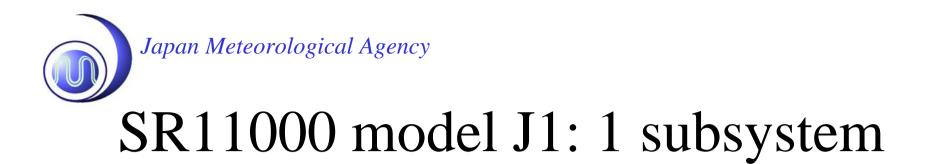
- Consists of three subsystems
 - Subsystem 1: from March 2005
 - 16 processors (1.9 GHz POWER5) x 50 nodes
 - Peak performance: 6.08 TFLOPS
 - Main memory: 3.1 TB
 - Subsystem 2, 3: from March 2006
 - 16 processors (2.1 GHz POWER5) x (80 + 80) nodes
 - Peak performance: 10.75 + 10.75 TFLOPS
 - Main memory: 5.0 + 5.0 TB

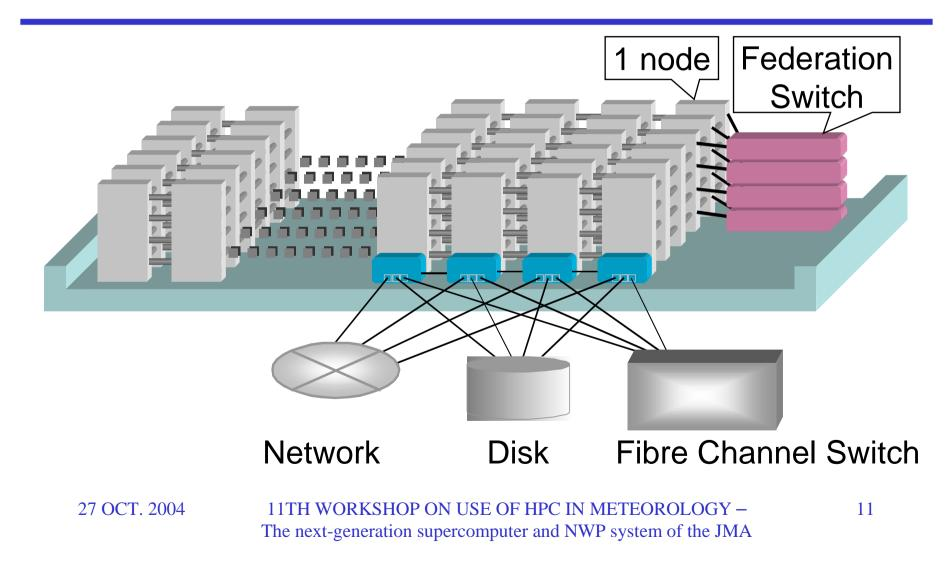
9



SR11000 model J1: 1 node









Operational suites: Analysis

Name	Analysis scheme	Analysis time
Global Analysis	3D-Var	00, 06, 12, 18 UTC
Regional Analysis	4D-Var	00, 06, 12, 18 UTC
Mesoscale Analysis	4D-Var	00, 06, 12, 18 UTC
Typhoon Analysis	3D-Var	06, 18 UTC



Japan Meteorological Agency

Operational suites: Forecast

Name	Model	Forecast span	Operation interval
Global Forecast	GSM: T213L40	4 days (00 UTC) 9 days (12 UTC)	12 hours
Typhoon Forecast	TYM: 24 km L40	84 hours	6 hours
Regional Forecast	RSM: 20 km L40	51 hours	12 hours
Mesoscale Forecast	Non-hydrostatic MSM: 10 km L40	18 hours	6 hours
Very Short-Range Precipitation Forecast	Kinematics: 2.5 km	6 hours	30 minutes



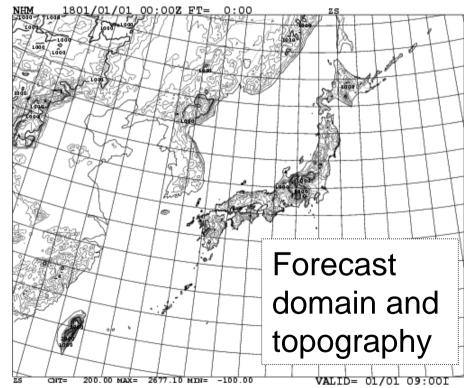
Operational suites: Forecast (cont'd)

Name	Model	Forecast span	Operation interval
El Nino Forecast	Atmosphere: T42L21 Ocean: 144 x 106 L20	1.5 years	1 / 2 month
Seasonal Ensemble	GSM: T63L40M31	4 or 7 months	1 month
One-Month Ensemble	GSM: T106L40M25	1 month	7 days
Medium-Range Ensemble	GSM: T106L40M25	9 days	daily



Non-hydrostatic MSM

- Operational since September 2004
- Grid spacing: 10 km
- Horizontal grid points: 361 x 289
- Vertical layers: 40



27 OCT. 2004

11TH WORKSHOP ON USE OF HPC IN METEOROLOGY – The next-generation supercomputer and NWP system of the JMA



- Basic equations:
 - Fully compressible, non-hydrostatic equations
 - Primitive equations until August 2004 (Hydrostatic MSM)
- Advection term:
 - Flux form, fourth order
- Time integration:
 - Split-explicit scheme (HE-VI)



- Cloud physics:
 - Bulk cloud microphysics, 3-ice scheme
- Cumulus parameterization schemes:
 - Kain-Fritsch (by courtesy of Dr. Kain)
 - (Option: Arakawa-Schubert)
 - (Option: Moist convective adjustment)

17



- 4D-Var data assimilation system based on 10-km hydrostatic model (Operational mesoscale forecast model until August 2004)
 - No fields for cloud microphysics
 - Guessed values for cloud microphysics = outputs of the preceding forecast, consistency made by consideration of the relative humidity
 - 4D-Var based on non-hydrostatic model is under development



Non-hydrostatic MSM: Future

- Higher resolution
 - Grid spacing = 5 km, vertical layers = 50 (in FY 2005)
 - Grid spacing = 2 km, vertical layers = 60
- Improve initial condition
 - 4D-Var data assimilation system based on nonhydrostatic MSM (in FY 2007)



GSM: Future

- Incorporate semi-Lagrangian advection scheme
 - TL319 (~ 60 km) L40 (in FY 2004)
- Higher resolution
 - TL959 (~ 20 km) L60 (in FY 2006)
 - RSM and TYM will be integrated into GSM




GSM: Future (cont'd)

- Improve initial condition
 - 4D-Var data assimilation system
 - outer: TL319 / inner T63 (~ 200 km) (in FY 2004)
 - outer: TL319 / inner T106 (~ 120 km) (in FY 2005)
 - outer: TL959 (~ 20 km) / inner TL319 (in FY 2006)
 - 4D-Var + Ensemble Kalman Filtering data assimilation system (in FY 2007)

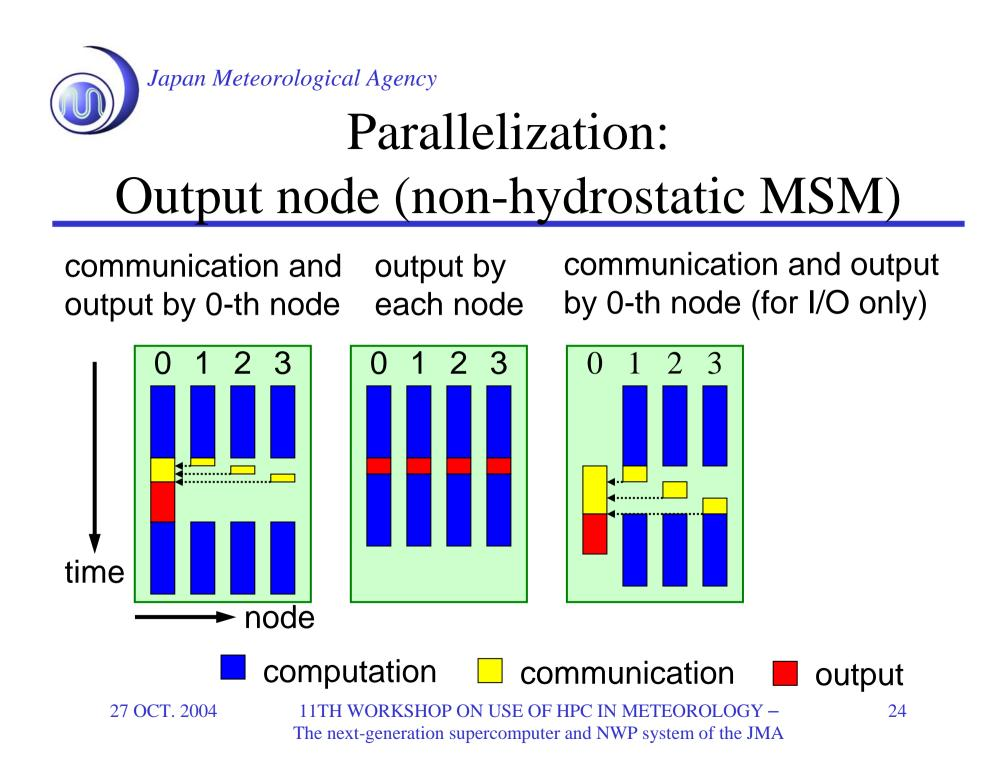


GSM: Future (cont'd)

- Medium-range ensemble (9-day forecast)
 - Incorporate semi-Lagrangian advection scheme
 - TL159 (~ 120 km) L40 M25 (in FY 2004)
 - More members
 - TL159 (~ 120 km) L40 M51 (in FY 2005)
 - Higher resolution
 - TL319 (~ 60 km) L60 M51 (in FY 2006)



- MPI library for distributed memory parallel processing
 - Communication between each processor node
- Automatically micro-tasking parallelization of shared memory (parallel do-loop's)
 - Parallel processing by a single node
 - COMPAS: CO-operative Micro-Processors in single Address Space (SR8000 / SR11000)



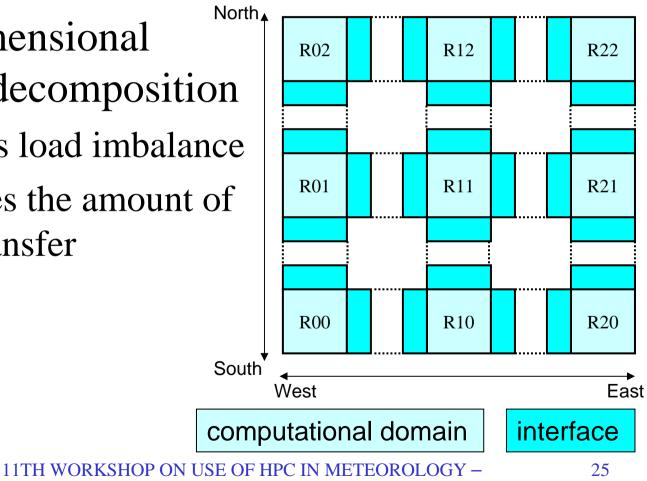


Japan Meteorological Agency

Parallelization: Domain (non-hydrostatic MSM)

The next-generation supercomputer and NWP system of the JMA

- Two-dimensional domain decomposition
 - Lessens load imbalance
 - Reduces the amount of data transfer

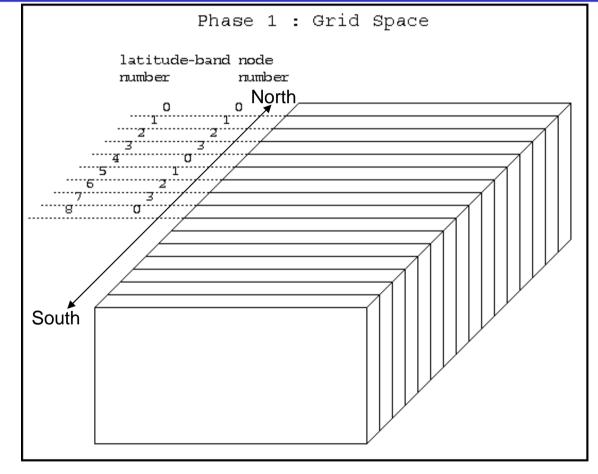


27 OCT. 2004



Parallelization: Grid space (GSM)

Latitude
bands
assigned
cyclically to
each node
(Oikawa 2000)

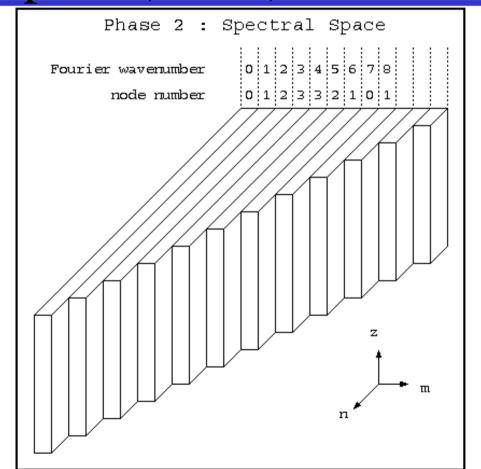


11TH WORKSHOP ON USE OF HPC IN METEOROLOGY – The next-generation supercomputer and NWP system of the JMA



Parallelization: Spectral space (GSM)

 A triangular array of spectral coefficients assigned swingingly to each node (Oikawa 2000)



11TH WORKSHOP ON USE OF HPC IN METEOROLOGY – The next-generation supercomputer and NWP system of the JMA



Thank you



Harerun: JMA's mascot

27 OCT. 2004

11TH WORKSHOP ON USE OF HPC IN METEOROLOGY – The next-generation supercomputer and NWP system of the JMA